## Spring Vale

Knaresborough







## Spring Vale

Knaresborough

A taste of local life

bovishomes.co.uk







## Welcome to Spring Vale

This exciting new development is on the outskirts of the historic market and spa town of Knaresborough in beautiful North Yorkshire and just half an hour's drive from both the city of York and the Yorkshire Dales National Park.

It's less than one mile from Spring Vale to the town centre in its stunning cliff-top location overlooking the pretty River Nidd and the majestic Victorian railway viaduct.

In Knaresborough's medieval streets and cobbled alleyways, you'll find an array of local shops and services alongside pubs and restaurants and a bustling weekly market. The out-of-town St James' Retail Park offers leading chain stores and the town also has a theatre, swimming pool and several sports clubs.

Knaresborough medieval castle and museum, historic Mother Shipton's Cave, pretty riverside paths and nearby Nidd Gorge are popular attractions.

The A59 links the town to Harrogate, 5 miles away and York, 18 miles, with junction 47 of the A1 Motorway about 4 miles.

Trains run from the town's railway station to Harrogate, Leeds and York and buses provide local services. For air travel, Leeds Bradford Airport is only 17 miles away.

Our range of x,x and x bedroom homes embrace contemporary design, while retaining classic architecture and traditional build quality. They include popular features such as open-plan living areas, stylish fitted kitchens, bi-fold doors and spacious master bedrooms with en suites.

So, if you're looking for a quality new home in an idyllic North Yorkshire town your search ends here!

## The perfect position

#### Education for everyone

There are a number of primary schools in Knaresborough for children aged from 4 to 11 years, the nearest being Aspin Park Primary. A new primary school is also planned as part of the Spring Vale development.

Knaresborough's comprehensive King James's School caters for students aged 11 to 18 and Harrogate College offers further education for all ages. For undergraduates, the cities of York and Leeds both have universities.







King James' School 0.6 miles | 13 mins walk





St James' Retail Park 1 mile | 4 mins drive





Mother Shipton's Cave 1.2 miles | 26 mins walk







Nidd Gorge and Viaduct 2.4 miles | 8 mins drive





Yorkshire Dales National Park 15 miles | 25 mins drive







Knaresborough Castle and **Courthouse Museum** 





#### Knaresborough **Swimming Pool**

0.5 miles | 12 mins walk





Distances and timings are approximate and for reference only. Calculated using maps.google.co.uk







# A community to be proud of

We know that the area surrounding your new home is just as important as the features within your new property. As well as bringing a range of new homes to the area, we also make a commitment, these commitments are chosen based on the needs of our new community and we work with the local council to deliver them. We are proud to have invested over £2.1 million in local schemes to support the community surrounding your new home in Knaresborough.

Bovis Homes has invested more than £2.1 million towards community schemes ??

#### These schemes include:

#### Education





#### Local transport





#### Framework travel





### Offsite highway works





# Personalise your new home with upgrades and extras from our **Select** range, where the choice is yours

Customise your kitchen with stylish worktops and the latest modern appliances and personalise your bathrooms with stunning ceramics.

Using the **Select** range there are various options allowing you to create your perfect property which is truly unique to you.

You can personalise every space in your home from kitchen cupboards and electrics to built in wardrobes and if you have a preference for flooring, you can select from our diverse range that includes luxurious carpets, stylish Karndean, ceramics and vinyl.

Pick up a **Select** brochure sales consultant today to find an extensive list of items available, including:

- Quartz or Granite worktops
- A selection of kitchen packages including integrated appliances
- Flooring
- Built-in wardrobes
- Upgraded tiling and many more!

The choice is yours - with Select.



### Purchase assistance schemes

Wherever you are in the home-buying market - a first-time buyer, looking to step up the property ladder or a downsizer - we have a variety of great purchase assistance schemes!

#### **Smooth Move**

Are you an existing home owner? Our Smooth Move service is designed to help you sell your old property quickly so that you can make the move into a brand new Bovis Home. We'll deal with the estate agents on your behalf, and even pay the estate agents' fees when your house is sold!

### Home Exchange

Are you an existing home owner? Our Home Exchange scheme is the simple way to make sure you don't lose out on your brand new Bovis Home – and saves you time and money along the way. We'll buy your property at market value, therefore there are no last minute 'drop-outs', you avoid estate agents fees, and there are no price renegotiations late in the day!

### **Deposit Unlock**



With Deposit Unlock, whether you are a first time or next time buyer, you could purchase a new Bovis Home with just a 5% deposit up to the value of £750,000!

## A home designed with you in mind

We are constantly reviewing our houses and ensuring they are everything that our customers want in a home. We are proud to have developed and launched a new range of homes.

These homes have been created to embrace modern design and styling, whilst retaining classic architectural traditions. An integral part of the design process for our new range of homes was to ensure they have a real wow factor and eye-catching kerb appeal. From designing external elevations to create attractive street scenes through to maximising the flow and size of the rooms, the homes include a variety of features to capture the attention.

The size, positioning and number of windows in our new housing collection have created bright and airy homes, this mixed in with the higher ceilings gives your property a spacious feel.

The flow and layout of the new homes has been a key consideration to accommodate today's lifestyles, with a focus on future living. With the kitchen at the heart of the home, impressive family spaces have been included within them to create sociable living areas, while attention on master bedrooms and en suites has given the homes added desirability.

Many of the properties include popular bi-fold doors helping to bring the outside in and enhance the gardens as an extended living area.





## Firm foundations means peace of mind for you

When buying a new home, you want to be sure you can trust your builder. Choosing a Bovis Home gives you the peace of mind that comes from choosing a company that has been building some of the **best homes in the UK for more than a hundred years.** 

We pride ourselves on being one of the country's leading housebuilders and have established an enviable reputation for the quality of our build and design, specification and customer service.

Each Bovis Home is carefully planned both to meet your needs and to integrate into the existing location.

We will often use local materials and reflect regional features. Trees are retained wherever possible and new landscaping added, along with footpaths and cycleways in many cases to help create a wonderful place to live.

### Spring Vale

Grayling Grove, Knaresborough HG5 0ZH 01423 205928

#### From A1(M)

- At Junction 47 exit towards Knaresborough / Harrogate Airport / A59 / York
- Continue on to A59
- At the roundabout take the first exit on to the A59
- At the second roundabout take the second exit and stay on the A59
- Follow the A59 to a third roundabout and take the 3rd exit on to York Road
- Continue to next roundabout and take the exit on to the Spring Vale development



When you have finished with this leaflet please recycle it.

Cover photograph of Knaresborough. Not view from the development. The streetscene has been produced for illustrative purposes only, please check the details of the homes you are interested in with the sales consultant.

Bovis Homes Limited, West Yorkshire region Thunderhead Ridge, Glasshoughton, West Yorkshire WFI0 4UA. Telephone: 0800 975 5940



## Spring Vale







## The Holly



## The Holly

2 bedroom home

Ground floor	metres	feet / inches
Kitchen / dining room	4.74 x 3.25	15' 6" x 10' 7"
Sitting room	3.72 x 3.67	12' 2" x 12' 0"

#### First floor

Bedroom 1	3.59 x 3.20	11' 10" x 10' 6"
Bedroom 2	4.74 x 3.39	15' 7" x 11' 2"

#### The Holly | X204 02 Knaresborough |

This floorplan has been produced for illustrative purposes only. Room sizes shown are between arrow points as indicated on plan. The dimensions have tolerances of + or -50mm and should not be used other than for general guidance. If specific dimensions are required, enquiries should be made to the sales consultant.

ovn	oven	ffzs	fridge freezer space
h	hob	cup'd	cupboard
ds	dishwasher space	< ≻	measuring points
ws	washing machine space		

Please refer to the sales consultant for specific plot details as the illustrations shown are computer generated impressions of how the property may look so are indicative only. External details or finishes may vary on individual plots and homes may be built in either detached or attached styles depending on the development layout. Exact specifications, window styles and whether a property is left or right handed may differ from plot to plot.

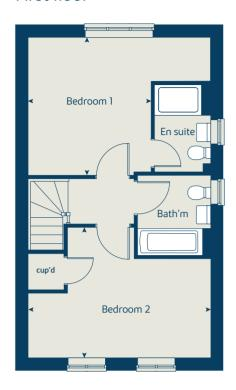
The floorplans shown are not to scale. Measurements are based on the original drawings. Slight variations may occur during construction.

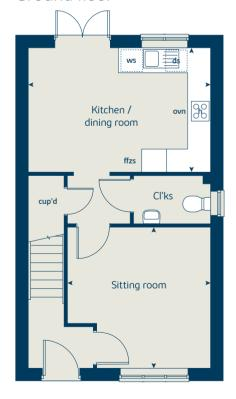
Produced by the Vistry Group Design Studio.

When you have finished with this leaflet please recycle it.

DS03454 / 02.23

#### First floor









## The Hazel



## The Hazel 3 bedroom home

Ground floor	metres	feet / inches
Kitchen / dining room	5.19 x 2.99	17' 0" x 9' 9"
Sitting room	4.17 x 3.66	13' 8" x 12' 0"

#### First floor

Bedroom 1	3.54 x 3.29	11' 7" x 9' 8"
Bedroom 2	2.95 x 2.72	9' 8" x 8' 11"
Bedroom 3	3.48 x 2.15	11' 5" x 7' 1"

#### The Hazel | X305 03 Knaresborough |

This floorplan has been produced for illustrative purposes only. Room sizes shown are between arrow points as indicated on plan. The dimensions have tolerances of + or -50mm and should not be used other than for general guidance. If specific dimensions are required, enquiries should be made to the sales consultant.

\* Windows apply to plot 542 only.
Please see sales consultant for further details.

fridge freezer space	ffzs	oven	ovn
cupboard	cup'd	hob	h
measuring points	<b>∢</b> ≻	dishwasher space	ds
		washing machine space	WS

Please refer to the sales consultant for specific plot details as the illustrations shown are computer generated impressions of how the property may look so are indicative only. External details or finishes may vary on individual plots and homes may be built in either detached or attached styles depending on the development layout. Exact specifications, window styles and whether a property is left or right handed may differ from plot to plot.

The floorplans shown are not to scale. Measurements are based on the original drawings. Slight variations may occur during construction.

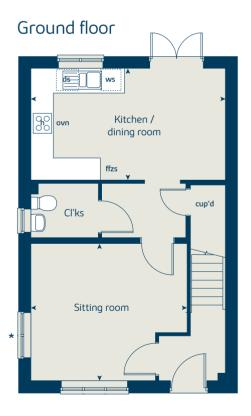
Produced by the Vistry Group Design Studio.

When you have finished with this leaflet please recycle it.

DS03454 / 02.23

#### First floor









## The Rowan



# The Rowan 3 bedroom home

Ground floor	metres	feet / inches
Kitchen	2.85 x 2.46	9' 4" x 8' 1"
Sitting / dining room	5.49 x 5.19	18' 0" x 17' 0"

#### First floor

Bedroom 1	3.68 x 3.57	12' 1" x 11' 8"
Bedroom 2	2.97 x 2.44	9' 8" x 8' 0"
Bedroom 3	3.54 x 2.13	11' 7" x 6' 11"

#### The Rowan | X306 01 Knaresborough |

This floorplan has been produced for illustrative purposes only. Room sizes shown are between arrow points as indicated on plan. The dimensions have tolerances of + or -50mm and should not be used other than for general guidance. If specific dimensions are required, enquiries should be made to the sales consultant.

ovn	oven	ffzs	fridge freezer space
h	hob	cup'd	cupboard
ds	dishwasher space	< ≻	measuring points
ws	washing machine space		

Please refer to the sales consultant for specific plot details as the illustrations shown are computer generated impressions of how the property may look so are indicative only. External details or finishes may vary on individual plots and homes may be built in either detached or attached styles depending on the development layout. Exact specifications, window styles and whether a property is left or right handed may differ from plot to plot.

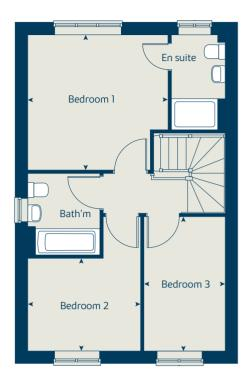
The floorplans shown are not to scale. Measurements are based on the original drawings. Slight variations may occur during construction.

Produced by the Vistry Group Design Studio.

When you have finished with this leaflet please recycle it.

DS03454 / 02.23

#### First floor









## The Pear



### The Pear

4 bedroom home

Ground floor	metres	feet / inches
Kitchen / dining room	5.41 x 3.60	17' 9" x 11' 10"
Sitting room	4.51 x 4.39	14' 9" x 14' 4"

#### First floor

Bedroom 1	3.68 x 3.14	12' 1" x 10' 3"
Bedroom 2	3.76 x 3.01	12' 4" x 9' 10"
Bedroom 3	4.34 x 2.18	14' 2" x 7' 1"
Bedroom 4	3.92 x 2.31	12' 9" x 7' 6"

#### The Pear | S426 01 Knaresborough |

This floorplan has been produced for illustrative purposes only. Room sizes shown are between arrow points as indicated on plan. The dimensions have tolerances of + or -50mm and should not be used other than for general guidance. If specific dimensions are required, enquiries should be made to the sales consultant.

fridge freezer space	f/fzs	oven	ovn
cupboard	cup'd	hob	h
measuring points	< ≻	dishwasher space	ds
		washing machine space	WS

Please refer to the sales consultant for specific plot details as the illustrations shown are computer generated impressions of how the property may look so are indicative only. External details or finishes may vary on individual plots and homes may be built in either detached or attached styles depending on the development layout. Exact specifications, window styles and whether a property is left or right handed may differ from plot to plot.

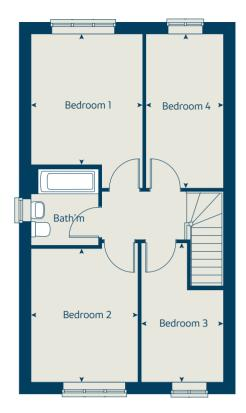
The floorplans shown are not to scale. Measurements are based on the original drawings. Slight variations may occur during construction.

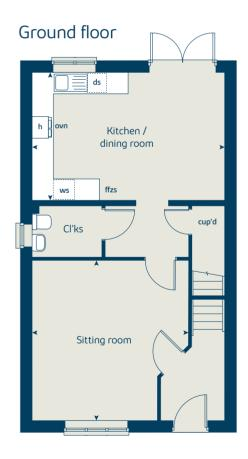
Produced by the Vistry Group Design Studio.

When you have finished with this leaflet please recycle it.

DS03454 / 02.23

#### First floor









## The Willow



## The Willow

4 bedroom home

Ground floor	metres	feet / inches
Kitchen / dining room	5.97 x 3.77	19' 7" x 12' 4"
Sitting room	4.42 x 3.22	14' 6" x 10' 7"

#### First floor

Bedroom 2	4.89 x 3.32	16' 0" x 10' 11"
Bedroom 3	3.36 x 3.33	11' 0" x 11' 0"
Bedroom 4	2.92 x 2.56	9' 7" x 8' 5"

#### Second floor

Bedroom 1	4.34 x 3.50	14' 2" x 11' 6'
Dearoom	4.54 X 5.50	14 Z X 11 O

#### The Willow | X411 01 Knaresborough |

This floorplan has been produced for illustrative purposes only. Room sizes shown are between arrow points as indicated on plan. The dimensions have tolerances of + or -50mm and should not be used other than for general guidance. If specific dimensions are required, enquiries should be made to the sales consultant.

\* Windows apply to selected plots only.
Please see sales consultant for further details.

ovn	oven	ffzr	fridge freezer
h	hob	w	wardrobe
ds	dishwasher space	cup'd	cupboard
WS	washing machine space	< ≻	measuring points

Please refer to the sales consultant for specific plot details as the illustrations shown are computer generated impressions of how the property may look so are indicative only. External details or finishes may vary on individual plots and homes may be built in either detached or attached styles depending on the development layout. Exact specifications, window styles and whether a property is left or right handed may differ from plot to plot.

The floorplans shown are not to scale. Measurements are based on the original drawings. Slight variations may occur during construction.

Produced by the Vistry Group Design Studio.

When you have finished with this leaflet please recycle it.

DS03454 / 02.23

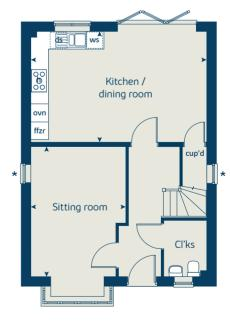


#### Second floor



#### First floor







## The Chestnut



## The Chestnut

4 bedroom home

Ground floor	metres	feet / inches
Kitchen	4.03 x 3.04	13' 2" x 9' 11"
Dining / family area	4.59 x 2.85	15' 0" x 9' 4"
Sitting room	4.98 x 3.40	16' 4" x 11' 1"
Study	3.40 x 1.81	11' 1" × 5' 11"

#### First floor

Bedroom 1	3.24 x 2.98	10' 7" x 9' 8"
Bedroom 2	3.48 x 3.36	11' 5" x 11' 0"
Bedroom 3	3.42 x 2.31	11' 2" x 7' 7"
Bedroom 4	3.20 x 2.35	10' 6" x 7' 9"

#### The Chestnut | X413 01 Knaresborough |

This floorplan has been produced for illustrative purposes only. Room sizes shown are between arrow points as indicated on plan. The dimensions have tolerances of + or -50mm and should not be used other than for general guidance. If specific dimensions are required, enquiries should be made to the sales consultant.

ovn	oven	ffzr	fridge freezer
h	hob	w	wardrobe
ds	dishwasher space	cup'd	cupboard
WS	washing machine space	< ≻	measuring points
ldr	larder		

Please refer to the sales consultant for specific plot details as the illustrations shown are computer generated impressions of how the property may look so are indicative only. External details or finishes may vary on individual plots and homes may be built in either detached or attached styles depending on the development layout. Exact specifications, window styles and whether a property is left or right handed may differ from plot to plot.

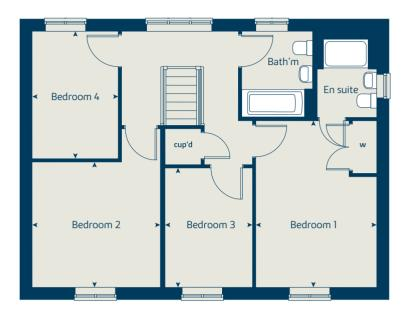
The floorplans shown are not to scale. Measurements are based on the original drawings. Slight variations may occur during construction.

Produced by the Vistry Group Design Studio.

When you have finished with this leaflet please recycle it.

DS03454 / 02.23

#### First floor









## The Aspen



## The Aspen

4 bedroom home

Ground floor	metres	feet / inches
Kitchen / dining area	7.77 x 3.37	25' 6" x 11' 0"
Sitting room	5.04 x 3.39	16' 6" x 11' 1"
Study	2.01 x 2.01	6' 7" x 6' 7"

#### First floor

Bedroom 1	4.52 x 3.81	14' 10" x 12' 6"
Bedroom 2	3.87 x 3.11	12' 8" x 10' 2"
Bedroom 3	4.07 x 2.45	13' 4" x 8' 0"
Bedroom 4	3.61 x 2.45	11' 10" x 8' 0"

#### The Aspen | X414 (IF) 01 Knaresborough |

This floorplan has been produced for illustrative purposes only. Room sizes shown are between arrow points as indicated on plan. The dimensions have tolerances of + or -50mm and should not be used other than for general guidance. If specific dimensions are required, enquiries should be made to the sales consultant.

ovn	oven	ldr	larder
h	hob	w	wardrobe
ds	dishwasher space	cup'd	cupboard
ws	washing machine space	< ≻	measuring points
ffzr	fridge freezer		

Please refer to the sales consultant for specific plot details as the illustrations shown are computer generated impressions of how the property may look so are indicative only. External details or finishes may vary on individual plots and homes may be built in either detached or attached styles depending on the development layout. Exact specifications, window styles and whether a property is left or right handed may differ from plot to plot.

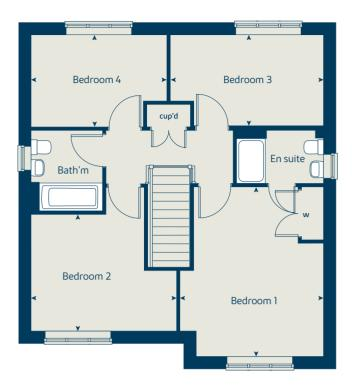
The floorplans shown are not to scale. Measurements are based on the original drawings. Slight variations may occur during construction.

Produced by the Vistry Group Design Studio.

When you have finished with this leaflet please recycle it.

DS03454 / 02.23

#### First floor









## The Alder



### The Alder

4 bedroom home

Ground floor	metres	feet / inches
Kitchen	3.52 x 3.24	11' 7" x 10' 6"
Dining / family area	5.26 x 3.24	17' 3" x 10' 6"
Sitting room	4.28 x 3.39	14' 0" x 11' 1"

#### First floor

Bedroom 1	3.88 x 3.38	12' 8" x 11' 1"
Bedroom 2	4.44 x 3.03	14' 7" x 9' 11"
Bedroom 3	3.79 x 3.03	12' 5" x 9' 11"
Bedroom 4	3.35 x 3.13	10' 11" x 10' 3"

#### The Alder | X415 01 Knaresborough |

This floorplan has been produced for illustrative purposes only. Room sizes shown are between arrow points as indicated on plan. The dimensions have tolerances of + or -50mm and should not be used other than for general guidance. If specific dimensions are required, enquiries should be made to the sales consultant.

er	larde	ldr	oven	ovn
e	wardrob	w	hob	h
ď	cupboar	cup'd	dishwasher space	ds
ts	measuring poin	< ≻	washing machine space	ws
			fridge freezer	ffzr

Please refer to the sales consultant for specific plot details as the illustrations shown are computer generated impressions of how the property may look so are indicative only. External details or finishes may vary on individual plots and homes may be built in either detached or attached styles depending on the development layout. Exact specifications, window styles and whether a property is left or right handed may differ from plot to plot.

The floorplans shown are not to scale. Measurements are based on the original drawings. Slight variations may occur during construction.

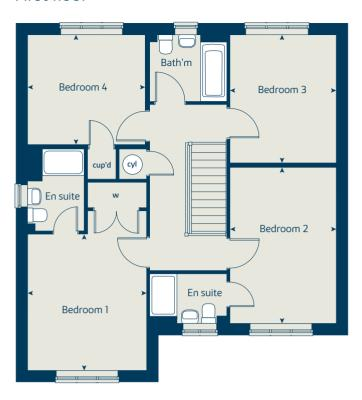
Produced by the Vistry Group Design Studio.

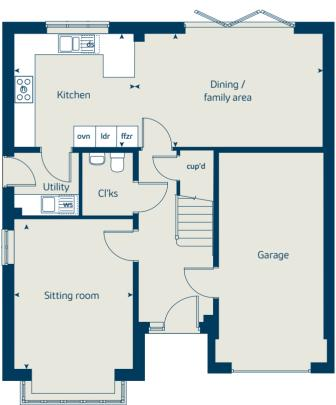
When you have finished with this leaflet please recycle it.

DS03454 / 02.23



#### First floor







## The Maple



## The Maple

4 bedroom home

Ground floor	metres	feet / inches
Kitchen	3.81 x 3.50	12' 6" x 11' 5"
Family / dining area	7.29 x 3.29	23' 9" x 10' 8"
Sitting room	4.50 x 3.50	14' 9" x 11' 5"
Study	2.50 x 2.29	8' 2" x 7' 6"

#### First floor

Bedroom 1	3.60 x 3.50	11' 10" x 11' 5"
Bedroom 2	3.68 x 3.57	12' 0" x 11' 5"
Bedroom 3	4.13 x 2.89	13' 7" x 9' 5"
Bedroom 4	2.95 x 2.89	9' 8" x 9' 5"

#### The Maple | X416 01 Knaresborough |

This floorplan has been produced for illustrative purposes only. Room sizes shown are between arrow points as indicated on plan. The dimensions have tolerances of + or -50mm and should not be used other than for general guidance. If specific dimensions are required, enquiries should be made to the sales consultant.

hot water cylinder	cyl	oven	ovn
wardrobe	w	hob	h
cupboard	cup'd	dishwasher	dw
measuring points	<b>∢</b> ≻	washing machine space	ws
		fridge freezer	ffzr

Please refer to the sales consultant for specific plot details as the illustrations shown are computer generated impressions of how the property may look so are indicative only. External details or finishes may vary on individual plots and homes may be built in either detached or attached styles depending on the development layout. Exact specifications, window styles and whether a property is left or right handed may differ from plot to plot.

The floorplans shown are not to scale. Measurements are based on the original drawings. Slight variations may occur during construction.

Produced by the Vistry Group Design Studio.

When you have finished with this leaflet please recycle it.

DS03454 / 02.23









## The Birch



## The Birch

5 bedroom home

Ground floor	metres	feet / inches
Kitchen	4.54 x 3.33	14' 11" x 11' 0"
Dining area	5.79 x 3.52	19' 0" x 11' 7"
Sitting room	4.30 x 3.61	14' 1" x 11' 10"
Study / dining room	3.41 x 3.00	11' 2" x 9' 10"

#### First floor

Bedroom 1	3.62 x 3.51	11' 10" x 11' 6"
Bedroom 2	3.92 x 2.90	12' 9" x 9' 6"
Bedroom 3	3.06 x 2.75	10' 0" x 9' 0"
Bedroom 4	3.31 x 2.83	10' 10" x 9' 3"
Bedroom 5	2.83 x 2.69	9' 3" x 8' 10"

#### The Birch | X518 (IF) 01 Knaresborough |

This floorplan has been produced for illustrative purposes only. Room sizes shown are between arrow points as indicated on plan. The dimensions have tolerances of + or -50mm and should not be used other than for general guidance. If specific dimensions are required, enquiries should be made to the sales consultant.

larde	ldr	oven	ovn
hot water cylinder	cyl	hob	h
wardrobe	w	dishwasher	dw
cupboard	cup'd	washing machine space	ws
measuring points	< ≻	fridge freezer	ffzr

Please refer to the sales consultant for specific plot details as the illustrations shown are computer generated impressions of how the property may look so are indicative only. External details or finishes may vary on individual plots and homes may be built in either detached or attached styles depending on the development layout. Exact specifications, window styles and whether a property is left or right handed may differ from plot to plot.

The floorplans shown are not to scale. Measurements are based on the original drawings. Slight variations may occur during construction.

Produced by the Vistry Group Design Studio.

When you have finished with this leaflet please recycle it.

DS03454 / 02.23



#### First floor







## The Yew



## The Yew 5 bedroom home

Ground floor	metres	feet / inches
Kitchen	3.71 x 3.17	12' 2" x 10' 4"
Family / dining area	4.74 x 3.17	15' 6" x 10' 4"
Sitting room	4.69 x 3.17	15' 4" x 10' 4"
Study	3.17 x 1.76	10' 4" x 5' 9"

#### First floor

Bedroom 1	3.73 x 3.48	12' 3" x 11' 5"
Bedroom 3	4.20 x 3.23	13' 8" x 10' 7"
Bedroom 5	2.92 x 2.27	9' 6" x 7' 5"

#### Second floor

Bedroom 2	4.45 x 3.22	14' 7" x 10' 7"
Bedroom 4	3.73 x 2.57	12' 3" x 8' 5"

#### The Yew | X519 01 Knaresborough |

This floorplan has been produced for illustrative purposes only. Room sizes shown are between arrow points as indicated on plan. The dimensions have tolerances of + or -50mm and should not be used other than for general guidance. If specific dimensions are required, enquiries should be made to the sales consultant.

ovn	oven	ldr	larder
h	hob	w	wardrobe
dw	dishwasher	cup'd	cupboard
ws	washing machine space	cyl	hot water cylinder
ffzr	fridge freezer	< ≻	measuring points

Please refer to the sales consultant for specific plot details as the illustrations shown are computer generated impressions of how the property may look so are indicative only. External details or finishes may vary on individual plots and homes may be built in either detached or attached styles depending on the development layout. Exact specifications, window styles and whether a property is left or right handed may differ from plot to plot.

The floorplans shown are not to scale. Measurements are based on the original drawings. Slight variations may occur during construction.

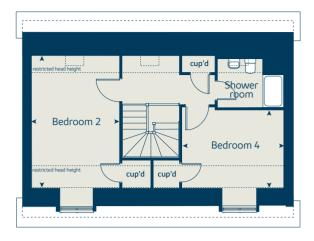
Produced by the Vistry Group Design Studio.

When you have finished with this leaflet please recycle it.

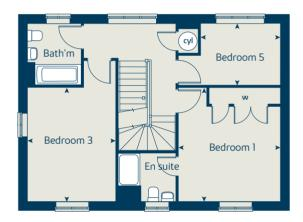
DS03454 / 02.23



#### Second floor



#### First floor







## Spring Vale

Knaresborough

Specification

bovishomes.co.uk



## Spring Vale

#### Knaresborough

Use this guide to see what features are included in your new home. Your sales consultant will be happy to discuss the **Select** range of extras available.

**Kitchen** 

Choice of Standard fitted kitchen (doors and worktops)

Choice of Premium fitted kitchen (doors and worktops)

Stainless steel sink and drainer (single bowl) with chrome mixer tap

Stainless steel sink and drainer (single and a half bowl) with chrome

Stainless steel sink and drainer (single bowl) with chrome mixer

and curved glass chimney hood

stainless steel pyramid chimney hood

Integrated (Indesit) 50 / 50 fridge freezer

Bathrooms and en suite(s)

Ideal Standard close coupled WC to cloakroom

Handheld hair wash attachment to bathroom

Second shower en suite to selected bedrooms

Indesit integrated dishwasher

Space for integrated dishwasher with plumbing and electrics

Space for washing machine with plumbing and electrics in kitchen

Space for washing machine with plumbing and electrics in utility

Ideal Standard contemporary white Concept Air sanitaryware

Shower over bath (full height tiling to length and side of bath)

Ideal Standard low profile shower tray with glass enclosure to

ware, half-height over bath, and full-height to shower cubicle)\*

Chrome bezel LED bulkhead to bathroom and en suite(s)

Chrome towel warmer in bathroom and en suite(s)

Built-in wardrobe(s) to bedroom 1 (with shelf and rail)

Choice of standard Porcelanosa wall tiling (splashback, 450mm over bath, and full-

Choice of standard Porcelanosa wall tiling (half-height to walls with fitted sanitary

curved glass chimney hood

Pendant light fitting
Fridge / freezer space

bedroom 1 en suite

**Bedrooms** 

height to shower cubicle)\*

Water waste heat recovery system\*\*

Indesit hob (60cm) with built-in single underoven, with stainless steel splashback

Hotpoint hob (75cm) with built-in double high level oven, with glass splashback and

Bosch (75cm) hob with built-in double high level oven, with glass splashback and

2 bedroom	The Holly	3 bedroom	The Rowan	The Hazel	4 bedroom	The Chestnut	The Aspen	The Willow	The Alder	The Maple	The Pear	5 bedroom	The Birch	The Veil
	•		•	•		•	•	•	•	•	•			
	•											,	•	-
			•	•		•			•	•	•			•
										•		,	•	
	•		•	•										
						•	•	•	•	•	•	,		
	•		•	•		•	•	•	•	•	•		-	•
	•		•	•										
						•	•	•	•	•	•		•	•
	•		•	•		•	•	•	•	•	•			
													•	•
	-		•	•		•		•			•			
							•		•	•			•	•
		[												
	•		•	•		•	•	•	•	•	•		•	•
	-		•	•		•	•	•	•	•	•		•	•
	•		•	•		•	•	•	•	•			•	•
											•	,		
	•		•	•		•	•	•	•	•		,	•	•
									•	•			•	•
	•		•	•		•	•	•	•	•	•			
													•	•
	•		•	•		•	•	•	•	•	•		•	•
						•	•	•	•	•	•		•	•
	•		•	•		•	•	•	•	•	•		•	•







2 bedroom The Holly

The Rowan 3 bedroom

4 bedroom The Hazel

The Chestnut The Aspen The Willow The Alder

The Maple The Pear

5 bedroom

The Birch The Yew

**Doors and Windows** 

	Front door with multi-point security locking system and security chain
-	Chrome plated front door numerals
-	PVCu double glazing to windows
-	Double glazed PVCu French doors
	Powder coated aluminium double glazed bi-fold doors
-	Internal cottage style pre-primed doors with polished chrome finish handles
•	Paving from front of property to rear and paved area to rear French / bi-fold doors – please refer to drawings for exact positions
	General

•	•	•	•	•	•	•	•
•	•	•	•	•	•	•	•
•	•	•	•	•	•	•	•
•	•	•					•
		•	•	•	•	•	
•	•	•	•	•	•	•	•
							_

Г		
	•	•
	•	•
	٠	•
		•
	•	•
	•	•

. 

White painted walls and smooth white ceilings  Combined usb / double sockets in kitchen and bedroom 1  Multi-media point in living room  TV point to bedroom 1 and family room (where applicable)  Gas central heating with wall mounted combi-boiler, programme selector and room thermostat(s)  Gas central heating with wall mounted boiler and separate hot water cylinder, programme selector and room thermostat(s)  Thermostatic valves to all radiators (with the exception of rooms with separate thermostat control)  Fitted external tap  External light fitted to front porch and wiring for external light to rear door  Mains wired smoke detectors with battery back-up  Battery powered Carbon Monoxide detector (wall mounted) supplied next to the boiler		
Combined usb / double sockets in kitchen and bedroom 1  Multi-media point in living room  TV point to bedroom 1 and family room (where applicable)  Gas central heating with wall mounted combi-boiler, programme selector and room thermostat(s)  Gas central heating with wall mounted boiler and separate hot water cylinder, programme selector and room thermostat(s)  Thermostatic valves to all radiators (with the exception of rooms with separate thermostat control)  Fitted external tap  External light fitted to front porch and wiring for external light to rear door  Mains wired smoke detectors with battery back-up  Battery powered Carbon Monoxide detector (wall mounted) supplied next to the boiler	-	PV solar panels**
Multi-media point in living room  TV point to bedroom 1 and family room (where applicable)  Gas central heating with wall mounted combi-boiler, programme selector and room thermostat(s)  Gas central heating with wall mounted boiler and separate hot water cylinder, programme selector and room thermostat(s)  Thermostatic valves to all radiators (with the exception of rooms with separate thermostat control)  Fitted external tap  External light fitted to front porch and wiring for external light to rear door  Mains wired smoke detectors with battery back-up  Battery powered Carbon Monoxide detector (wall mounted) supplied next to the boiler	-	White painted walls and smooth white ceilings
TV point to bedroom 1 and family room (where applicable)  Gas central heating with wall mounted combi-boiler, programme selector and room thermostat(s)  Gas central heating with wall mounted boiler and separate hot water cylinder, programme selector and room thermostat(s)  Thermostatic valves to all radiators (with the exception of rooms with separate thermostat control)  Fitted external tap  External light fitted to front porch and wiring for external light to rear door  Mains wired smoke detectors with battery back-up  Battery powered Carbon Monoxide detector (wall mounted) supplied next to the boiler	•	Combined usb / double sockets in kitchen and bedroom 1
Gas central heating with wall mounted combi-boiler, programme selector and room thermostat(s)  Gas central heating with wall mounted boiler and separate hot water cylinder, programme selector and room thermostat(s)  Thermostatic valves to all radiators (with the exception of rooms with separate thermostat control)  Fitted external tap  External light fitted to front porch and wiring for external light to rear door  Mains wired smoke detectors with battery back-up  Battery powered Carbon Monoxide detector (wall mounted) supplied next to the boiler	•	Multi-media point in living room
Gas central heating with wall mounted boiler and separate hot water cylinder, programme selector and room thermostat(s)  Thermostatic valves to all radiators (with the exception of rooms with separate thermostat control)  Fitted external tap  External light fitted to front porch and wiring for external light to rear door  Mains wired smoke detectors with battery back-up  Battery powered Carbon Monoxide detector (wall mounted) supplied next to the boiler	-	TV point to bedroom 1 and family room (where applicable)
programme selector and room thermostat(s)  Thermostatic valves to all radiators (with the exception of rooms with separate thermostat control)  Fitted external tap  External light fitted to front porch and wiring for external light to rear door  Mains wired smoke detectors with battery back-up  Battery powered Carbon Monoxide detector (wall mounted) supplied next to the boiler	-	
thermostat control)  Fitted external tap  External light fitted to front porch and wiring for external light to rear door  Mains wired smoke detectors with battery back-up  Battery powered Carbon Monoxide detector (wall mounted) supplied next to the boiler		
External light fitted to front porch and wiring for external light to rear door  Mains wired smoke detectors with battery back-up  Battery powered Carbon Monoxide detector (wall mounted) supplied next to the boiler	•	
Mains wired smoke detectors with battery back-up  Battery powered Carbon Monoxide detector (wall mounted) supplied next to the boiler	-	Fitted external tap
Battery powered Carbon Monoxide detector (wall mounted) supplied next to the boiler	•	
next to the boiler	•	Mains wired smoke detectors with battery back-up
	•	
Power and lighting to 'on plot' garage (where applicable)	•	Power and lighting to 'on plot' garage (where applicable)
Enclosed fenced rear garden, and garden gate (where applicable)	•	Enclosed fenced rear garden, and garden gate (where applicable)
Landscaped front gardens	-	Landscaped front gardens
NHBC Buildmark cover	•	NHBC Buildmark cover
		First two years' customer service support from Bovis Homes

	•	•	•	•	•	•	•
•	•	•	•	•	•	•	•
•	•	•	•	•	•	•	•
•	•	•	•	•	•	•	•
•	•	•	•	•	•	•	•
•	•	•	•	•	•	•	•
•	•		•	•			•
					•		
•	•	•	•	•	•	•	•
•	•	•	•	•	•	•	•
•	•	•	•	•	•		•
•	•	•	•	•	•	•	•
•	•	•	•	•	•	•	•
•	•	•	•	•	•	•	•
•	•	•	•	•	•	•	•
•	•	•	•	•	•	•	•
•	•	•	•	•	•	•	•
•	•	•	•	•	•	•	•

- Fitted as standard included in the property

  \* Subject to stopp of The Community

  \* Subject to Stopp of The Community
- Subject to stage of construction
- \*\* Applicable to selected plots only. Please see sales consultant for further details.

#### So much choice...

Part of the excitement of buying a new home is the thrill of being the first person to live in the property and having a brand new contemporary kitchen and modern bathroom. Our premium brand partners ensure that all of our fixtures and fittings comply with the latest Government building regulations and only branded appliances are installed in your new home.

Once you know what specification comes included, you'll have a choice from our specially selected tiles for your kitchen and bathrooms, as well as kitchen worktops and cupboard doors. You can then use the Bovis Homes Select brochure to add the finishing touches to your home to make it extra special for you!

From personalising your bathrooms with stunning ceramics, or adding smooth sliding wardrobes to your master bedroom, there are a wide range of additional options and upgrades available.

The availability of items is subject to the stage of build, and can vary by development and house type. Our sales consultants will be happy to provide guidance.







The specification shown in this leaflet is correct at the time of going to press. Bovis Homes is continually reviewing and updating the specification on all housetypes and therefore reserves the right to change specification details. Photographs depict a typical Bovis Homes interior and may include optional upgrades. For full details regarding current specification and finishes, for the plots you are interested in, please refer to our sales consultant.

Produced by the Vistry Group Design Studio.

When you have finished with this leaflet please recycle it.

Part L Specification DS14280 / 06.25

