

St James Gate Bulkington



Our name has been synonymous with building since 1885, when Charles William Bovis bought a construction company in the London Borough of Marylebone and changed its name to CW Bovis & Co.

From those foundations has grown a Bovis heritage to be proud of, including quality homes and communities across Britain.

Welcome to St James Gate

This prestigious new development of 2, 3, 4 and 5 bedroom homes is on the edge of the vibrant Warwickshire village of Bulkington and offers easy access to Coventry, Birmingham and Leicester.









A taste of local life

At St James Gate you'll enjoy the best of both worlds with village shops, pubs, cafes and amenities on your doorstep, while the thrills and spills of city life are just a short trip away in nearby Coventry, Birmingham or Leicester.

Location

From St James Gate it's only half a mile to walk or cycle into Bulkington. The village is linked to the ancient market towns of Bedworth, 2.5 miles away and Nuneaton, 5 miles away. Within 15 minutes you can be in Coventry city centre, which is only 7 miles from the development

St James Gate also enjoys excellent commuter links to Birmingham and Leicester, while it is also just as convenient for Warwick and Stratfordupon-Avon.

Entertainment and Leisure

Bulkington is a large, thriving village with a range of shops, convenience stores, pubs, cafes, takeaway outlets and local businesses, including a newsagents and pharmacy. In Bedworth you'll find more shops and facilities including a leisure centre with two swimming pools, a gym and outdoor artificial pitch. The town also has its own football and cricket clubs. There's a variety of comedy, music and drama events at Bedworth Civic Hall, while in Nuneaton there's the Odeon Luxe cinema and the popular Abbey Theatre.

Head a few miles south to Coventry and you've a wealth of things to do and places to see in this lively city with an amazing history. See its stunning Cathedral where modern and medieval architecture meet, or step back 700 years in the impressive St Mary's Guildhall. Drive back through history at Coventry Transport Museum and the British Motor Museum, or enjoy some retail therapy at one of the city centre shopping malls or the out-of-town Arena and Warwickshire Shopping Parks. Unwind in one of the city's pretty parks and gardens, or stroll or cycle along the Coventry canal.

From St James Gate it's only about 6 miles to the prestigious Coventry Building Society Arena, a cutting-edge 40-acre venue, home to Coventry City Football Club and one that hosts many other sports, music and live entertainment events.

Education

There are two primary schools in Bulkington, both less than 1 mile away. St James Church of England Academy and Arden Forest Infant School are about a 20-minute walk, or just a few minutes' drive.

For senior students, the Nicholas Chamberlaine School in Bedworth provides secondary education to pupils aged 11 to 18. In Nuneaton, Oak Wood Secondary School caters for students aged 11 to 19. For further and higher education Oakswood College in Coventry offers a range of courses and for under and post-graduates the city is also home to Coventry University, CU Coventry and the University of Warwick.

Development layout

St James Gate boasts a stunning range of two to five bedroom homes each with unique views and aspects. Discover your dream home today.



The Lime 5 bedroom home



The Birch 5 bedroom home



5 bedroom home



The Maple 4 bedroom home



The Aspen 4 bedroom home



The Chestnut 3 / 4 bedroom home



The Rosewood 3 / 4 bedroom home



The Beech 3 bedroom home



The Spruce 3 bedroom home



The Acer 2 bedroom home

Pre-sold homes





- ps pumping station
- ss substation
- v visitor space



This plan has been produced for home identification purposes only and is not

to scale. The development layout, landscaping and tenure of all dwellings may be subject to change throughout the course of the development. Finishes and materials may vary from those shown on the plan. Please check the details of your chosen plot and house type with the sales consultant. Development layout plan correct at time of production.





The Lime 5 bedroom home

Ground floor	metres	feet / inches
Kitchen / family / dining	7.72 x 3.58	25' 3" x 11' 9"
Sitting room	5.40 x 3.86	17' 7" x 12' 8"
Dining room	3.86 x 2.77	12' 8" x 9' 0"
Study	3.58 x 2.54	11' 9" x 8' 4"

First floor

		00 0 75	10107 10107
Bedroo	im I 4.	08 x 3.75	13' 3" x 12' 4"
Bedroo	im 2 4.	08 x 3.52	13' 3" x 11' 7"
Bedroo	im 3 3.	26 x 3.23	10' 9" x 10' 7"
Bedroo	im 4 3.	57 x 2.28	11' 7" x 7' 4"
Bedroo	im 5 2	.81 x 2.64	9' 2" x 8' 8"
ovn	oven	cyl	hot water cylinder
h	hob	ldr	larder
dw	dishwasher	tds	tumble dryer space
WS	washing machine space	cup'd	cupboard
ffzr	fridge freezer	< >	measuring points

The Lime | X520 Bulkington |

The floorplan has been produced for illustrative purposes only. Room sizes shown are between arrow points as indicated on plan. The dimensions have tolerances of + or - 50mm and should not be used other than for general guidance. If specific dimensions are required, enquiries should be made to the sales consultant. The floor plans shown are not to scale. Measurements are based on the original drawings. Slight variations may occur during construction.

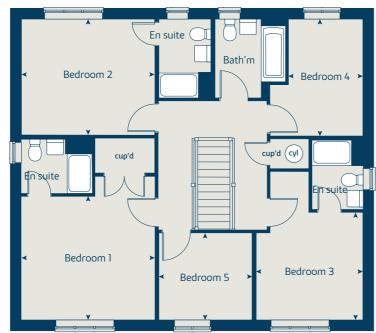
The illustrations shown are computer generated impressions of how the property may look and are indicative only. External details or finishes may vary on individual plots and homes may be built in either detached or attached styles depending on the development layout. Exact specifications, window styles and whether a property is left or right handed may differ from plot to plot. Please speak to our sales consultant for specific plot details.

Ground floor



* Windows apply to selected plots only. Please see sales consultant for further details.

First floor



The Birch 5 bedroom home

Ground floor	metres	feet / inches
Kitchen / family / dining area	9.12 x 3.42	29' 11" x 11' 2"
Sitting room	4.30 x 3.61	14' 1" x 11' 10"
Study / dining room	3.41 x 3.00	11' 3" x 9' 10"

Fi	rsi	t f	Fl	0	0	r

Bedro	iom 1	3.61 x 3.51	11' 10" × 11' 6"
Bedro	om 2	3.92 x 2.91	12' 10" x 9' 7"
Bedro	iom 3	3.06 x 2.75	10' 1" x 9' 0"
Bedro	om 4	2.99 x 2.83	9' 10" x 9' 3"
Bedro	iom 5	2.83 x 2.39	
ovn	oven	ldr	larder
h	hob	tds	tumble dryer space
dw	dishwasher	cyl	hot water cylinder
WS	washing machine space	cup'd	cupboard
ffzr	fridge freezer	< >	measuring points

The Birch | X518 Bulkington |

The floorplan has been produced for illustrative purposes only. Room sizes shown are between arrow points as indicated on plan. The dimensions have tolerances of + or -50mm and should not be used other than for general guidance. If specific dimensions are required, enquiries should be made to the sales consultant. The floor plans shown are not to scale. Measurements are based on the original drawings. Slight variations may occur during construction.

The illustrations shown are computer generated impressions of how the property may look and are indicative only. External details or finishes may vary on individual plots and homes may be built in either detached or attached styles depending on the development layout. Exact specifications, window styles and whether a property is left or right handed may differ from plot to plot. Please speak to our sales consultant for specific plot details.

Ground floor



* Window applies to selected plots only. Please see sales consultant for further details.

First floor



The Redwood 5 bedroom home

Ground floor	metres	feet / inches
Kitchen / dining / family area	8.77 x 3.18	28' 10" x 10' 4"
Sitting room	4.28 x 3.39	14' 1" x 11' 1"
First floor		
Bedroom 1	3.88 x 3.39	12' 9" x 11' 1"
Bedroom 2	5.31 x 2.91	17' 5" x 9' 7"
Bedroom 3	3.35 x 2.91	11' 0" x 9' 7"
Bedroom 4	3.03 x 2.94	9' 11" x 9' 8"
Bedroom 5	2.94 x 2.19	9' 8" x 7' 2"
ovn oven	ffzr	fridge freezer
h hob	cup'd	cupboard
dw dishwasher	w	wardrobe
ws washing machine space	< >	measuring points

The Redwood | X5415 Bulkington |

The floorplan has been produced for illustrative purposes only. Room sizes shown are between arrow points as indicated on plan. The dimensions have tolerances of + or -50mm and should not be used other than for general guidance. If specific dimensions are required, enquiries should be made to the sales consultant. The floor plans shown are not to scale. Measurements are based on the original drawings. Slight variations may occur during construction.

The illustrations shown are computer generated impressions of how the property may look and are indicative only. External details or finishes may vary on individual plots and homes may be built in either detached or attached styles depending on the development layout. Exact specifications, window styles and whether a property is left or right handed may differ from plot to plot. Please speak to our sales consultant for specific plot details.

Garage

First floor





The Maple 4 bedroom home

metres feet / inche	
x 3.50 12' 2" x 11	' 4"
x 3.08 23' 5" x 10)' 1"
x 3.50 14' 7" x 11	' 6"
x 2.29 8' 3" x 7	' 6"
>	x 3.50 12' 2" x 11 x 3.08 23' 5" x 10 x 3.50 14' 7" x 11

First floor		
Bedroom 1	3.60 x 3.50	11' 10" x 11' 6"
Bedroom 2	3.64 x 3.56	11' 11" x 11' 8"
Bedroom 3	4.17 x 2.90	13' 8" x 9' 6"
Bedroom 4	2.95 x 2.90	9' 8" x 9' 6"

50,750	5 X 2.50	2.5	Dear
fridge freezer	ffzr	oven	ovn
hot water cylinder	cyl	hob	h
cupboard	cup'd	dishwasher space	ds
wardrobe	w	washing machine space	ws
measuring points	< >	fridge freezer	ffzr

The Maple | X416 Bulkington |

The floorplan has been produced for illustrative purposes only. Room sizes shown are between arrow points as indicated on plan. The dimensions have tolerances of + or -50mm and should not be used other than for general guidance. If specific dimensions are required, enquiries should be made to the sales consultant. The floor plans shown are not to scale. Measurements are based on the original drawings. Slight variations may occur during construction.

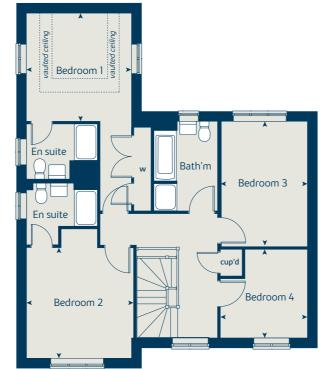
The illustrations shown are computer generated impressions of how the property may look and are indicative only. External details or finishes may vary on individual plots and homes may be built in either detached or attached styles depending on the development layout. Exact specifications, window styles and whether a property is left or right handed may differ from plot to plot. Please speak to our sales consultant for specific plot details.

Ground floor



* Windows apply to selected plots only. Please see sales consultant for further details.

First floor



H

The Aspen 4 bedroom home

Ground floor	metres	feet / inches
Kitchen / dining area	7.77 x 3.37	25' 6" x 11' 0"
Sitting room	5.04 x 3.39	16' 6" x 11' 1"
Study	2.02 x 2.01	6' 8" x 6' 7"

Fi	٢S	t f	lo	0	r

		51	1.11.50	
14' 10" x 12' 6"	i2 x 3.81	n 1 4.5	Bedro	
12' 8" x 10' 1"	87 x 3.10	n 2 3.8	Bedro	
14' 7" x 7' 11"	51 x 2.42	n 3 4.5	Bedroom 3	
11' 10" x 7' 11"	61 x 2.42	n 4 3.6	Bedroom 4	
fridge freezer	ffzr	oven	ovn	
larder	ldr	hob	h	
cupboard	cup'd	dishwasher space	ds	
measuring points	< >	shing machine space	ws	

The Aspen | X414 Bulkington |

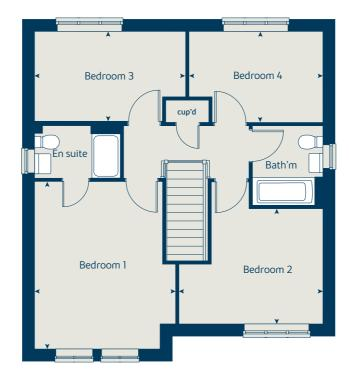
The floorplan has been produced for illustrative purposes only. Room sizes shown are between arrow points as indicated on plan. The dimensions have tolerances of + or - 50mm and should not be used other than for general guidance. If specific dimensions are required, enquiries should be made to the sales consultant. The floor plans shown are not to scale. Measurements are based on the original drawings. Slight variations may occur during construction.

The illustrations shown are computer generated impressions of how the property may look and are indicative only. External details or finishes may vary on individual plots and homes may be built in either detached or attached styles depending on the development layout. Exact specifications, window styles and whether a property is left or right handed may differ from plot to plot. Please speak to our sales consultant for specific plot details.

Ground floor



First floor



The Chestnut 3/4 bedroom home

Ground floor	metres	feet / inches
Kitchen / dining / family area	6.87 x 4.59	22' 7" x 15' 1"
Sitting room	5.02 x 3.40	16' 4" x 11' 2"
Study	3.40 x 1.76	11' 2" x 5' 7"

First floor

Bedroom 1	4.47 x 3.24	14' 8" x 10' 8"
Bedroom 2	3.43 x 3.36	11' 3" × 11' 1"
Bedroom 3	3.20 x 2.35	10' 6" x 7' 9"
Study / potential bedroom 4	3.45 x 3.42	11' 3" x 11' 3"

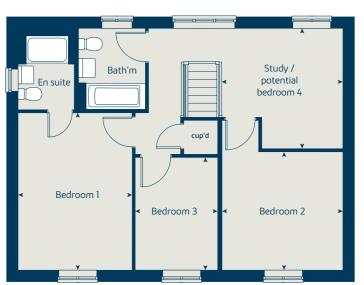
fridge freezer	ffzr	oven	ovn
larder	ldr	hob	h
cupboard	cup'd	dishwasher space	ds
measuring points	< >	washing machine space	WS

The Chestnut | X3413 Bulkington |

The floorplan has been produced for illustrative purposes only. Room sizes shown are between arrow points as indicated on plan. The dimensions have tolerances of \star or -50mm and should not be used other than for general guidance. If specific dimensions are required, enquiries should be made to the sales consultant. The floor plans shown are not to scale. Measurements are based on the original drawings. Slight variations may occur during construction.

The illustrations shown are computer generated impressions of how the property may look and are indicative only. External details or finishes may vary on individual plots and homes may be built in either detached or attached styles depending on the development layout. Exact specifications, window styles and whether a property is left or right handed may differ from plot to plot. Please speak to our sales consultant for specific plot details.

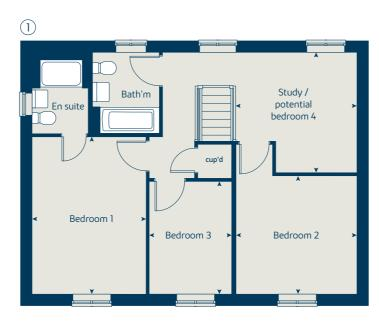


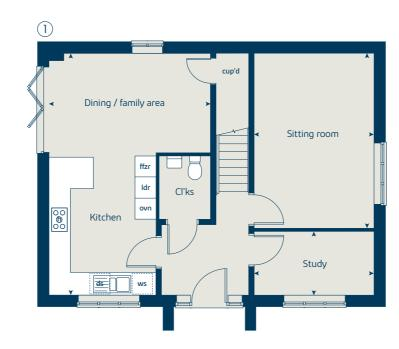


Ground floor



* Window applies to selected plots only. Please see sales consultant for further details.
① Alternative layout applies to selected plots only. Please see sales consultant for further details.







The Rosewood

3 /	4	bedroor	n home

Ground floor	metres	feet / inches
Kitchen / dining area	5.52 x 3.13	18' 2" x 10' 3"
Sitting room	4.85 x 3.40	15' 11" x 11' 2"

First floor

Bedroom 1	3.34 x 3.19	10' 5" x 10' 4"
Bedroom 2	3.27 x 3.00	10' 9" x 9' 10"
Bedroom 3	3.52 x 2.16	11' 7" x 7' 1"
Study / potential bedroom 4	2.36 x 2.16	7' 9" x 7' 1"

fridge freezer	ffzr	oven	ovn
larder	ldr	hob	h
cupboard	cup'd	dishwasher space	ds
measuring points	< >	washing machine space	WS

The Rosewood | X4308V Bulkington |

The floorplan has been produced for illustrative purposes only. Room sizes shown are between arrow points as indicated on plan. The dimensions have tolerances of \star or -50mm and should not be used other than for general guidance. If specific dimensions are required, enquiries should be made to the sales consultant. The floor plans shown are not to scale. Measurements are based on the original drawings. Slight variations may occur during construction.

The illustrations shown are computer generated impressions of how the property may look and are indicative only. External details or finishes may vary on individual plots and homes may be built in either detached or attached styles depending on the development layout. Exact specifications, window styles and whether a property is left or right handed may differ from plot to plot. Please speak to our sales consultant for specific plot details.







H

H

* Windows apply to selected plots only. Please see sales consultant for further details.







The Beech 3 bedroom home

Ground floor	metres	feet / inches
Kitchen / dining room	4.73 x 2.91	15' 7" x 9' 7"
Sitting room	3.97 x 3.74	13' 0" x 12' 2"
First floor		
Bedroom 2	4.73 x 2.62	15' 7" x 8' 7"
Bedroom 3	3.39 x 2.49	11' 2" x 8' 2"

Second floor

Bedr	oom 1	3.61 x 3.44	11' 10" x 11' 2"
ovn	oven	ffzs	fridge freezer space
h	hob	cup'd	cupboard
ds	dishwasher space	<≻	measuring points
WS	washing machine space		

The Beech | X309 Bulkington |

The floorplan has been produced for illustrative purposes only. Room sizes shown are between arrow points as indicated on plan. The dimensions have tolerances of + or -50mm and should not be used other than for general guidance. If specific dimensions are required, enquiries should be made to the sales consultant. The floor plans shown are not to scale. Measurements are based on the original drawings. Slight variations may occur during construction.

The illustrations shown are computer generated impressions of how the property may look and are indicative only. External details or finishes may vary on individual plots and homes may be built in either detached or attached styles depending on the development layout. Exact specifications, window styles and whether a property is left or right handed may differ from plot to plot. Please speak to our sales consultant for specific plot details.

First floor





* Window applies to selected plots only. Please see sales consultant for further details.

Ground floor

ds www.

Sitting room

Kitchen /

dining room



The Spruce 3 bedroom home

Ground floor	metres	feet / inches
Kitchen / dining area	5.54 x 2.69	18' 1" x 8' 8"
Sitting room	5.54 x 3.32	18' 1" x 10' 11"

First floor

Bedroom 1	5.54 x 2.94	18' 1" x 9' 8"
Bedroom 2	3.63 x 3.26	11' 9" x 10' 9"
Bedroom 3	3.63 x 2.17	11' 11" x 7' 2"

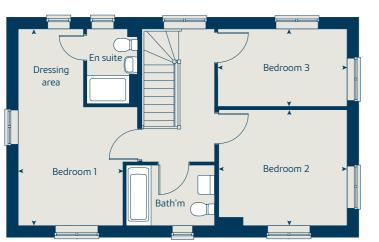
washing machine space	WS	oven	ovn
fridge freezer space	ffzs	hob	h
measuring point	< ≻	dishwasher space	ds

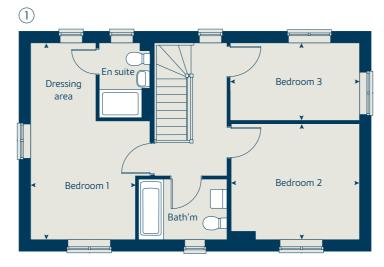
The Spruce | X307 Bulkington |

The floorplan has been produced for illustrative purposes only. Room sizes shown are between arrow points as indicated on plan. The dimensions have tolerances of + or -50mm and should not be used other than for general guidance. If specific dimensions are required, enquiries should be made to the sales consultant. The floor plans shown are not to scale. Measurements are based on the original drawings. Slight variations may occur during construction.

The illustrations shown are computer generated impressions of how the property may look and are indicative only. External details or finishes may vary on individual plots and homes may be built in either detached or attached styles depending on the development layout. Exact specifications, window styles and whether a property is left or right handed may differ from plot to plot. Please speak to our sales consultant for specific plot details.

First floor





Ground floor





* Windows applies to selected plots only. Please see sales consultant for further details.

① Alternative layout applies to selected plots only. Please see sales consultant for further details.

The Acer 2 bedroom home

Ground floor	metres	feet / inches
Kitchen / sitting / dining area	8.51 x 4.19	27' 11" x 13' 9"

First floor

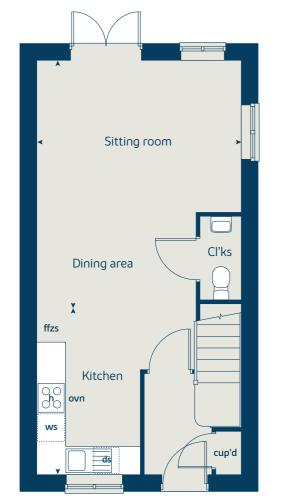
Bedro	om 1	4.19 x 3	.57 13' 9" x 11' 9
Bedro	bom 2	4.19 x 2	.76 13' 9" x 9' 1
ovn	oven	cup'd	cupboar
h	hob	ffzs	fridge freezer spac
ds	dishwasher space	< >	measuring point
ws	washing machine space		

The Acer | WM222 Bulkington |

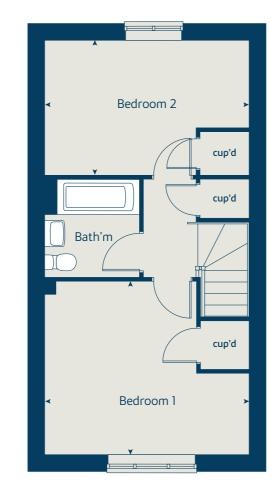
The floorplan has been produced for illustrative purposes only. Room sizes shown are between arrow points as indicated on plan. The dimensions have tolerances of + or -50mm and should not be used other than for general guidance. If specific dimensions are required, enquiries should be made to the sales consultant. The floor plans shown are not to scale. Measurements are based on the original drawings. Slight variations may occur during construction.

The illustrations shown are computer generated impressions of how the property may look and are indicative only. External details or finishes may vary on individual plots and homes may be built in either detached or attached styles depending on the development layout. Exact specifications, window styles and whether a property is left or right handed may differ from plot to plot. Please speak to our sales consultant for specific plot details.

Ground floor



First floor





Enhance and personalise your new home with upgrades and extras from our **Select** range

On top of the unique specification at St James Gate, you can also use the Bovis Homes Select brochure to add even more finishing touches to your property and personalise your new home even more.

Customise your kitchen with stylish worktops and the latest modern appliances and personalise your bathrooms with stunning ceramics. Using the Select range there re various options allowing you to create your perfect property which is truly unique to you.

You can personalise every space in your home from kitchen cupboards and electrics to built in wardrobes and if you have a preference for flooring, you can select from our diverse range that includes luxurious carpets, ceramics and vinyl. The availability of items is subject to the stage of build and can vary by development and housetype. Our sales consultants will be pleased to provide guidance.

Pick up a **Select** brochure from your sales consultant today to find an extensive list of items available. Such as:

- Quartz kitchen worktops
- Premium appliance packages
- Flooring
- Built-in Symphony wardrobes
- Upgraded tiling in main bathroom and en suite

The availability of items is subject to the stage of build and can vary by development and housetype. Our sales consultants will be pleased to provide you with a full brochure and guidance.

A home designed with you in mind

We are constantly reviewing our houses and ensuring they are everything that our customers want in a home. That's why we are proud to have developed and launched our new range of homes.

These homes have been created to embrace modern design and styling, whilst retaining the classic architectural traditions on which Bovis Homes has built its heritage and brand since 1885.

An integral part of the design process for our new range of homes was to ensure they have a real wow factor and eye-catching kerb appeal. From designing external elevations to create attractive street scenes through to maximising the flow and size of the rooms, the homes include a variety of features to capture the attention. The size, positioning and number of windows in our new collection have created bright and airy homes, this mixed in with the higher ceilings gives your property a spacious feel.

The flow and layout of the new homes has been a key consideration to accommodate today's lifestyles, with a focus on future living. With the kitchen at the heart of the home, impressive family spaces have been included to create spacious, sociable living areas, while attention to master bedrooms and en suites has given the homes added desirability. Scan me for directions



St James Gate Coventry Road, Bulkington CV12 9NJ 02477 287 249





Every care has been taken in the preparation of this brochure. Bovis Homes operates a programme of continuous product development. Features, internal and external, may vary from time to time and may differ from those shown in this brochure. The development layout, landscaping and tenure of all dwellings may be subject to change throughout the course of the development.

Computer generated images, maps, photography, and imagery are intended for illustrative purposes. Features, designs, materials, and visual depictions must be treated as general guidance only. Please speak to a sales consultant for details of specific homes.

Vistry South Central Midlands region, Bromwich Court, Highway Point, Gorsey Lane, Coleshill, Warwickshire B46 1JU. Telephone: 01675 437 000 Produced by the Vistry Group Design Studio. DS12630 / 02.25



St James Gate

bovishomes.co.uk



Unique specification

Part of the excitement of buying a new home is the thrill of being the first person to live in the property and having a brand new luxury kitchen and modern bathroom.

Our premium brand partners ensure that all of our fixtures and fittings comply with the latest Government building

regulations and only branded appliances are installed in your new home.

The availability of some items is subject to the stage of build, but our sales consultants will be happy to provide guidance every step of the way.

Bathrooms and en suite(s)

	1 1					1 1					
-		•	•	•	•		•	•	•	•	•
	-	•	•	•	•		•	•	•	•	•
•											
•		•	•	•	•		•	•			
	-								•	•	•
•	-	•	•	•	•		•	•	•	•	•
	-		•		•		•	•	•	•	•
•		•	•	•	•		•	•		•	•
•		•	•	•	•		•	•	•	•	•
	•										

Heating

- Gas central heating with wall mounted combi-boiler, programme selector and room thermostat(s)
- Gas central heating with wall mounted boiler and separate hot water cylinder, programme selector and room thermostat(s)

2 bedroom The Acer 3 bedroom The Spruce The Rosewood The Rosewood The Rosewood The Rosewood The Rosen The Aspen The Aspen The Aspen The Birch	The Dedwood
---	-------------

•	•	•	•	•	•	•			
								•	•
•									
	•	•	•	•	•	•	•	•	•
•	•		•						
		•		•	•	•			
							•	•	•
•	•		•						
		•		•	•	•	•	•	•
•	•	•	•	•	•	•			
							•	•	•
•	•	•	•	•	•	•	•	•	

kitchen / utility

	Kitchen
•	Choice of Standard fitted kitchen (doors and worktops)*
	Choice of Premium fitted kitchen (doors and worktops)*
-	Stainless steel sink and drainer (single bowl) with chrome mixer tap
	Stainless steel sink and drainer (single and a half bowl) with chrome mixer tap
-	Indesit hob (60cm) with built-in single oven (high level or under), with stainless steel splashback and curved glass chimney hood
	Indesit hob (75cm) with built-in double oven (high level or under), with glass splashback and curved glass chimney hood
	Bosch (75cm) hob with built-in double oven at high level, with glass splashback and stainless steel pyramid chimney hood
•	Fridge / freezer space
	Integrated (Indesit) 50 / 50 fridge freezer
•	Space for integrated dishwasher with plumbing and electrics
	Integrated (Indesit) dishwasher
	Space for washing machine with plumbing and electrics in







The specification shown in this leaflet is correct at the time of going to press. Bovis Homes is continually reviewing and updating the specification on all housetypes and therefore reserves the right to change specification details. Photographs depict a typical Bovis Homes interior and may include optional upgrades. For full details regarding current specification and finishes, for the plots you are interested in, please refer to our sales consultant.

2 bedroom	The Acer	3 bedroom	The Spruce	The Rosewood	The Beech	The Chestnut	4 bedroom	The Aspen	The Maple	5 bedroom	The Birch		The Redwood	
-----------	----------	-----------	------------	--------------	-----------	--------------	-----------	-----------	-----------	-----------	-----------	--	-------------	--

		_				_					
Thermostatic valves to all radiators (with the exception of rooms with separate thermostat control)	-		-	•	•		•	•	•	-	•
General - indoors											
White painted walls and smooth white ceilings	-	•	•	•	•		•	•	•	•	•
White painted cottage style internal doors with chrome lever handles	•	•	-	•	•		•	•	•	•	•
PVCu double glazing to windows	-	•	-	•	•		•	•	•	•	•
Double glazed PVCu French doors	•	•	•	•	•						
Double glazed bi-fold doors					•		•	•	•	•	-
Combined usb / double sockets in kitchen and bedroom 1	-	•	•	•	•		•	•	•	•	-
Multi-media point in sitting room	-	•	•	•	•		•	•	•	•	•
TV point to bedroom 1 and family room (where applicable)	•	•		•			•	•	•	•	•
General - outdoors											
Enclosed fenced rear garden, and garden gate (where applicable)	•	•	-	-	•		•	•	•	•	•
Landscaped front gardens	•	•	•	•	•		•	•	•	•	•
Power and lighting to 'on plot' garage (where applicable)		•	•	•	•		•	•	•	•	•
External light fitted to front porch, and wiring for external light to rear door	•	•	-	•	•		•	•	•	•	•
Warranties											
NHBC Buildmark cover	-	•	•	•	•		•	•	•	•	•
First two years' customer service support from Bovis Homes	•	•	•	•	•		•	•	•	•	•

 Fitted as standard - included in the property * Subject to stage of construction

The specification shown is correct at the time of production. Bovis Homes is continually reviewing and updating the specification on all house / apartment types and therefore reserves the right to change specification details. Photographs depict typical Bovis Homes interiors and may include optional upgrades. For full details regarding the current specification and finishes, please speak to our sales consultant.

Vistry South Central Midlands region Bromwich Court, Highway Point, Gorsey Lane, Coleshill, Warwickshire B46 1JU. Telephone: 01675 437 000

Produced by the Vistry Group Design Studio.

When you have finished with this brochure please recycle it.

DS12630 / 01.25

