





bovishomes.co.uk



Our name has been synonymous with building since 1885, when Charles William Bovis bought a construction company in the London Borough of Marylebone and changed its name to CW Bovis & Co.

From those foundations has grown a Bovis heritage to be proud of, including quality homes and communities across Britain.



## Welcome to Fernleigh Park

Fernleigh Park is a visionary new garden village community set in 52 acres at the former RAF Long Marston airfield in the heart of the Warwickshire countryside less than 6 miles south-west of Stratford-upon-Avon.

Our stunning development of brand new two to five bedroom homes will also offer beautiful green open spaces and outdoor amenities including nature trails, allotments, a community orchard, woods and play parks.













### A taste of local life

Fernleigh Park is ideally located for work, rest and play. From it's picturesque surroundings, local village amenities or proximity to Stratford-upn-Avon - you couldn't choose a more perfect location.

#### Getting around

Fernleigh Park is located on the desirable south side of Stratford-upon-Avon. 6 miles will take you directly to the centre of the historic town. Fernleigh Park's ideal location means that Evesham is less than 14 miles away and the picturesque Cotswolds is within easy access. Stratford-upon-Avon station runs regular trains directly into London Marylebone taking around 2 hours. Alternatively, a short drive to Moreton-in-Marsh will mean you can take a train that will get you into the City in less than an hour and a half. Heading north, the train from Stratford-upon-Avon takes about 45 mins to Birmingham Moor Street.

#### Education

Long Marston has its own primary school for children from reception to year six. For senior pupils there are many highly commended state and independent schools for children of all ages in and around Stratford-upon-Avon and the surrounding area.

#### Taking time out

With Meon Vale and Long Marston each having a convenience store for essentials, about five miles away in Stratford-upon-Avon you'll find a large Waitrose, Tesco Superstore and Morrison's for weekly grocery shopping.

Stratford-upon-Avon town centre offers a great mix of shops for everyone, from unique independents and designer boutiques to national retailers at the Maybird Shopping Park. There are also farmers markets which are held twice a month, presenting a wide selection of local Warwickshire produce. Stratford also boasts many pubs and bars plus Michelin star restaurants and, of course, theatres.

At weekends, you'll discover many things to do nearby to keep the whole family entertained. Explore the countryside or visit one of the many historic landmarks, stately homes and National Trust properties on your door step.

Meon Vale Leisure Centre is less than 1.5 miles from Fernleigh Park. This includes a well-equipped gym, and racquet sports facilities. While there is also a Bannatyne Health Club and Spa situated in Stratford-upon-Avon.



Masterplan

- Bovis Homes development
- 2 Development by others
- 3 Future development
- 4 Proposed sports pavilion
- 5 Community hub
- 6 Sports pitches
- 7 Allotments



## Development layout

Fernleigh Park boasts a stunning range of two to five bedroom homes each with unique views and aspects. Discover your dream home today.



The Hawthorn 2 bedroom home



The Rowan 3 bedroom home



The Spruce 3 bedroom home



The Cypress 3 bedroom home



The Yew SE (special edition) 4 bedroom home



The Beech 3 bedroom home



The Chestnut 4 bedroom home



The Aspen 4 bedroom home



The Ash 4 bedroom home



The Fern 4 bedroom home



The Birch 5 bedroom home



The Lime SE (special edition) 5 bedroom home



2 bedroom homes

3 bedroom homes

cs cycle store v visitor parking

bcp bin collection point bs bin store

bollard



This plan has been produced for home identification purposes only and is not to scale. The development layout, landscaping and tenure of all dwellings may be subject to change throughout the course of the development. Finishes and materials may vary from those shown on the plan. Please check the details of your chosen plot and house type with the sales consultant. Development layout plan correct at time of production.



## The Lime SE Special Edition 5 bedroom home

Floor area

188 sq. m 2026 sq. ft

Ground floor	metres	feet / inches
Kitchen / family / dining area	7.69 x 4.24	25' 3" x 13' 11"
Sitting room	5.39 x 3.86	17' 8" x 12' 8"
Dining room	3.86 x 2.78	12' 8" x 9' 1"
Study	3.59 x 2.55	11' 9" x 8' 4"

Bedroom 1	3.75 x 3.61	12' 4" x 11' 10"
Bedroom 2	4.05 x 3.52	13' 3" x 11' 7"
Bedroom 3	3.61 x 3.27	11' 10" x 10' 9"
Bedroom 4	3.55 x 2.25	11' 8" x 7' 4"
Bedroom 5	2.94 x 2.08	9' 8" x 6' 10"

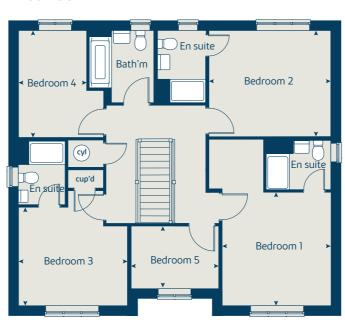
The Lime | X520v3 CMARS |
This floorplan has been produced for illustrative purposes only. Room sizes shown are between arrow points as indicated on plan. The dimensions have tolerances of + or -50mm and should not be used other than for general guidance. If specific dimensions are required, enquiries should be made to the sales consultant.

hot water cylinder	cyl	oven	ovn
fridge freezer	ffzr	hob	h
cupboard	cup'd	dishwasher	dw
measuring points	< ≻	washing machine space	WS

#### Ground floor



#### First floor







## The Birch

5 bedroom home

#### Floor area

**166** sq. m **1786** sq. ft

Ground floor	metres	feet / inches
Kitchen / family / dining area	9.13 x 3.52	29' 11" x 11' 7"
Sitting room	4.30 x 3.62	14' 1" x 11' 10"
Study / dining room	3.39 x 3.00	11' 1" x 9' 10"

#### First floor

Bedroom 1	4.66 x 3.51	15' 3" x 11' 6"
Bedroom 2	3.92 x 2.91	12' 10" x 9' 7"
Bedroom 3	3.06 x 2.75	10' 1" x 9' 0"
Bedroom 4	3.31 x 2.83	10' 10" x 9' 3"
Bedroom 5	2.83 x 2.69	9' 3" x 8' 10"

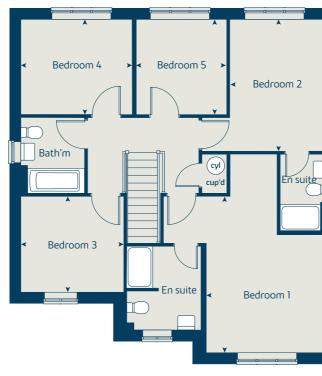
#### The Birch | X518 01 CMARS |

This floorplan has been produced for illustrative purposes only. Room sizes shown are between arrow points as indicated on plan. The dimensions have tolerances of + or -50mm and should not be used other than for general guidance. If specific dimensions are required, enquiries should be made to the sales consultant.

hot water cylinder	cyl	oven	ovn
fridge freezer	ffzr	hob	h
cupboard	cup'd	dishwasher	dw
measuring points	< ≻	washing machine space	ws

#### First floor





Please note that the stone finish applies to plots 53 and 56 only, others vary. Please see sales consultant for further details.



### The Fern

4 bedroom home (plus study)

#### Floor area

**147** sq. m **1586** sq. ft

Ground floor	metres	feet / inches
Kitchen / family area	8.00 x 3.60	26' 4" x 11' 10"
Sitting room	5.80 x 3.80	19' 1" x 12' 6"
Play room / snug	2.53 x 2.11	8' 4" x 6' 11"

#### First floor

Bedroom 1	3.80 x 3.61	12' 6" x 11' 10"
Bedroom 2	4.11 x 3.07	13' 6" x 10' 1"
Bedroom 3	3.62 x 2.65	11' 11" x 8' 8"
Bedroom 4	3.05 x 2.97	10' 0" x 9' 9"
Study / bedroom 5	3.05 x 2.17	10' 0" x 7' 1"

#### The Fern | WM4508 CMARS |

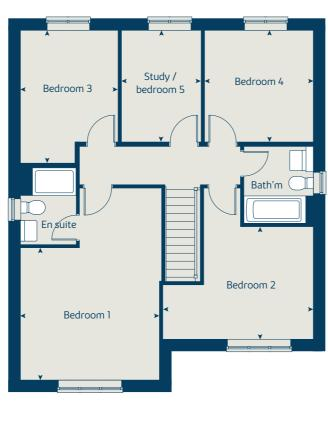
This floorplan has been produced for illustrative purposes only. Room sizes shown are between arrow points as indicated on plan. The dimensions have tolerances of + or -50mm and should not be used other than for general guidance. If specific dimensions are required, enquiries should be made to the sales consultant.


fridge freezer	ffzr	double oven	ovn	
cupboard	cup'd	hob	h	
hot water cylinder	cyl	dishwasher	dw	
measuring points	< ≻	washing machine space	ws	

#### Ground floor



#### First floor





Please note that the weatherboard finish applies to plots 42 and 57 only. Please see sales consultant for further details.



## The Yew SE Special Edition

4 bedroom home

#### Floor area

177 sq. m 1905 sq. ft

Ground floor	metres	feet / inche
Kitchen / dining area	8.44 x 3.42	27' 9" x 11' 3
Sitting room	4.69 x 3.18	15' 5" x 10' 5
Study	3.18 x 1.76	10' 5" x 5' 9

#### First floor

Bedroom 1	4.18 x 3.73	13' 9" x 12' 3"
Bedroom 3	4.20 x 3.23	13' 9" x 10' 7"

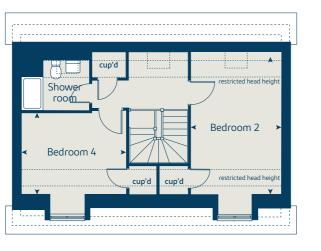
#### Second floor

#### The Yew | X519 CMARS |

This floorplan has been produced for illustrative purposes only. Room sizes shown are between arrow points as indicated on plan. The dimensions have tolerances of + or -50mm and should not be used other than for general guidance. If specific dimensions are required, enquiries should be made to the sales consultant.

ovn	oven	cup'd	cupboard
h	hob	ldr	larder
WS	washing machine space	cyl	hot water cylinder
dw	dishwasher	< ≻	measuring points
ffzr	fridge freezer		

#### Second floor





#### First floor



Please note that the Yew SE is a 4 bedroom variant of the standard Yew home.

Please note that an additional sitting room window applies to plots 58 and 71 only. Please see sales consultant for further details.



<sup>\*</sup> Door applies to plots 58, 113, 116 and 132. Please see sales consultant for further details.

## The Ash

4 bedroom home

#### Floor area

167 sq. m 1800 sq. ft

Ground floor	metres	feet / inches
Kitchen / family / dining area	5.53 x 4.40	18' 2" x 14' 5
Sitting room	4.25 x 3.68	14' 0" x 12' 1
Dining room	4.00 x 3.14	13' 2" x 10' 4
Study	3.68 x 2.20	12' 1" x 7' 3

#### First floor

Bedroom 1	3.94 x 3.92	12' 11" x 12' 10"
Bedroom 2	4.61 x 3.14	15' 2" x 10' 4"
Bedroom 3	3.67 x 3.35	12' 1" x 11' 0"
Bedroom 4	3.67 x 3.10	12' 1" × 10' 2"

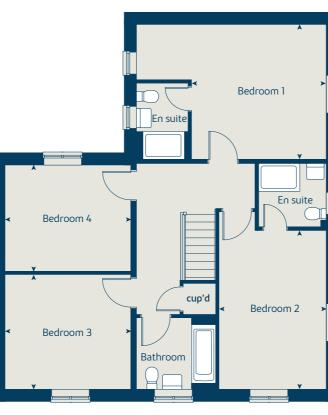
The Ash | WM406 CMARS |
This floorplan has been produced for illustrative purposes only. Room sizes shown are between arrow points as indicated on plan. The dimensions have tolerances of + or -50mm and should not be used other than for general guidance. If specific dimensions are required, enquiries should be made to the sales consultant.

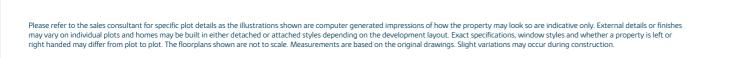
fridge freezer	ffzr	double oven	ovn
cupboard	cup'd	hob	h
hot water cylinder	cyl	dishwasher space	ds
measuring points	< ≻	washing machine space	WS

#### Ground floor



#### First floor







## The Aspen

4 bedroom home

#### Floor area

127 sq. m 1369 sq. ft

Ground floor	metres	feet / inches
Kitchen / family / dining area	7.77 x 3.37	25' 6" x 11' 0"
Sitting room	5.04 x 3.39	16' 6" x 11' 1"
Study	2.01 x 2.01	6' 7" x 6' 7"

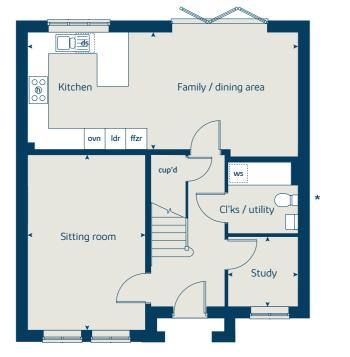
#### First floor

Bedroom 1	4.52 x 3.82	14' 10" x 12' 6"
Bedroom 2	3.87 x 3.11	12' 8" x 10' 2"
Bedroom 3	4.07 x 2.45	13' 4" x 8' 0"
Bedroom 4	3.61 x 2.45	11' 10" x 8' 0"

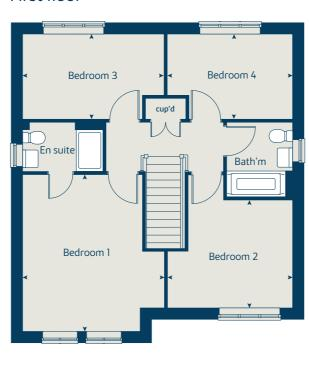
The Aspen | X414 CMARS |
This floorplan has been produced for illustrative purposes only. Room sizes shown are between arrow points as indicated on plan. The dimensions have tolerances of + or -50mm and should not be used other than for general guidance. If specific dimensions are required, enquiries should be made to the sales consultant.

cupboard	cup'd	oven	ovn
fridge freezer	ffzr	hob	h
larder	ldr	washing machine space	ws
measuring points	< ≻	dishwasher space	ds

#### Ground floor



#### First floor





<sup>\*</sup> Cloakroom / utility window applies to plots 18 and 61 only. Please see sales consultant for further details.

## The Chestnut

4 bedroom home

#### Floor area

126 sq. m 1360 sq. ft

Ground floor	metres	feet / inches
Kitchen	3.91 x 3.04	12' 10" x 10' 0"
Dining / family area	4.60 x 2.97	15' 1" x 9' 9"
Sitting room	4.98 x 3.41	16' 4" x 11' 2"
Study	3.41 x 1.83	11' 2" x 5' 11"

#### First floor

Bedroom 1	4.48 x 3.25	14' 8" x 10' 8"
Bedroom 2	3.44 x 3.37	11' 3" x 11' 1"
Bedroom 3	3.42 x 2.31	11' 3" x 7' 7"
Bedroom 4	3.21 x 2.35	10' 6" x 7' 9"

#### The Chestnut | X413 CMARS |

This floorplan has been produced for illustrative purposes only. Room sizes shown are between arrow points as indicated on plan. The dimensions have tolerances of + or -50mm and should not be used other than for general guidance. If specific dimensions are required, enquiries should be made to the sales consultant.

ovn	oven	cup'd	cupboard
h	hob	ffzr	fridge freezer
ws	washing machine space	ldr	larder
ds	dishwasher space	< ≻	measuring points

#### First floor



#### Ground floor





<sup>\*</sup> Please note that plots 8 and 154 include an additional rear door onto driveway. Please see sales consultant for further details.

## The Beech

3 bedroom home

#### Floor area

106 sq. m 1146 sq. ft

Ground floor	metres	feet / inches
Kitchen / dining room	4.74 x 2.91	15' 7" x 9' 7"
Sitting room	4.00 x 3.72	13' 2" x 12' 3"

#### First floor

Bedroom 2	4.74 x 2.62	15' 7" x 8' 7"
Bedroom 3	3.39 x 2.50	11' 2" x 8' 2"

#### Second floor

Bedroom 1	3.62 x 3.45	11' 11" x 11' 4"
Redroom 1*	4 68 x 3 62	15' 4" × 11' 11"

#### The Beech | X309 01 CMARS |

This floorplan has been produced for illustrative purposes only. Room sizes shown are between arrow points as indicated on plan. The dimensions have tolerances of + or -50mm and should not be used other than for general guidance. If specific dimensions are required, enquiries should be made to the sales consultant.

fridge freezer space	ffzs	oven	ovn
cupboard	cup'd	hob	h
measuring points	< ≻	dishwasher space	ds
		washing machine space	ws

#### Second floor







Ground floor

Kitchen / dining room

Sitting room

First floor

Bedroom 2



Please refer to the sales consultant for specific plot details as the illustrations shown are computer generated impressions of how the property may look so are indicative only. External details or finishes may vary on individual plots and homes may be built in either detached or attached styles depending on the development layout. Exact specifications, window styles and whether a property is left or right handed may differ from plot to plot. The floorplans shown are not to scale. Measurements are based on the original drawings. Slight variations may occur during construction.

Bedroom 3



## The Cypress

3 bedroom home

#### Floor area

103 sq. m 1108 sq. ft

Ground floor	metres	feet / inches
Kitchen / dining area	5.53 x 3.13	18' 2" x 10' 3"
Sitting room	4.41 x 3.40	14' 6" x 11' 2"

#### First floor

Bedroom 1	4.10 x 3.28	13' 6" x 10' 9"
Bedroom 2	3.28 x 2.83	10' 9" x 9' 3"
Bedroom 3	3.52 x 2.16	11' 7" x 7' 1"

#### The Cypress | X308 (F) 01 CMARS |

This floorplan has been produced for illustrative purposes only. Room sizes shown are between arrow points as indicated on plan. The dimensions have tolerances of + or -50mm and should not be used other than for general guidance. If specific dimensions are required, enquiries should be made to the sales consultant.

fridge freezer space	ffzs	oven	ovn
cupboard	cup'd	hob	h
measuring points	< ≻	dishwasher space	ds
		washing machine space	WS



#### First floor





Please note that selected plots include an additional right side elevation window. Please see sales consultant for further details.



## The Spruce

3 bedroom home

#### Floor area

103 sq. m 1108 sq. ft

Ground floor	metres	feet / inches
Kitchen	3.16 x 3.13	10' 5" x 10' 3"
Dining area	3.15 x 2.37	10' 4" x 7' 9"
Sitting room	5.53 x 3.32	18' 2" x 10' 11"

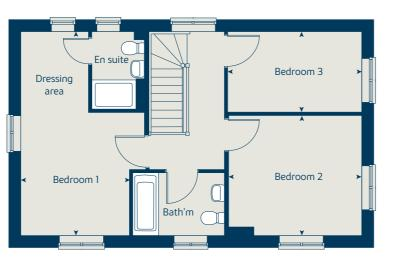
#### First floor

Bedroom 1	5.53 x 2.94	18' 2" x 9' 8"
Bedroom 2	3.60 x 3.27	11' 10" x 10' 9"
Bedroom 3	3.55 x 2.17	11' 8" x 7' 2"

The Spruce | X307 (IF) 01 CMARS |
This floorplan has been produced for illustrative purposes only.
Room sizes shown are between arrow points as indicated on plan. The dimensions have tolerances of + or -50mm and should not be used other than for general guidance. If specific dimensions are required, enquiries should be made to the sales consultant.

fridge freezer space	ffzs	oven	ovn
cupboard	cup'd	hob	h
measuring points	< ≻	dishwasher space	ds
		washing machine space	WS

#### First floor



#### Ground floor





### The Rowan

3 bedroom home

#### Floor area

**87** sq. m **932** sq. ft

Ground floor	metres	feet / inches
Kitchen	2.85 x 2.46	9' 4" x 8' 1"
Sitting / dining room	5.49 x 5.19	18' 0" x 17' 0"

#### First floor

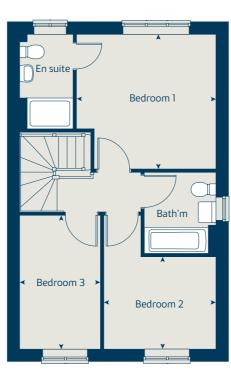
Bedroom 1	3.69 x 3.57	12' 1" x 11' 8"
Bedroom 2	2.98 x 2.43	9' 9" x 8' 0"
Bedroom 3	3.54 x 2.13	11' 7" × 7' 0"

The Rowan | X306 01 CMARS |
This floorplan has been produced for illustrative purposes only. Room sizes shown are between arrow points as indicated on plan. The dimensions have tolerances of + or -50mm and should not be used other than for general guidance. If specific dimensions are required, enquiries should be made to the sales consultant.

fridge freezer space	ffzs	oven	ovn
cupboard	cup'd	hob	h
measuring points	< ≻	dishwasher space	ds
		washing machine space	WS



#### First floor





<sup>\*</sup> Please note that plots 103 and 104 include an additional side elevation cloakroom window. Please see sales consultant for further details.

## The Hawthorn

2 bedroom home

#### Floor area

63 sq. m 679 sq. ft

Ground floor	metres	feet / inches
Kitchen	3.78 x 2.87	12' 5" x 9' 5"
Sitting / dining area	4.07 x 4.00	13′ 4″ x 13′ 1″

#### First floor

Bedroom 1	4.11 x 2.72	13' 5" x 8' 11"
Redroom 2	4 11 v 2 85	13' 5" v 9' 4"

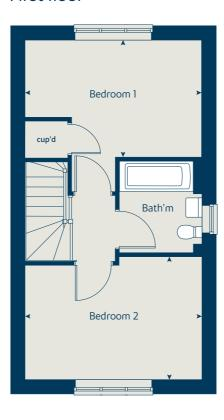
The Hawthorn | X203 01 CMARS |
This floorplan has been produced for illustrative purposes only.
Room sizes shown are between arrow points as indicated on plan. The dimensions have tolerances of + or -50mm and should not be used other than for general guidance. If specific dimensions are required, enquiries should be made to the sales consultant.

fridge freezer space	ffzs	oven	ovn
cupboard	cup'd	hob	h
measuring points	< ≻	dishwasher space	ds
		washing machine space	WS

## Ground floor Sitting / dining area

Kitchen

#### First floor







# Enhance and personalise your new home with upgrades and extras from our **Select** range

On top of the unique specification at Fernleigh Park, you can also use the Bovis Homes Select brochure to add even more finishing touches to your property and personalise your new home even more.

From upgrading your bathrooms with stunning ceramics, or adding smooth sliding wardrobes to your master bedroom, there are a wide range of additional options and choices available.

We also have a range of flooring for you to choose from that includes luxurious carpets, stylish Karndean, ceramics and vinyl. There's also a choice of branded appliances for your kitchen as well as lighting and electrical upgrades. The availability of items is subject to the stage of build and house type, but our sales consultants will be happy to provide guidance so you can tailor your new home however you choose.

Pick up a **Select** brochure from your sales consultant today to find an extensive list of items available. Such as:

- · Quartz kitchen worktops
- · Premium appliance packages
- Flooring
- · Built-in Symphony wardrobes
- $\cdot$  Premium tiling in main bathroom and en suite

## A home designed with you in mind

We are constantly reviewing our houses and ensuring they are everything that our customers want in a home. That's why we are proud to have developed and launched our new range of homes.

These homes have been created to embrace modern design and styling, whilst retaining the classic architectural traditions on which Bovis Homes has built its heritage and brand since 1885.

An integral part of the design process for our new range of homes was to ensure they have a real wow factor and eye-catching kerb appeal. From designing external elevations to create attractive street scenes through to maximising the flow and size of the rooms, the homes include a variety of features to capture the attention.

The size, positioning and number of windows in our new collection have created bright and airy homes, this mixed in with the higher ceilings gives your property a spacious feel.

The flow and layout of the new homes has been a key consideration to accommodate today's lifestyles, with a focus on future living. With the kitchen at the heart of the home, impressive family spaces have been included to create spacious, sociable living areas, while attention to master bedrooms and en suites has given the homes added desirability.

### Fernleigh Park

Campden Road, Long Marston, Warwickshire CV37 8LL



## From Stratford-upon-Avon

- Take the A3400 heading south
- At the Waitrose roundabout, turn right onto Clifford Lane heading towards Broadway and Long Marston Airfield
- After 4 miles turn right into Fernleigh Park

#### From Mickleton

- Take the B4632 heading north
- After half a mile turn right to stay on the B4632 (Campden Road)
- After 2.5 miles turn left into Fernleigh Park





When you have finished with this brochure please recycle it.

Every care has been taken in the preparation of this brochure. Bovis Homes operates a programme of continuous product development. Features, internal and external, may vary from time to time and may differ from those shown in this brochure. The development layout, landscaping and tenure of all dwellings may be subject to change throughout the course of the development.

Computer generated images, maps, photography, and imagery are intended for illustrative purposes.

Features, designs, materials, and visual depictions must be treated as general guidance only. Please speak to a sales consultant for details of specific homes.

#### Vistry South Central Midlands region

Bromwich Court, Highway Point, Gorsey Lane, Coleshill, Warwickshire B46 1JU. Telephone: 01675 437 000

Produced by the Vistry Group Design Studio.

CMARS DS09745 / 03.24



