

Lunar Park Cambourne

A taste of local life



Lunar Park Cambourne





West Cambourne

Cambridgeshire



The West Cambourne masterplan provides a holistically designed sustainable 2,350 home extension to Cambourne, built between 2008 and 2018 and now an established community.

West Cambourne will benefit from two new primary schools, an extension to the secondary school, local shops, business parks, play spaces, sports pitches, and a community centre, allotments, an extensive network of new woodlands, lakes wetlands, grasslands and nature areas. Your search ends here!







Welcome to Lunar Park

This impressive new development, is part of the exciting West Cambourne community that will bring you an array of retail, leisure, school and sports facilities and is less than a 30-minute drive from Cambridge.

Choose from a selection of brand new homes with many benefits included as standard. If you're looking for a fresh start in a fantastic new home with great facilities on the doorstep, your search ends here!

Getting around

Lunar Park is only 1 mile from the A428 for Cambridge 13 miles away, from where you can pick up the M11 for London and Essex. Head west on the A428 for St Neots and the A1. St Neots Railway Station runs regular services to London taking about an hour and to Gatwick Airport, a 2-hour journey. The airports of Stanstead and Luton are both approximately 38 miles away, a drive of less than an hour.

A trip to the shops

There's a Co-op supermarket just 2 minutes' drive away in Lower Cambourne and in Cambourne village centre itself, you'll find a range of shops including a Morrisons supermarket, a chemist's, a pet shop, discount store and coffee shop. Hop on one of the regular buses to Cambridge and peruse its variety of independent boutiques, its 7-daya-week market, and visit one, or all, of its three fabulous shopping centres, where you'll find many leading brands.

Taking time out

West Cambourne will have its own purpose-built facilities including a community centre, sports pitches, play areas

and allotments, plus retail and business opportunities. In the meantime, in Cambourne you've takeaways, the Monkfield Arms pub and a Thai restaurant in Caxton. Cambourne Community Centre hosts many classes and events and there's a Fitness and Sports Centre and a skate park. Its sports pavilion is home to cricket, rugby and football clubs and there's a bowling club, and tennis courts. Enjoy peace and tranquillity at Cambourne Nature Reserve with its lakes, wildfowl, woodland, community orchard and array of wildlife. The Eco Park is great for children and has a free Trim Trail. For theatre, museums, cinema, live music and of course punting on the River Cam, visit Cambridge. Education Lunar Park will have 2 new primary schools, and there's

already Cambourne Pre-School for 2 to 5-year-olds. Local schools taking 5 to 10-year-olds in Great Cambourne, include Monkfield Park Primary School; Jeavons Wood Primary and the Vine Inter-Church Primary Schools. In Cambourne there's the Hardwick and Cambourne Community Primary. For pupils aged 11 to 16, Cambourne Village College, is an academy with an 'outstanding' Ofstedrating. It also offers adult education and its facilities are used by many community groups. For 16 - 18s Comberton Sixth Form is only 10 miles away and in Cambridge there's further choice, including Hills Road Sixth Form College and Long Road Sixth Form.

Lunar Park West Cambourne, Cambridgeshire CB23 6LN

From A1 South

- On Great North Road take the slip road to A428 Cambridge
- Take the 3rd exit at the roundabout to A428
- In 8 miles take the 3rd exit at the roundabout to Caxton
- At the next roundabout take the first exit.
- Lunar Park can be found on the right hand side

From A1 North

- Take the slip road to A14 Cambridge
- At J23 take the A1198 and head right towards Royston
- Continue straight following Ermine Street for 5 miles, continuing straight towards Caxton
- At the next roundabout take the first exit
- Lunar Park can be found on the right hand side

From Cambridge / M11

- Take the A1303 west from Cambridge or J13 from M11
- Continue straight onto A428 to Bedford
- In 4 miles turn left at the roundabout to A1198 Royston
- At the next roundabout take the first exit
- Lunar Park can be found on the right hand side



Streetscenes shown have been produced for illustrative purposes only, please check the details of the homes you are interested in with the sales consultant.

Bovis Homes Limited, Northern Home Counties region Building 7, Caldecotte Lake Business Park, Milton Keynes, Buckinghamshire MK7 8JU. Telephone: 01908 088 500

Produced by the Vistry Group Design Studio. When you have finished with this leaflet please recycle it

MCAMJ GD59248 / 06.21





Lunar Park West Cambourne

Development plan



Lunar Park West Cambourne



5 bedroom home



LUNAR Park West Cambourne, Cambridgeshire CB23 6LN

From A1 South

- On Great North Road take the slip road to A428 Cambridge
- Take the 3rd exit at the roundabout to A428
- In 8 miles take the 3rd exit at the roundabout to Caxton
- At the next roundabout take the first exit.
- Lunar Park can be found on the right hand side

From A1 North

- Take the slip road to A14 Cambridge
- At J23 take the A1198 and head right towards Royston
- Continue straight following Ermine Street for 5 miles, continuing straight towards Caxton
- At the next roundabout take the first exit
- Lunar Park can be found on the right hand side

From Cambridge / M11

- Take the A1303 west from Cambridge or J13 from M11
- Continue straight onto A428 to Bedford
- In 4 miles turn left at the roundabout to A1198 Royston
- At the next roundabout take the first exit
- Lunar Park can be found on the right hand side



This plan has been produced for home identification purposes only and may be subject to change. Please check the details of your chosen plot and house type with the sales consultant. Development layout plan correct at time of going to print.

Bovis Homes Limited, Northern Home Counties region Building 7, Caldecotte Lake Business Park, Milton Keynes, Buckinghamshire MK7 8JU. Telephone: 01908 088 500

Produced by the Vistry Group Design Studio. When you have finished with this leaflet please recycle it.

, MCAMW DS07582 / 09.23





Lunar Park West Cambourne

Specification



Lunar Park West Cambourne

Use this guide to see what features are included in your new home. Your sales consultant will be happy to discuss the Select range of extras available.



2 bedrooi Swansley

Doors and Windows	2 bedroom	Swansley Court	Elowen Place	Cassia Place	The Olivia	The Aveline	The Aveline II	3 bedroom	The Magnolia	The Hazel	The Spruce II	The Cypress	The Poplar	4 bedroom	The Willow	The Chestnut	The Chestnut II	The Aspen	5 bedroom	The Birch
Front door with multi-point security locking system and security chain		•]	•			•			•					•
PVCu double glazing to windows		•	•	•	•	•	•		•			•	•		•	•	•	•		•
Double glazed PVCu French doors		•	•	•					•	•	•	•	•							
Double glazed powder-coated aluminium bi-fold doors															•	•	•	•		•
White painted internal doors with chrome lever handles		•	•	•	•	•	•		•	•	•	•	•		•	•	•	•		•
Paving outside French / bi-fold door (where applicable)									•			•	•		•	•	•			•
General								1						l					L	
White painted walls and smooth white ceilings		•			•	•	•		•		•	•	•		•	•	•			•
Multi-media point in sitting room		•	•	•	•	•	•		•	•	•	•	•		•	•	•	•		•
Combined usb / double sockets in kitchen and bedroom 1		•	•	•	•	•	•		•	•	•	•	•		•	•	•	•		•
Master telephone socket (and to study where applicable)		•	•	•	•	•	•		•	•	•	•	•		•	•	•	•		•
Gas central heating with wall mounted combi-boiler, programme selector and room thermostat/s		•	•	•	•	•	•		•	-	•	•	•		•	•	•	•		
Gas central heating with wall mounted boiler and separate hot water cylinder, programme selector and room thermostat/s								-												•
Thermostatic valve to all radiators (with the exception of rooms with separate thermostat control)		•	•	•	•	•	•		•	•	•	•	•		•	•	•	•		•
Audio door entry system with telephone handset		•	•	•																
Porch light to front door					•	•	•		-			•	•		•	•	•			•
Mains wired smoke detectors with battery back-up		•	•	•	•	•	•		•			•	•		•	•	•	•		•
Fitted external tap									•	•		•	•		•	•	•	•		•
Power and lighting to 'on plot' garage (where applicable)								1	•	•	•	•	•		•	•	•	•		•
Landscaped front garden (where applicable)									•	•	•	•	•		•	•	•	•		•
NHBC Buildmark cover		•	•	•	•	•	•	1	•		•	•	•		•	•	•	•		•
First two years' customer service support from Bovis Homes		•	•	•	•	-	•		•	•	•	•	•		•	•	-	•		•

Fitted	as	standard	_	included	in	the property	
incea	us	Standard		included		the property	

Fitted as standard - included in the property
 Subject to stage of construction and the range of choice available. Please see a sales consultant for details

The Birch ansley (he Popla h

Choice of fitted kitchen (doors and worktop/s) *	-	•	•	•	•	•	•	-	•	•	•	-	•	•	-		•
Stainless steel sink and drainer (single bowl) with mixer tap	•	•	•	•	•	•											
Stainless steel sink and drainer (single and a half bowl) with mixer tap							•	•	•	•	•	•	•	•	•	1	•
Stainless steel sink and drainer (single bowl) with mixer tap in utility									•	•							•
4 burner hob with built-in single under oven, stainless steel splashback and chimney hood	•	•	•	-	•	•	•	•	•	•	•						
5 burner hob with built-in double high level oven, glass splashback and chimney hood												•	•	•	•		
Bosch 5 burner hob with built-in double high level oven, glass splashback and stainless steel pyramid chimney hood																	•
LED under-unit lighting																	•
Space for fridge freezer	-	•	•	•	•	•	•	•	•	-	•						
Integrated 50 / 50 fridge freezer												•	•	•	•		-
Space for integrated dishwasher with plumbing and electrics	•	•	•	•			•	•	•	•	•	•	•	•	•		
Integrated dishwasher																	•
Space for washing machine with plumbing and electrics in kitchen or utility	•	•	•	•	•	•	•	•	-	•	•	•	•	•	•		•
Bathrooms and en suite(s)																	
Ideal Standard contemporary white sanitary ware suite	•	•	•	•	•	•	•	•	•	-	•	•	•	•	-		•
Handheld hair wash attachment over bath	•	•	•	•			•	•	•	•	•	•	•	•	•		•
Thermostatic shower with low profile shower tray and glass enclosure	•	•	•	•			•	•	•	•	•	•	•	•	•		•
Thermostatic shower over bath with screen					•	•											
Choice of Porcelanosa wall tiling (splashback to basins, half-height over bath, and full-height to shower cubicle)*	•	•	•	•			•	•	•	•	•	•	•	•	•		
Choice of Porcelanosa wall tiling (splashback to basins, full-height over bath)*					•	•											
Choice of Porcelanosa wall tiling (half-height to walls with fitted sanitary ware, half-height over bath/s, and full-height to shower cubicle/s)*																	•
Chrome towel warmer in bathroom and en suite/s (where applicable)												•	•	•	•		•
Bedrooms																_	
En suite to bedroom 1	-	•	•	•			•	•	•	•	•	•	•	•	•		•
																. 1	_

Kitchen





So much choice...

Part of the excitement of buying a new home is the thrill of being the first person to live in the property and having a brand new contemporary kitchen and modern bathroom. Our premium brand partners ensure that all of our fixtures and fittings comply with the latest Government building regulations and only branded appliances are installed in your new home.

Once you know what specification comes included, you'll have a choice from our specially selected tiles for your kitchen and bathrooms, as well as kitchen worktops and cupboard doors. You can then use the Bovis Homes **Select** brochure to add the finishing touches to your home to make it extra special for you!

From personalising your bathrooms with stunning ceramics, or adding smooth sliding wardrobes to your master bedroom, there are a wide range of additional options and upgrades available.

The availability of items is subject to the stage of build, and can vary by development and house type. Our sales consultants will be happy to provide guidance.







The specification shown in this leaflet is correct at the time of going to press. Bovis Homes is continually reviewing and updating the specification on all housetypes and therefore reserves the right to change specification details. Photographs depict a typical Bovis Homes interior and may include optional upgrades. For full details regarding current specification and finishes, for the plots you are interested in, please refer to our sales consultant.

Produced by the Vistry Group Design Studio.

When you have finished with this leaflet please recycle it.

MCAMJ DS08361 / 12.23





Elowen Place Lunar Park

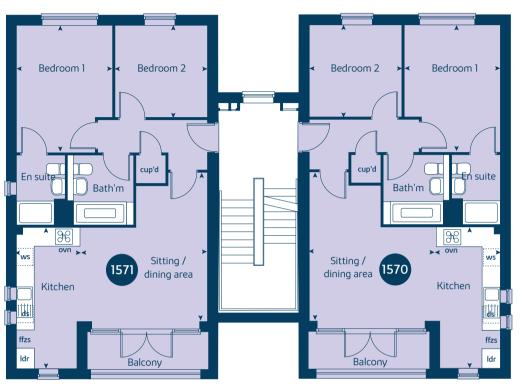
2 bedroom apartments



Elowen Place

2 bedroom apartments

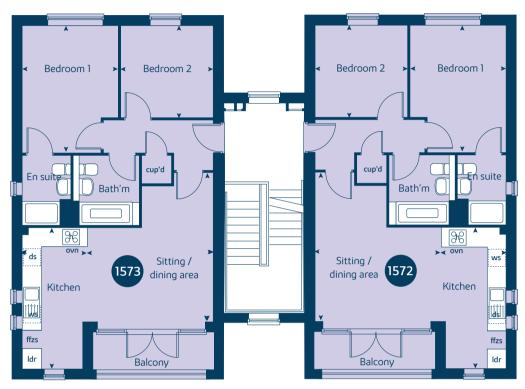
First floor



Ground floor



Second floor



Kitch Bedr Bedr

Elor This Roo The used requ

> h ws ds

	metres	feet / inches
chen / sitting / dining area	6.09 x 4.78	20' 0" x 15' 8"
Iroom 1	4.04 x 3.05	13' 3" x 10' 0"
Iroom 2	2.94 x 2.91	9' 8" x 9' 7"

Elowen Place | MCAMJ |

This floorplan has been produced for illustrative purposes only. Room sizes shown are between arrow points as indicated on plan. The dimensions have tolerances of + or -50mm and should not be used other than for general guidance. If specific dimensions are required, enquiries should be made to the sales consultant.

fridge freezer space	ffzs	oven
larder	ldr	hob
cupboard	cup'd	washing machine space
measuring points	< >	dishwasher space

Use this guide to see what features are included in your new home. Your sales consultant will be happy to discuss the **Select** range of extras available.

Kitchen

- Choice of Standard fitted kitchen (doors and worktops)*
- Integrated oven, hob and hood

Bathroom and en suite

- Ideal Standard contemporary white Concept Air sanitary ware
- Choice of standard Porcelanosa wall tiling (splashback, 450mm over bath, and full-height to shower cubicle)*
- Chrome bezel LED bulkhead

Doors and Windows

- Front door with multi-point security locking system and security chain
- PVCu double glazing to windows
- White painted internal doors with chrome lever handles

General

- White painted walls and smooth white ceilings
- Combined usb / double sockets in kitchen and bedroom 1
- Multi-media plate in sitting room
- TV point to bedroom 1
- Master telephone socket
- Gas central heating with wall mounted combi-boiler, programme selector and room thermostat(s)
- Thermostatic valves to all radiators (with the exception of rooms with separate thermostat control)
- Mains wired smoke detectors with battery back-up
- NHBC Buildmark cover
- First two years' customer service support from Bovis Homes

* Subject to stage of construction







The specification shown in this leaflet is correct at the time of going to press. Bovis Homes is continually reviewing and updating the specification on all housetypes and therefore reserves the right to change specification details. Photographs depict a typical Bovis Homes interior and may include optional upgrades. For full details regarding current specification and finishes, for the plots you are interested in, please refer to our sales consultant.

This leaflet has been produced for illustrative purposes only. The apartment building shown (including its position) is a computer generated artists impression. Any surrounding areas, landscaping, roads, footpaths, driveways, walls, fences, trees, bushes and other details shown in this illustration are merely to create an impression. Please refer to the sales consultant for details of individual apartments. Please see the development layout plan for details of the apartment location and proximity to other houses.

Produced by the Vistry Group Design Studio.

When you have finished with this leaflet please recycle it.

MCAMJ DS06438 / 09.23





The Hazel 3 bedroom home



The Hazel

3 bedroom home

Ground floor	metres	feet / inches
Kitchen / dining room	5.19 x 2.99	17' 0" x 9' 9"
Sitting room	4.17 x 3.66	13' 8" x 12' 0"

First floor

Bedroom 1	3.54 x 3.27	11' 7" x 10' 9"
Bedroom 2	2.93 x 2.71	9' 8" x 8' 11"
Bedroom 3	3.41 x 2.14	11' 3" x 7' 0"

The Hazel | X305 V1;V2;V3 MCAMJ |

This floorplan has been produced for illustrative purposes only. Room sizes shown are between arrow points as indicated on plan. The dimensions have tolerances of + or -50mm and should not be used other than for general guidance. If specific dimensions are required, enquiries should be made to the sales consultant.

- * Window applies to plots 1576, 1577, 1593, 1594, 1652 and 1653 only. Please see sales consultant for further details.
- ** Window applies to plots plots 1576, 1577, 1593, 1594, 1652, 1653, 1678 and 1679 only. Please see sales consultant for further details.

ovn	oven	ffzs	fridge freezer space
h	hob	cup'd	cupboard
ds	dishwasher space	< >	measuring points
WS	washing machine space		

Please refer to the sales consultant for specific plot details as the illustrations shown are computer generated impressions of how the property may look so are indicative only. External details or finishes may vary on individual plots and homes may be built in either detached or attached styles depending on the development layout. Exact specifications, window styles and whether a property is left or right handed may differ from plot to plot.

The floorplans shown are not to scale. Measurements are based on the original drawings. Slight variations may occur during construction.

Please note that window provision, size and position may vary. Please ask the sales consultant for details of your chosen plot.

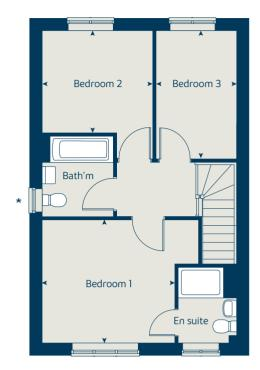
Produced by the Vistry Group Design Studio.

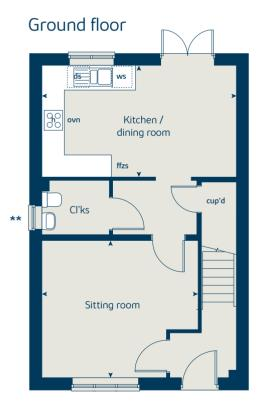
When you have finished with this leaflet please recycle it.

MCAMJ DS03831 / 10.22

Bovis Homes

First floor







The Cypress 3 bedroom home

Bovis Homes

The Cypress 3 bedroom home

Ground floor	metres	feet / inches
Kitchen / dining area	5.52 x 3.12	18' 1" x 10' 2"
Sitting room	4.33 x 3.40	14' 2" x 11' 1"

First floor

Bedroom 1	4.09 x 3.28	13' 5" x 10' 9"
Bedroom 2	3.28 x 2.82	10' 9" x 9' 3"
Bedroom 3	3.54 x 2.16	11' 7" x 7' 1"

The Cypress | X308 (IF) 01 MCAMJ |

This floorplan has been produced for illustrative purposes only. Room sizes shown are between arrow points as indicated on plan. The dimensions have tolerances of + or -50mm and should not be used other than for general guidance. If specific dimensions are required, enquiries should be made to the sales consultant.

 Alternative layout to plot 1574 only. Please see sales consultant for further details.

ovn	oven	ffzs	fridge freezer space
h	hob	cup'd	cupboard
ds	dishwasher space	< >	measuring points
WS	washing machine space		

Please refer to the sales consultant for specific plot details as the illustrations shown are computer generated impressions of how the property may look so are indicative only. External details or finishes may vary on individual plots and homes may be built in either detached or attached styles depending on the development layout. Exact specifications, window styles and whether a property is left or right handed may differ from plot to plot.

The floorplans shown are not to scale. Measurements are based on the original drawings. Slight variations may occur during construction.

Please note that window provision, size and position may vary. Please ask the sales consultant for details of your chosen plot.

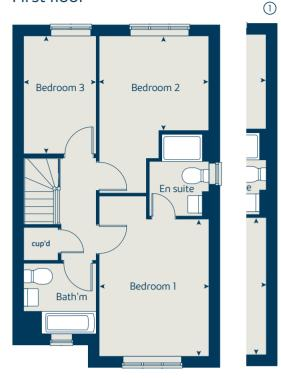
Produced by the Bovis Homes Graphic Design Department.

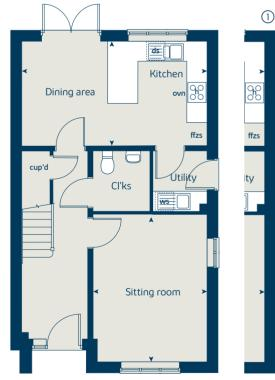
When you have finished with this leaflet please recycle it.

MCAMJ GD61770 / 10.21

Bovis Homes

First floor







The Willow 4 bedroom home



The Willow

4 bedroom home

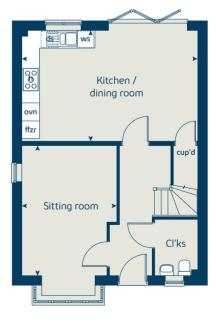
Second floor



First floor



Ground floor



 Ground floor
 metres
 feet / inches

 Kitchen / dining room
 5.97 x 3.77
 19' 7" x 12' 4"

 Sitting room
 4.42 x 3.21
 14' 6" x 10' 6"

First floor

Bedroom 2	4.87 x 3.31	16' 0" x 10' 10"
Bedroom 3	4.04 x 3.31	13' 3" x 10' 10"
Bedroom 4	2.91 x 2.56	9' 7" x 8' 4"

Second floor

Bedroom 1 4.34 x 3.76 14' 2" x 12' 4"

The Willow | X411 01 Phase 2 MCAMJ |

This floorplan has been produced for illustrative purposes only. Room sizes shown are between arrow points as indicated on plan. The dimensions have tolerances of + or -50mm and should not be used other than for general guidance. If specific dimensions are required, enquiries should be made to the sales consultant.

ovn	oven	ffzr	fridge freezer
h	hob	cup'd	cupboard
ds	dishwasher space	< >	measuring points
WS	washing machine space		

Please refer to the sales consultant for specific plot details as the illustrations shown are computer generated impressions of how the property may look so are indicative only. External details or finishes may vary on individual plots and homes may be built in either detached or attached styles depending on the development layout. Exact specifications, window styles and whether a property is left or right handed may differ from plot to plot.

The floorplans shown are not to scale. Measurements are based on the original drawings. Slight variations may occur during construction.

Please note that window provision, size and position may vary. Please ask the sales consultant for details of your chosen plot.

Produced by the Vistry Group Design Studio.

When you have finished with this leaflet please recycle it.

MCAMJ DS06075 / 05.23





The Chestnut 4 bedroom home

Bovis Homes

The Chestnut 4 bedroom home

Ground floor	metres	feet / inches
Kitchen	3.88 x 3.04	12' 9" x 10' 0"
Dining / family area	4.59 x 3.03	15' 1" x 9' 11"
Sitting room	4.95 x 3.40	16' 3" x 11' 2"
Study	3.40 x 1.80	11' 2" x 5' 11"

First floor

Bedroom 1	4.46 x 3.06	14' 8" x 10' 1"
Bedroom 2	3.42 x 3.35	11' 3" x 11' 0"
Bedroom 3	3.41 x 2.29	11' 2" x 7' 6"
Bedroom 4	3.19 x 2.51	10' 6" x 8' 3"

The Chestnut | X413 V2 & V3 MCAMJ |

This floorplan has been produced for illustrative purposes only. Room sizes shown are between arrow points as indicated on plan. The dimensions have tolerances of + or -50mm and should not be used other than for general guidance. If specific dimensions are required, enquiries should be made to the sales consultant.

- ① Alternative layout applies to plot 1704 only. Please see sales consultant for further details.
- Window to selected plots only. Please see sales consultant for further details.

larder	ldr	oven	ovn
fridge freezer	ffzr	hob	h
cupboard	cup'd	dishwasher space	ds
measuring points	< >	washing machine space	ws

Please refer to the sales consultant for specific plot details as the illustrations shown are computer generated impressions of how the property may look so are indicative only. External details or finishes may vary on individual plots and homes may be built in either detached or attached styles depending on the development layout. Exact specifications, window styles and whether a property is left or right handed may differ from plot to plot.

The floorplans shown are not to scale. Measurements are based on the original drawings. Slight variations may occur during construction.

Please note that window provision, size and position may vary. Please ask the sales consultant for details of your chosen plot.

Produced by the Vistry Group Design Studio.

When you have finished with this leaflet please recycle it.

MCAMJ DS06075 / 05.23

Bovis Homes

First floor







The Aspen 4 bedroom home

Bovis Homes

The Aspen 4 bedroom home

Ground floor	metres	feet / inches
Kitchen / dining area	7.77 x 3.37	25' 6" x 11' 0"
Sitting room	5.04 x 3.39	16' 6" x 11' 1"
Study	2.01 x 2.01	6' 7" x 6' 7"

First floor

4.50 x 3.80	14' 9" x 12' 6"
3.86 x 3.09	12' 8" x 10' 2"
4.06 x 2.41	13' 4" x 7' 11"
3.61 x 2.45	11' 10" x 8' 0"
	3.86 x 3.09 4.06 x 2.41

The Aspen | X414 (IF) 01 MCAMJ |

This floorplan has been produced for illustrative purposes only. Room sizes shown are between arrow points as indicated on plan. The dimensions have tolerances of + or -50mm and should not be used other than for general guidance. If specific dimensions are required, enquiries should be made to the sales consultant.

- Window to selected plots only. Please see sales consultant for further details.
- ** Window applies to plot 1620 only. Please see sales consultant for further details.

ovn	oven	ffzr	fridge freezer
h	hob	cup'd	cupboard
ds	dishwasher space	< >	measuring points
WS	washing machine space		

Please refer to the sales consultant for specific plot details as the illustrations shown are computer generated impressions of how the property may look so are indicative only. External details or finishes may vary on individual plots and homes may be built in either detached or attached styles depending on the development layout. Exact specifications, window styles and whether a property is left or right handed may differ from plot to plot.

The floorplans shown are not to scale. Measurements are based on the original drawings. Slight variations may occur during construction.

Please note that window provision, size and position may vary. Please ask the sales consultant for details of your chosen plot.

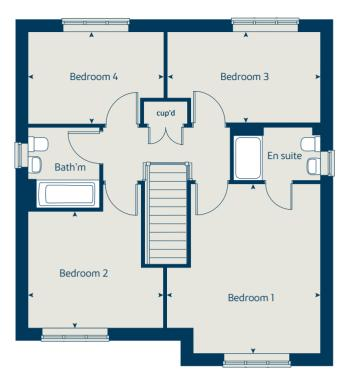
Produced by the Vistry Group Design Studio.

When you have finished with this leaflet please recycle it.

MCAMJ DS06075 / 05.23

Bovis Homes

First floor







The Willow II 4 bedroom home

Bovis Homes

The Willow II 4 bedroom home

Ground floor	metres	feet / inches
Kitchen / dining room	5.97 x 3.77	19' 7" x 12' 4"
Sitting room	4.42 x 3.21	14' 6" x 10' 6"

First floor

Bedroom 2	4.87 x 3.31	16' 0" x 10' 10"
Bedroom 3	4.04 x 3.31	13' 3" x 10' 10"
Bedroom 4	2.91 x 2.56	9' 7" x 8' 4"

Second floor

Bedroom 1 4.34 x 3.76 14' 2" x 12' 4"

The Willow II | X411 01 Phase 2 MCAMJ |

This floorplan has been produced for illustrative purposes only. Room sizes shown are between arrow points as indicated on plan. The dimensions have tolerances of + or -50mm and should not be used other than for general guidance. If specific dimensions are required, enquiries should be made to the sales consultant.

ovn	oven	ffzr	fridge freezer
h	hob	cup'd	cupboard
ds	dishwasher space	* >	measuring points
WS	washing machine space		

Please refer to the sales consultant for specific plot details as the illustrations shown are computer generated impressions of how the property may look so are indicative only. External details or finishes may vary on individual plots and homes may be built in either detached or attached styles depending on the development layout. Exact specifications, window styles and whether a property is left or right handed may differ from plot to plot.

The floorplans shown are not to scale. Measurements are based on the original drawings. Slight variations may occur during construction.

Please note that window provision, size and position may vary. Please ask the sales consultant for details of your chosen plot.

Produced by the Vistry Group Design Studio.

When you have finished with this leaflet please recycle it.

MCAMJ DS06075 / 05.23

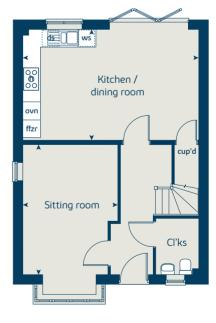
Bovis Homes

Second floor



First floor







The Chestnut II

4 bedroom home



The Chestnut II 4 bedroom home

metres	feet / inches
3.88 x 3.04	12' 9" x 10' 0"
4.59 x 3.03	15' 1" x 9' 11"
4.95 x 3.40	16' 3" x 11' 2"
3.40 x 1.80	11' 2" x 5' 11"
	3.88 x 3.04 4.59 x 3.03 4.95 x 3.40

First floor

Bedroom 1	4.46 x 3.06	14' 8" x 10' 1"
Bedroom 2	3.42 x 3.35	11' 3" x 11' 0"
Bedroom 3	3.41 x 2.29	11' 2" x 7' 6"
Bedroom 4	3.19 x 2.51	10' 6" x 8' 3"

The Chestnut | X413 V1 & V4 MCAMJ |

This floorplan has been produced for illustrative purposes only. Room sizes shown are between arrow points as indicated on plan. The dimensions have tolerances of + or -50mm and should not be used other than for general guidance. If specific dimensions are required, enquiries should be made to the sales consultant.

- ① Alternative layout applies to plot 1693 only. Please see sales consultant for further details.
- * Window omitted to plot 1677 only. Please see sales consultant for further details.
- ** Window omitted to plots 1604, 1646, 1656, 1664, 1677, 1701 and 1723. Please see sales consultant for further details.

larder	ldr	oven	ovn
fridge freezer	ffzr	hob	h
cupboard	cup'd	dishwasher space	ds
measuring points	∢ ≻	washing machine space	ws

Please refer to the sales consultant for specific plot details as the illustrations shown are computer generated impressions of how the property may look so are indicative only. External details or finishes may vary on individual plots and homes may be built in either detached or attached styles depending on the development layout. Exact specifications, window styles and whether a property is left or right handed may differ from plot to plot.

The floorplans shown are not to scale. Measurements are based on the original drawings. Slight variations may occur during construction.

Please note that window provision, size and position may vary. Please ask the sales consultant for details of your chosen plot.

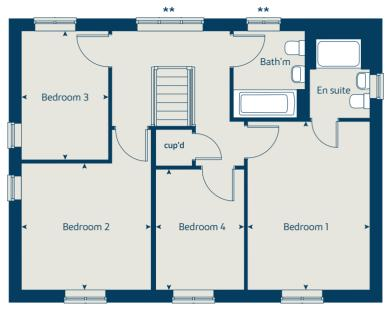
Produced by the Vistry Group Design Studio.

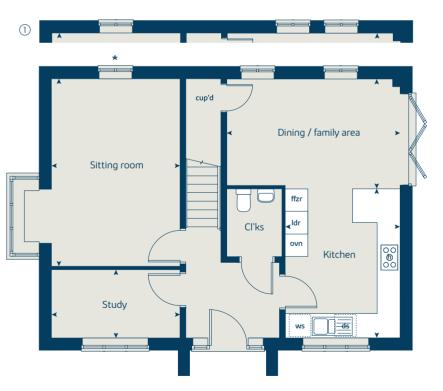
When you have finished with this leaflet please recycle it.

MCAMJ DS06075 / 05.23

Bovis Homes

First floor







The Birch 5 bedroom home



The Birch 5 bedroom home

metres	feet / inches
4.54 x 3.10	14' 11" x 10' 2"
6.07 x 3.52	19' 11" x 11' 7"
4.17 x 3.61	13' 8" x 11' 10"
3.41 x 3.00	11' 2" x 9' 10"
	4.54 x 3.10 6.07 x 3.52 4.17 x 3.61

First floor

Bedroom 1	3.62 x 3.51	11' 10" x 11' 6"
Bedroom 2	3.92 x 2.90	12' 9" x 9' 6"
Bedroom 3	3.06 x 2.74	10' 0" x 9' 0"
Bedroom 4	3.31 x 2.81	10' 10" x 9' 3"
Bedroom 5	2.81 x 2.67	9' 3" x 8' 9"

The Birch | X518 (IF) 01 MCAMJ |

This floorplan has been produced for illustrative purposes only. Room sizes shown are between arrow points as indicated on plan. The dimensions have tolerances of + or -50mm and should not be used other than for general guidance. If specific dimensions are required, enquiries should be made to the sales consultant.

ovn	oven	ldr	larder
h	hob	cyl	hot water cylinder
dw	dishwasher	cup'd	cupboard
ws	washing machine space	< >	measuring points
ffzr	fridge freezer		

Please refer to the sales consultant for specific plot details as the illustrations shown are computer generated impressions of how the property may look so are indicative only. External details or finishes may vary on individual plots and homes may be built in either detached or attached styles depending on the development layout. Exact specifications, window styles and whether a property is left or right handed may differ from plot to plot.

The floorplans shown are not to scale. Measurements are based on the original drawings. Slight variations may occur during construction.

Please note that window provision, size and position may vary. Please ask the sales consultant for details of your chosen plot.

Produced by the Vistry Group Design Studio.

When you have finished with this leaflet please recycle it.

MCAMJ DS09626 / 03.24

Bovis Homes

First floor



