The Skylarks Westoning







The Skylarks Westoning

A taste of local life











Welcome to The Skylarks

This Skylarks is in the ancient village of Westoning, surrounded by rolling Bedfordshire countryside and has easy access to the M1 and nearby rail links to London.

Our range of brand new homes embrace contemporary design, while retaining traditional build quality. They include popular features such as open-plan kitchen/diners, French doors, guest WCs and principal bedrooms with an en suite

Village life in Westoning has plenty to please all ages, with pubs, sports clubs, a recreation ground, children's play park, plus real ale festivals, parish fetes and village hall activities. Westoning has its own post office, butchers and newsagents and in neighbouring Flitwick, less than 2 miles away, you'll find supermarkets, local shops, restaurants and a leisure centre. On the outskirts of the town pretty Manor Park with its woodlands and lake is just a 1 mile away.

The county town of Bedford, 15 miles away and Milton Keynes, 17 miles away, provide an array of entertainment and leisure facilities, including theatres, cinemas, sports venues and the popular Centre:mk indoor shopping mall in Milton Keynes.

So, if you're looking for a stunning new home in a vibrant Bedfordshire village with great commuter links, your search ends here!

If you enjoy scenic wildlife walks and hill hikes with stunning views, Westoning is spoilt for choice. Within 15 minutes you can be at Sharpenhoe Clappers, Barton Hills National Nature Reserve, or Sundon Hills Country Park. The famous Woburn Safari Park and Woburn Abbey Deer Park are both approximately 6 miles away.

The Skylarks is just off the A5120, linking to Junction 12 of the M1, about 2 miles away, or head north on the A6 for Bedford. Rail services to London take about an hour from Flitwick train station, 1.8 miles away or Harlington train station 2.4 miles. Trains also run to Gatwick and Luton Airports.



The Skylarks Westoning MK45 5JD 01525 574517

Cover photograph of Westoning. Not view from the development. The streetscene has been produced for illustrative purposes only. Please check the details of the homes you are interested in with our sales consultant.

Vistry Northern Home Counties region Building 7, Caldecotte Lake Business Park, Milton Keynes, Buckinghamshire MK7 8JU. Telephone: 01908 088 500

Produced by the Vistry Group Design Studio. When you have finished with this leaflet please recycle it.

MWEST DS10378 / 09.24





The Skylarks Westoning

Development plan



The Skylarks Westoning



The Plover - 4 bedroom home

Pre-sold homes

1 & 2 bedroom homes

2 bedroom homes

3 bedroom homes

4 bedroom homes

bin collection point b

ss substation



Vistry Northern Home Counties region Building 7, Caldecotte Lake Business Park, Milton Keynes, Buckinghamshire MK7 8JU. Telephone: 01908 088 500 Produced by the Vistry Group Design Studio. When you have finished with this leaflet please recycle it. MWEST DS10064 / 06.24





The Skylarks Westoning

Specification





2 bedroom	The Swift	3 bedroom	The Wren	The Robin	The Chaffinch	4 bedroom	The Kestrel	The Fieldfare	The Carrion	The Siskin	5 bedroom	The Eider
-----------	-----------	-----------	----------	-----------	---------------	-----------	-------------	---------------	-------------	------------	-----------	-----------

	2 bedroom	The Swift	3 bedroom	The Wren	The Robin	The Chaffinch	4 bedroom	The Kestrel	The Fieldfare	The Carrion	The Siskin	5 bedroom	The Eider
Doors and Windows													
Front door with multi-point security locking system and security chain		•		-	•			-	•	•	•		-
PVCu double glazing to windows		•		•	•			•	•	•	•		-
Double glazed PVCu French doors		•		•	•			•	•	•	•		-
Internal cottage style doors with brass satin finish handles		•		•	•			•	•	•	•		•
Paving outside French doors		•		•	•	•		•	•	•	•		•
General													
White painted walls and smooth white ceilings		•			•								
Combined usb / double socket in kitchen and bedroom 1		•										-	•
Multi-media plate in sitting room		•			•	•				•		-	•
TV point to bedroom 1 and family room (where applicable)		•			•	•				•		-	•
Master telephone socket to sitting room and study (where applicable)		•			•	•				•		-	•
Gas central heating with wall mounted combi-boiler, programme selector and room thermostat(s)		•			•	•			•	•		-	
Gas central heating with wall mounted boiler and separate hot water cylinder, programme selector and room thermostat(s)												-	•
Thermostatic valves to all radiators (with the exception of rooms with separate thermostat control)		•			•				•	•		-	•
Fitted external tap		•			•	•			•	•		-	•
External light fitted to front porch and wiring for external light to rear door		•			•				•	•			•
Mains wired smoke detectors with battery back-up		•			•				•	•		-	
Battery powered carbon monoxide detector (wall mounted) to be provided for each floor		•		•	•	•		•	•	•	•	-	•
Power and lighting to 'on plot' garage (where applicable)		•		•	•	•		•	•	•	•	-	•
Enclosed fenced rear garden, and garden gate (where applicable)		•		•	•	•		•	•	•	•		•
Landscaped front garden (where applicable)		•			•				•	•			•
NHBC Buildmark cover		•			•	•			•	•			•
First two years' customer service support from Bovis Homes		•		•	•	•		•	•	•	•	-	•

Fitted as standard - included in the property
Subject to stage of construction

1	Ę	m	Ę	Ę	Ę	4	Ę	Ę	Ę	Ę	'n	Ę	
	•						•	•	•	•			
												•	
	•												
			•	•	•		•	•	•	•		•	
									•	•		•	
	•		•	•	•								
							•						
									•	•			
												•	
								•					
	•		•	•	•		•	•	•	•		•	
	•		•	•	•		•	•	•	•			
												•	
_			•	•	•								
							•	•	•	•		•	
_													
	•						•						
				•				•	•	•		•	
	•		•	•	-		•	•	•	•		•	
	•		•	•	•		•	•	•	•		•	
	•		•	•	•		•	•	•	•		•	
			•	•	•		•	•	•	•		•	
	•		•	•	•		•	•	•	•		•	
_									•			•	
	•		•	•	•		•	•	•	•			
												•	
	•		•	•	-		•	•	•	•		•	
							•	•	•	•		•	

The	2 be	
		Kitchen
•		Choice of Standard fitted kitchen (doors & worktops)
		Choice of Premium fitted kitchen (doors & worktops)
		Stainless steel sink and drainer (single bowl) with chrome mixer tap
		Stainless steel sink and drainer (single and a half bowl) with chrome mixer tap
		Stainless steel sink and drainer (single bowl) with chrome mixer tap in utility
•		Indesit hob with built-in single under oven, with stainless steel splashback and curved glass chimney hood
		Hotpoint hob with built-in under oven, splashback and curved glass chimney hood
		Hotpoint hob with built-in high level double oven, glass splashback and curved glass chimney hood
		osch hob with built-in high level double oven, glass splashback and stainless steel pyramid chimney hood
		Hotpoint hob with hood and built-in high level double oven
		Pendant light fitting
•		Pre-wired for under-unit lighting option
		LED under-unit flexible strip lighting
		Fridge / freezer space
		Indesit integrated fridge freezer
		Undercounter fridge space & undercounter freezer space
		Space for integrated dishwasher with plumbing and electrics
		Indesit integrated dishwasher
		Space for washing machine with plumbing and electrics in kitchen
		Space for washing machine with plumbing and electrics in utility
]	Bathrooms and en suite(s)
•		Ideal Standard white sanitaryware
		Ideal Standard close coupled WC to cloakroom
•		Handheld hair wash attachment
		Ideal Standard low profile shower tray with glass enclosure to bedroom 1 en suite
•		En suite to bedroom 1
		En suite to bedroom 2
•		Choice of standard Porcelanosa wall tiling (splashback, 450mm over bath, and full-height to shower cubicle)*
		Choice of standard Porcelanosa wall tiling (half-height to walls with fitted sanitary ware, half-height over bath, and full-height to shower cubicle)*
•		Chrome bezel LED bulkhead to bathroom and en suite(s)
		Chrome towel warmer in bathroom and en suite(s)

The Skylarks

Use this guide to see what features are included in

your new home. Your sales consultant will be happy to discuss the **Select** range of extras available.

Westoning



So much choice...

Part of the excitement of buying a new home is the thrill of being the first person to live in the property and having a brand new contemporary kitchen and modern bathroom. Our premium brand partners ensure that all of our fixtures and fittings comply with the latest Government building regulations and only branded appliances are installed in your new home.

Once you know what specification comes included, you'll have a choice from our specially selected tiles for your kitchen and bathrooms, as well as kitchen worktops and cupboard doors. You can then use the Bovis Homes **Select** brochure to add the finishing touches to your home to make it extra special for you!

From personalising your bathrooms with stunning ceramics, or adding smooth sliding wardrobes to your master bedroom, there are a wide range of additional options and upgrades available.

The availability of items is subject to the stage of build, and can vary by development and house type. Our sales consultants will be happy to provide guidance.







The specification shown is correct at the time of production. Bovis Homes is continually reviewing and updating the specification on all house / apartment types and therefore reserves the right to change specification details. Photographs depict typical Bovis Homes interiors and may include optional upgrades. For full details regarding the current specification and finishes, please speak to our sales consultant.

Produced by the Vistry Group Design Studio.

When you have finished with this leaflet please recycle it.

MWEST DS10378 / 09.24





The Swift 2 bedroom home



The Swift

2 bedroom home

Ground floor Kitchen		metres 5 x 1.80	feet / inches 11' 8" x 5' 11"
Sitting / dining area	5.00) x 4.27	16' 5" x 14' 0"
First floor			
Bedroom 1	3.5	6 x 3.10	11' 8" x 10' 2"
Bedroom 2	4.27 x 2.62		14' 0" x 8' 7"
ovn	oven	fs	fridge space
h	hob	fzs	freezer space
ds dishwasher	space	cup'd	cupboard
ws washing machine	space	< >	measuring points

The Swift | H202 MWEST |

The floorplan has been produced for illustrative purposes only. Room sizes shown are between arrow points as indicated on plan. The dimensions have tolerances of \star or -50 mm and should not be used other than for general guidance. If specific dimensions are required, enquiries should be made to the sales consultant. The floor plans shown are not to scale. Measurements are based on the original drawings. Slight variations may occur during construction.

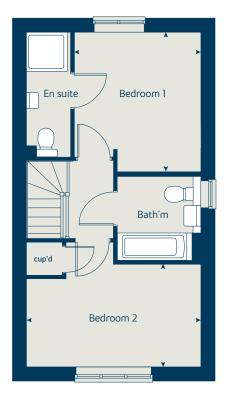
The illustrations shown are computer generated impressions of how the property may look and are indicative only. External details or finishes may vary on individual plots and homes may be built in either detached or attached styles depending on the development layout. Exact specifications, window styles and whether a property is left or right handed may differ from plot to plot. Please speak to our sales consultant for specific plot details.

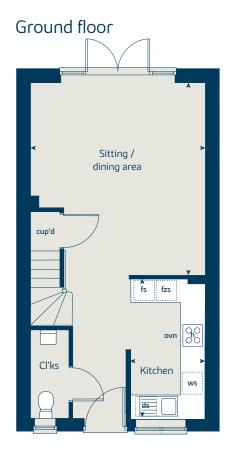
Produced by the Vistry Group Design Studio.

When you have finished with this leaflet please recycle it. MWEST DS10378 / 06.24



First floor







The Wren 3 bedroom home

Bovis Homes

The Wren

3 bedroom home

Ground floor Kitchen Sitting / dining room	metres 3.97 x 2.25 5.45 x 4.69	feet / inches 13' 0" x 7' 5" 17' 10" x 15' 5"
First floor Bedroom 1 Bedroom 2 Bedroom 3	3.66 x 3.04 3.23 x 2.81 3.23 x 2.54	12' 0" x 10' 0" 10' 7" x 9' 3" 10' 7" x 8' 4"
ovn over h hol ds dishwasher spac ws washing machine spac	b cup'd e ∢≻	fridge freezer space cupboard measuring points

The Wren | H301 MWEST |

The floorplan has been produced for illustrative purposes only. Room sizes shown are between arrow points as indicated on plan. The dimensions have tolerances of \star or -50mm and should not be used other than for general guidance. If specific dimensions are required, enquiries should be made to the sales consultant. The floor plans shown are not to scale. Measurements are based on the original drawings. Slight variations may occur during construction.

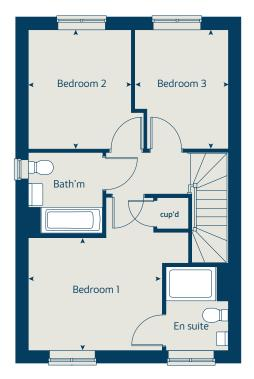
The illustrations shown are computer generated impressions of how the property may look and are indicative only. External details or finishes may vary on individual plots and homes may be built in either detached or attached styles depending on the development layout. Exact specifications, window styles and whether a property is left or right handed may differ from plot to plot. Please speak to our sales consultant for specific plot details.

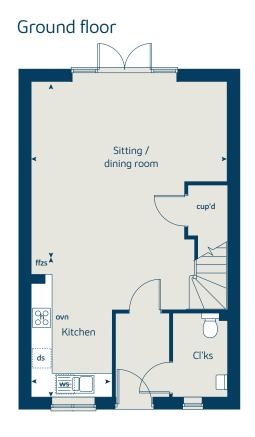
Produced by the Vistry Group Design Studio.

When you have finished with this leaflet please recycle it. MWEST DS10378 / 06.24

ne

First floor









The Robin 3 bedroom home



The Robin

3 bedroom home

Ground floor		metres	feet / inches
Kitchen	3.28	3 x 2.43	10' 9" x 8' 0"
Dining area	3.28	3 x 3.08	10' 9" x 10' 1"
Sitting room	5.5	2 x 3.10	18' 1" x 10' 2"
First floor			
Bedroom 1	4.4	6 x 3.15	14' 8" x 10' 4'
Bedroom 2	3.69) x 3.20	12' 1" x 10' 6'
Bedroom 3	3.69) x 2.22	12' 1" x 7' 3"
ovn	oven	ffzs	fridge freezer space
h	hob	cup'd	cupboard
ds dishwas	sher space	w	wardrobe
ws washing mach	nine space	< >	measuring points

The Robin | H305 MWEST |

The floorplan has been produced for illustrative purposes only. Room sizes shown are between arrow points as indicated on plan. The dimensions have tolerances of + or -50mm and should not be used other than for general guidance. If specific dimensions are required, enquiries should be made to the sales consultant. The floor plans shown are not to scale. Measurements are based on the original drawings. Slight variations may occur during construction. The illustrations shown are computer generated impressions of how the property may look and are indicative only. External details or finishes may vary on individual plots and homes may be built in either detached or attached styles depending on the development layout. Exact specifications, window styles and whether a property is left or right handed may differ from plot to plot. Please speak to our sales consultant for specific plot details.

 \bigodot Bay window applies to plots 57, 105 & 109 only. Please see sales consultant for further details.

Produced by the Vistry Group Design Studio. When you have finished with this leaflet please recycle it. MWEST DS10378 / 06.24

Bovis Homes

First floor



Ground floor





The Robin 3 bedroom home



The Robin

3 bedroom home

Ground floor		metres	feet / inches		
Kitchen	3.28	3 x 2.43	10' 9" x 8' 0"		
Dining area	3.28	8 x 3.08	10' 9" x 10' 1"		
Sitting room	5.5	2 x 3.10	18' 1" x 10' 2"		
First floor					
Bedroom 1	4.4	6 x 3.15	14' 8" x 10' 4'		
Bedroom 2	3.69) x 3.20	12' 1" x 10' 6		
Bedroom 3	3.69) x 2.22	12' 1" x 7' 3"		
ovn	oven	ffzs	fridge freezer space		
h	hob	cup'd	cupboard		
ds dishwa	sher space	w	wardrobe		
ws washing mad	hine space	< >	measuring points		

The Robin V2 | H305 MWEST |

The floorplan has been produced for illustrative purposes only. Room sizes shown are between arrow points as indicated on plan. The dimensions have tolerances of \star or -Somm and should not be used other than for general guidance. If specific dimensions are required, enquiries should be made to the sales consultant. The floor plans shown are not to scale. Measurements are based on the original drawings. Slight variations may occur during construction.

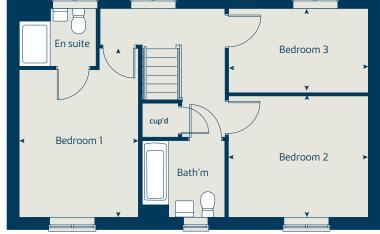
The illustrations shown are computer generated impressions of how the property may look and are indicative only. External details or finishes may vary on individual plots and homes may be built in either detached or attached styles depending on the development layout. Exact specifications, window styles and whether a property is left or right handed may differ from plot to plot. Please speak to our sales consultant for specific plot details.

 Bay window applies to plots 57, 105 & 109 only. Please see sales consultant for further details.

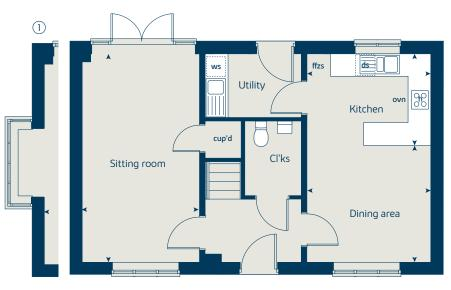
Produced by the Vistry Group Design Studio. When you have finished with this leaflet please recycle it.

When you have finished with this leaflet please recycle it. MWEST DS10378 / 06.24

First floor



Ground floor



Bovis Homes



The Robin 3 bedroom home

Bovis Homes

The Robin

3 bedroom home

Ground floor		metres	feet / inches		
Kitchen	3.28	3 x 2.43	10' 9" x 8' 0"		
Dining area	3.28	8 x 3.08	10' 9" x 10' 1"		
Sitting room	5.5	2 x 3.10	18' 1" x 10' 2"		
First floor					
Bedroom 1	4.4	6 x 3.15	14' 8" x 10' 4		
Bedroom 2	3.69) x 3.20	12' 1" × 10' 6		
Bedroom 3	3.69) x 2.22	12' 1" x 7' 3"		
ovn	oven	ffzs	fridge freezer space		
h	hob	cup'd	cupboard		
ds dishwa	sher space	w	wardrobe		
ws washing mad	hine space	<>	measuring points		

The Robin V3 | H305 MWEST |

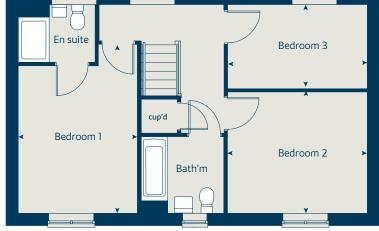
The floorplan has been produced for illustrative purposes only. Room sizes shown are between arrow points as indicated on plan. The dimensions have tolerances of \star or -Somm and should not be used other than for general guidance. If specific dimensions are required, enquiries should be made to the sales consultant. The floor plans shown are not to scale. Measurements are based on the original drawings. Slight variations may occur during construction.

The illustrations shown are computer generated impressions of how the property may look and are indicative only. External details or finishes may vary on individual plots and homes may be built in either detached or attached styles depending on the development layout. Exact specifications, window styles and whether a property is left or right handed may differ from plot to plot. Please speak to our sales consultant for specific plot details.

 Bay window applies to plots 57, 105 & 109 only. Please see sales consultant for further details.

Produced by the Vistry Group Design Studio. When you have finished with this leaflet please recycle it. MWEST DS10378 / 06.24

. . .



Ground floor

First floor



Bovis Homes



The Chaffinch 3 bedroom home

Bovis Homes

The Chaffinch 3 bedroom home

Ground floo	or	metres	feet / inches
Kitchen		3.05 x 2.76	10' 0" x 9' 1"
Dining room	n	3.03 x 2.76	9' 11" x 9' 1"
Sitting roon	n	3.76 x 3.54	12' 4" x 11' 7"
First floor			
Bedroom 1		3.86 x 3.06	12' 8" x 10' 0"
Bedroom 2		3.39 x 2.80	11' 2" x 9' 2"
Bedroom 3		2.80 x 2.59	9' 2" x 8' 6"
ovn	oven	ffzs	fridge freezer space
h	hob	cup'd	cupboard
ldr	larder	w	wardrobe
ds d	dishwasher space	< >	measuring points

The Chaffinch | H319 MWEST |

The floorplan has been produced for illustrative purposes only. Room sizes shown are between arrow points as indicated on plan. The dimensions have tolerances of + or -50mm and should not be used other than for general guidance. If specific dimensions are required, enquiries should be made to the sales consultant. The floor plans shown are not to scale. Measurements are based on the original drawings. Slight variations may occur during construction.

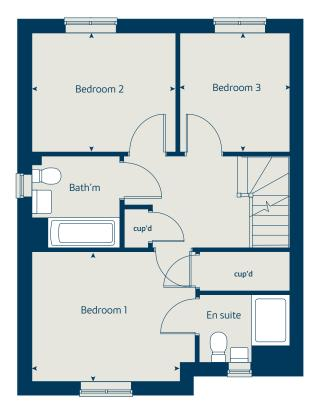
The illustrations shown are computer generated impressions of how the property may look and are indicative only. External details or finishes may vary on individual plots and homes may be built in either detached or attached styles depending on the development layout. Exact specifications, window styles and whether a property is left or right handed may differ from plot to plot. Please speak to our sales consultant for specific plot details.

* Window fixed shut to plot 108 only. Please see sales consultant for further details.

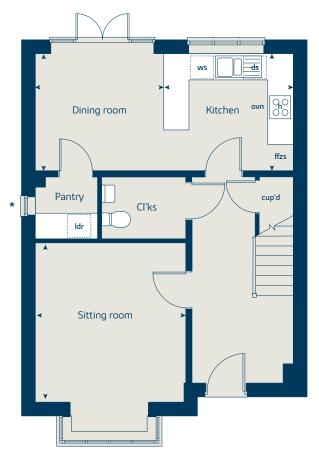
Produced by the Vistry Group Design Studio. When you have finished with this leaflet please recycle it. MWEST DS10378 / 06.24

Bovis Homes

First floor



Ground floor





The Kestrel 4 bedroom home



The Kestrel

4 bedroom home

Ground floor Kitchen	metres	feet / inches
Sitting / dining room	5.41 x 4.82	17' 9" x 15' 10"
First floor		
Bedroom 1	4.97 x 3.36	16' 3" x 11' 0"
Bedroom 2	4.67 x 3.04	15' 4" x 10' 0"
Bedroom 3	3.65 x 3.04	12' 0" x 10' 0"
Bedroom 4	2.27 x 2.20	7' 5" x 7' 3"
ovn ove	n ffzr	fridge freezer
h ho	b cup'd	cupboard
ds dishwasher spac	e cyl	hot water cylinder
ws washing machine spac	e ∢ ⊁	measuring points

The Kestrel | H401 MWEST |

The floorplan has been produced for illustrative purposes only. Room sizes shown are between arrow points as indicated on plan. The dimensions have tolerances of \cdot or -50mm and should not be used other than for general guidance. If specific dimensions are required, enquiries should be made to the sales consultant. The floor plans shown are not to scale. Measurements are based on the original drawings. Slight variations may occur during construction.

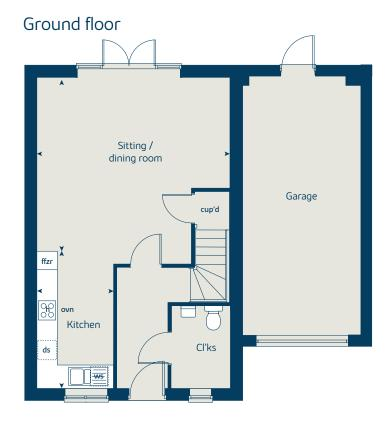
The illustrations shown are computer generated impressions of how the property may look and are indicative only. External details or finishes may vary on individual plots and homes may be built in either detached or attached styles depending on the development layout. Exact specifications, window styles and whether a property is left or right handed may differ from plot to plot. Please speak to our sales consultant for specific plot details.

Produced by the Vistry Group Design Studio.

When you have finished with this leaflet please recycle it. MWEST DS10378 / 06.24

First floor









The Fieldfare 4 bedroom home



The Fieldfare 4 bedroom home

Ground floor		metres	feet / inches
Kitchen / dining	6	.53 x 3.84	21' 5" x 12' 7'
Sitting room	5	.12 x 3.45	16' 9" x 11' 4'
First floor			
Bedroom 1	4	.24 x 3.01	13' 11" x 9' 11'
Bedroom 2	3.	90 x 3.06	12' 10" x 10' 1'
Bedroom 3	3.	69 x 2.60	12' 1" x 8' 6'
Bedroom 4	3	.10 x 2.00	10' 2" x 6' 7"
 ovn	oven	ffzr	fridge freezer
h	hob	cup'd	cupboard
ldr	larder	w	wardrobe
ws washing machin	ne space	< >	measuring points

The Fieldfare | H404 MWEST |

The floorplan has been produced for illustrative purposes only. Room sizes shown are between arrow points as indicated on plan. The dimensions have tolerances of + or -50mm and should not be used other than for general guidance. If specific dimensions are required, enquiries should be made to the sales consultant. The floor plans shown are not to scale. Measurements are based on the original drawings. Slight variations may occur during construction. The illustrations shown are computer generated impressions of how the property may look and are indicative only. External details or finishes may vary on individual plots and homes may be built in either detached or attached styles depending on the development

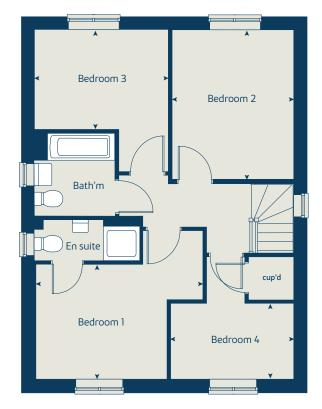
layout. Exact specifications, window styles and whether a property is left or right handed may differ from plot to plot. Please speak to our sales consultant for specific plot details.

 \bigodot Bay window applies to plot 111 only. Please see sales consultant for further details.

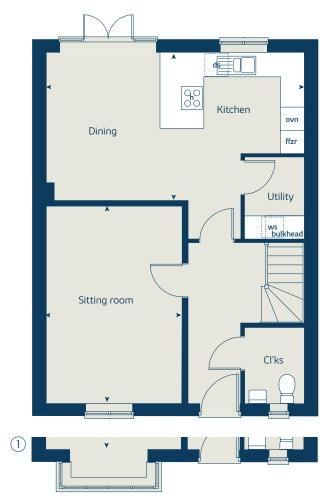
Produced by the Vistry Group Design Studio. When you have finished with this leaflet please recycle it. MWEST DS10378 / 06.24

Bovis Homes

First floor



Ground floor





The Fieldfare 4 bedroom home



The Fieldfare 4 bedroom home

Ground floor		metres	feet / inches
Kitchen / dining	6.	.53 x 3.84	21' 5" x 12' 7"
Sitting room	5.12 x 3.45		16' 9" x 11' 4"
First floor			
Bedroom 1	4	.24 x 3.01	13' 11" x 9' 11"
Bedroom 2	3.	90 x 3.06	12' 10" x 10' 1"
Bedroom 3	oom 3 3.69 x 2.60		12' 1" x 8' 6"
Bedroom 4	3	.10 x 2.00	10' 2" x 6' 7"
 ovn	oven	ffzr	fridge freezer
h	hob	cup'd	cupboard
ldr	larder	w	wardrobe
ws washing machin	ie space	< >	measuring points

The Fieldfare V2 | H404 MWEST |

The floorplan has been produced for illustrative purposes only. Room sizes shown are between arrow points as indicated on plan. The dimensions have tolerances of + or -50mm and should not be used other than for general guidance. If specific dimensions are required, enquiries should be made to the sales consultant. The floor plans shown are not to scale. Measurements are based on the original drawings. Slight variations may occur during construction. The illustrations shown are computer generated impressions of how the property may look and are indicative only. External details or finishes may vary on individual plots and homes may be built in either detached or attached styles depending on the development layout. Exact specifications, window styles and whether a property is left or right handed may differ from plot to plot. Please speak to our sales consultant for specific plot details.

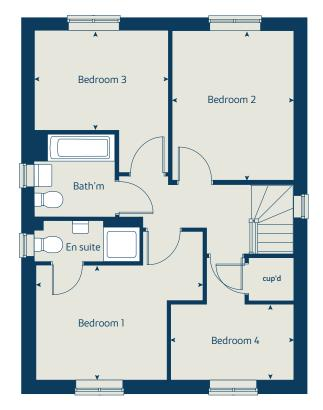
 \bigodot Bay window applies to plot 111 only. Please see sales consultant for further details.

Produced by the Vistry Group Design Studio.

When you have finished with this leaflet please recycle it. MWEST DS10378 / 06.24

Bovis Homes

First floor



Ground floor





The Carrion 4 bedroom home



The Carrion 4 bedroom home

Ground floor	metres	feet / inches
Kitchen / dining / family	9.79 x 3.82	32' 2" x 12' 6"
Sitting room	4.68 x 3.64	15' 4" x 11' 11"
Dining room	3.77 x 2.80	12' 4" x 9' 2"
First floor		
Bedroom 1	3.67 x 3.38	12' 1" x 11' 1"
Bedroom 2	3.70 x 3.42	12' 2" x 11' 3"
Bedroom 3	3.68 x 3.19	12' 1" x 10' 5"
Bedroom 4	3.68 x 3.25	12' 1" x 10' 8"
ovn over	n ffzs	fridge freezer space
h hot	o cyl	hot water cylinder
ldr larde	r cup'd	cupboard
ws washing machine space	∘ ∢≻	measuring points
ds dishwasher space	2	

The Carrion | H416 MWEST |

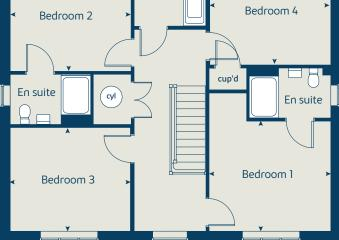
The floorplan has been produced for illustrative purposes only. Room sizes shown are between arrow points as indicated on plan. The dimensions have tolerances of + or -50mm and should not be used other than for general guidance. If specific dimensions are required, enquiries should be made to the sales consultant. The floor plans shown are not to scale. Measurements are based on the original drawings. Slight variations may occur during construction.

The illustrations shown are computer generated impressions of how the property may look and are indicative only. External details or finishes may vary on individual plots and homes may be built in either detached or attached styles depending on the development layout. Exact specifications, window styles and whether a property is left or right handed may differ from plot to plot. Please speak to our sales consultant for specific plot details.

Produced by the Vistry Group Design Studio. When you have finished with this leaflet please recycle it. MWEST DS10378 / 06.24

<

First floor



Bath'm

Ground floor



Bovis Homes



The Eider 5 bedroom home

Bovis Homes

The Eider

5 bedroom home

Ground floor	metres	feet / inches
Kitchen	3.83 x 3.51	12' 7" x 11' 6"
Dining / family area	3.51 x 3.14	11' 6" x 10' 4"
Sitting room	6.98 x 3.47	22' 11" x 11' 5"
First floor		
Bedroom 2	3.37 x 3.09	11' O" x 10' 1"
Bedroom 3	3.61 x 3.51	11' 10" x 11' 6"
Bedroom 4	3.39 x 2.50	11' 1" x 8' 3"
Bedroom 5	3.28 x 2.65	10' 9" x 8' 8"
Second floor		
Bedroom 1	3.78 x 3.50	12' 5" x 11' 6"
Dressing area	4.56 x 1.76	15' 0" x 5' 9"
ovn ove	n ffzr	fridge freezer
h ho	b cup'd	cupboard
ldr larde	er cyl	hot water cylinder
ws washing machine space	e 🔺 🕨	measuring points

The Elder | H515 MWEST |

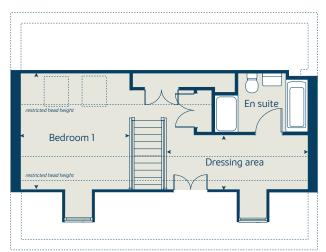
The floorplan has been produced for illustrative purposes only. Room sizes shown are between arrow points as indicated on plan. The dimensions have tolerances of \star or -50mm and should not be used other than for general guidance. If specific dimensions are required, enquiries should be made to the sales consultant. The floor plans shown are not to scale. Measurements are based on the original drawings. Slight variations may occur during construction.

The illustrations shown are computer generated impressions of how the property may look and are indicative only. External details or finishes may vary on individual plots and homes may be built in either detached or attached styles depending on the development layout. Exact specifications, window styles and whether a property is left or right handed may differ from plot to plot. Please speak to our sales consultant for specific plot details.

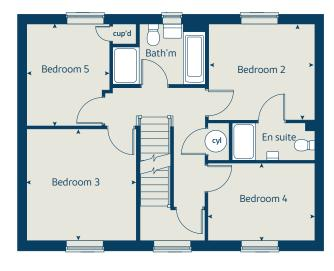
Produced by the Vistry Group Design Studio. When you have finished with this leaflet please recycle it. MWEST DS10378 / 06.24

Bovis Homes

Second floor



First floor







The Eider 5 bedroom home

Bovis Homes

The Eider

5 bedroom home

Ground floor	metres	feet / inches
Kitchen	3.83 x 3.51	12' 7" x 11' 6"
Dining / family area	3.51 x 3.14	11' 6" x 10' 4"
Sitting room	6.98 x 3.47	22' 11" x 11' 5"
First floor		
Bedroom 2	3.37 x 3.09	11' 0" x 10' 1"
Bedroom 3	3.61 x 3.51	11' 10" x 11' 6"
Bedroom 4	3.39 x 2.50	11' 1" x 8' 3"
Bedroom 5	3.28 x 2.65	10' 9" x 8' 8"
Second floor		
Bedroom 1	3.78 x 3.50	12' 5" x 11' 6"
Dressing area	4.56 x 1.76	15' 0" x 5' 9"
	n ffzr	fridge freezer
h hol	b cup'd	cupboard
ldr larde	r cyl	hot water cylinder
ws washing machine space	e < >	measuring points

The Elder | H515 V2 MWEST |

The floorplan has been produced for illustrative purposes only. Room sizes shown are between arrow points as indicated on plan. The dimensions have tolerances of + or -50mm and should not be used other than for general guidance. If specific dimensions are required, enquiries should be made to the sales consultant. The floor plans shown are not to scale. Measurements are based on the original drawings. Slight variations may occur during construction.

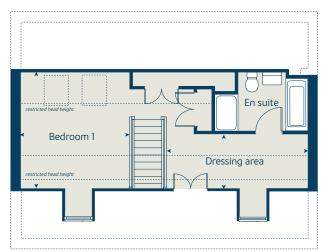
The illustrations shown are computer generated impressions of how the property may look and are indicative only. External details or finishes may vary on individual plots and homes may be built in either detached or attached styles depending on the development layout. Exact specifications, window styles and whether a property is left or right handed may differ from plot to plot. Please speak to our sales consultant for specific plot details.

Produced by the Vistry Group Design Studio.

When you have finished with this leaflet please recycle it. MWEST DS10378 / 06.24

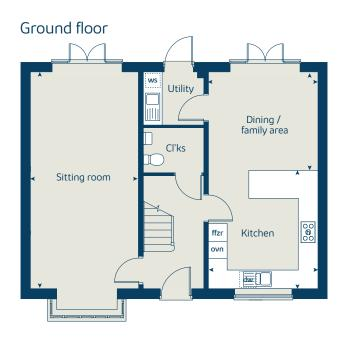
Bovis Homes

Second floor



First floor







The Siskin 4 bedroom home

Bovis Homes

The Siskin

4 bedroom home

Ground floor		metres	feet / inches
Kitchen	3.1	7 x 3.12	10' 5" x 10' 3"
Dining area	5.5	4 x 3.17	18' 0" x 10' 5"
Sitting room	4.2	2 x 3.22	13' 10" x 10' 7"
Study	3.2	5 x 2.10	10' 8" x 6' 11"
First floor			
Bedroom 1	5.2	7 x 3.02	17' 3" x 9' 11" 13' 4" x 10' 9" 11' 0" x 6' 8"
Bedroom 2	4.0	7 x 3.28	
Bedroom 3	3.3	5 x 2.02	
Bedroom 4	3.1	3 x 2.91	10' 3" x 9' 7"
ovn	oven	ffzr	fridge freezer
h	hob	w	wardrobe
ds dishwas	her space	cup'd	cupboard
ws washing mach	ine space	< >	measuring points

The Siskin | H425 MWEST |

The floorplan has been produced for illustrative purposes only. Room sizes shown are between arrow points as indicated on plan. The dimensions have tolerances of + or -50mm and should not be used other than for general guidance. If specific dimensions are required, enquiries should be made to the sales consultant. The floor plans shown are not to scale. Measurements are based on the original drawings. Slight variations may occur during construction.

The illustrations shown are computer generated impressions of how the property may look and are indicative only. External details or finishes may vary on individual plots and homes may be built in either detached or attached styles depending on the development layout. Exact specifications, window styles and whether a property is left or right handed may differ from plot to plot. Please speak to our sales consultant for specific plot details.

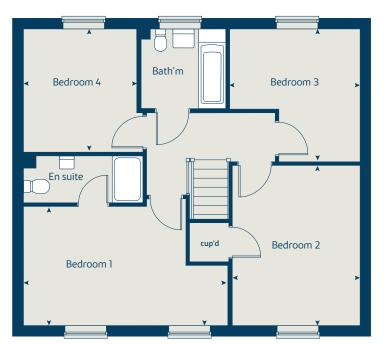
(1) Alternative bay window applies to plots 80 and 85 only. Please see sales consultant for further details.

Produced by the Vistry Group Design Studio.

When you have finished with this leaflet please recycle it. MWEST DS12526 / 11.24

Bovis Homes

First floor







The Skylarks Westoning

Custom build homes specification



A home that suits you!

At The Skylarks, we are building 15 homes that offer bespoke ground floor and first floor layouts so that you can choose the one that suits you! Custom build homes can give you the house layout you need with the opportunity to customise the internal configuration from up to four different layouts.

Kitchen

- Choice of Standard fitted kitchen (doors and worktops)*
- Stainless steel sink and drainer with chrome mixer tap
- Hob with built-in under oven, with splashback and chimney hood[^]
- Hob with chimney hood, splashback, and built-in high level oven to The Plover
- Pendant light fitting
- Fridge / freezer space^
- Integrated fridge freezer to The Plover
- Undercounter fridge space & undercounter freezer space to The Lapwing option 2
- Space for integrated dishwasher with plumbing and electrics
- Space for washing machine with plumbing and electrics in the kitchen, utility or $\mbox{cupboard}^{\dagger}$

Bathroom

- White sanitaryware
- Close coupled WC to cloakroom
- Handheld hair wash attachment
- Low profile shower tray with glass enclosure (where there is an en suite)
- Choice of standard wall tiling (splashback, 450mm over bath, and full-height to shower cubicle)*
- Chrome bezel LED bulkhead to bathroom and en suite

Doors and Windows

- Front door with multi-point security locking system and security chain
- PVCu double glazing to windows
- Double glazed PVCu French doors
- Internal cottage style doors with chrome finish handles
- Paving outside French doors

General

- White painted walls and smooth white ceilings
- Combined usb/double socket in kitchen and bedroom 1
- Multi-media plate in sitting room
- Master telephone socket to sitting room and study (where applicable)
- Gas central heating with wall mounted combi-boiler, programme selector and two zone thermostats
- Thermostatic valves to all radiators (with the exception of rooms with separate thermostat control)
- External tap
- External light fitted to front porch and wiring for external light to rear door
- · Mains wired smoke detectors with battery back-up
- Battery powered carbon monoxide detector (wall mounted) to each floor
- Enclosed fenced rear garden, and garden gate[†]
- Landscaped front garden[†]
- NHBC Buildmark cover
- First two years' customer service support from Bovis Homes
- † where applicable
- subject to stage of construction
- ^ excluding The Plover

The specification shown is correct at the time of production. Bovis Homes is continually reviewing and updating the specification on all housetypes and therefore reserves the right to change specification details. Photographs depict typical Bovis Homes interiors and may include optional upgrades. For full details regarding the current specification and finishes, please speak to our sales consultant.

Produced by the Vistry Group Design Studio.

When you have finished with this leaflet please recycle it. DS12738 / 03.25



The Kittiwake

Custom build



The Kittiwake

Option 1 Ground floor Kitchen / dining area Sitting room	metres 5.64 x 3.22 5.64 x 3.21	feet / inches 18' 6" x 10' 7" 18' 6" x 10' 6"
First floor		
Bedroom 1	4.05 x 3.21	13' 4" x 10' 6"
Bedroom 2	3.50 x 3.27	11' 6" x 10' 9"
Bedroom 3	3.50 x 2.26	11' 6" x 7' 5"

Option 2		
Ground floor	metres	feet / inches
Kitchen / dining area	5.64 x 3.22	18' 6" x 10' 7"
Sitting room	5.64 x 3.21	18' 6" x 10' 6"
First floor		
Bedroom 1	3.50 x 3.27	11' 6" x 10' 9"
Bedroom 2	3.63 x 3.21	11' 11" x 10' 6"
Bedroom 3	3.50 x 2.26	11' 6" x 7' 5"

Option 3 Ground floor		metres	feet / inches
Kitchen	3.22	2 x 3.02	10' 7" x 9' 11"
Dining room	3.2	2 x 2.51	10' 7" x 8' 3"
Sitting room	5.6	4 x 3.21	18' 6" x 10' 6"
First floor			
Bedroom 1	3.5) x 3.27	11' 6" x 10' 9"
Dressing area	3.50) x 2.26	11' 6" x 7' 5"
Bedroom 2	3.6	3 x 3.21	11' 11" x 10' 6"
ovn	oven	cl'ks	cloakroom
h	hob	cup'd	cupboard

cupboard	cup'd	hob	h
wardrobe	w	dishwasher space	ds
measuring points	< >	washing machine space	WS
		fridge freezer space	ffzs

The Kittiwake | CB3WD |

The floorplan has been produced for illustrative purposes only. Room sizes shown are between arrow points as indicated on plan. The dimensions have tolerances of + or -50mm and should not be used other than for general guidance. If specific dimensions are required, enquiries should be made to the sales consultant. The floor plans shown are not to scale. Measurements are based on the original drawings. Slight variations may occur during construction.

The illustrations shown are computer generated impressions of how the property may look and are indicative only. External details or finishes may vary on individual plots and homes may be built in either detached or attached styles depending on the development layout. Exact specifications, window styles and whether a property is left or right handed may differ from plot to plot. Please speak to our sales consultant for specific plot details. Produced by the Vistry Group Design Studio.

When you have finished with this leaflet please recycle it. MWEST DS13626 / 03.25

Option 1 Ground floor

Option 2



First floor



Ground floor

First floor



Option 3



First floor





The Kingfisher

Custom build



The Kingfisher Homes 11, 12 & 22-25

Option 1		
Ground floor	metres	feet / inches
Kitchen / dining area	5.53 x 3.18	18' 2" x 10' 5"
Sitting room	4.37 x 3.22	14' 4" x 10' 7"
First floor		
Bedroom 1	3.54 x 3.21	11' 7" x 10' 6"
Bedroom 2	3.63 x 3.22	11' 11" x 10' 7"
Bedroom 3	3.54 x 2.20	11' 7" x 7' 3"
Option 2		
Ground floor	metres	feet / inches
Kitchen / dining area	5.53 x 3.18	18' 2" x 10' 5"
Sitting room	4.37 x 3.22	14' 4" x 10' 7"
First floor		
Bedroom 1	3.63 x 3.22	11' 11" x 10' 7"
Bedroom 2	3.54 x 3.21	11' 7" x 10' 6"
Bedroom 3	3.54 x 2.20	11' 7" x 7' 3"
Option 3		
Ground floor	metres	feet / inches
Kitchen	3.18 x 2.92	10' 5" x 9' 7"
Dining area	3.18 x 2.49	10' 5" x 8' 2"
Sitting room	4.37 x 3.22	14' 4" x 10' 7"
First floor		
Bedroom 1	3.63 x 3.22	11' 11" x 10' 7"
Bedroom 2	3.54 x 3.21	11' 7" x 10' 6"
Bedroom 3	3.54 x 2.20	11' 7" x 7' 3"
Bedroom 4 / Study	2.20 x 1.91	7' 3" x 6' 3"
Option 4		
Ground floor	metres	feet / inches
Kitchen / dining area	5.53 x 3.18	18' 2" x 10' 5"
Sitting room	4.37 x 3.22	14' 4" x 10' 7"
First floor		
Bedroom 1	3.54 x 3.21	11' 7" x 10' 6"
Bedroom 2	3.63 x 3.22	11' 11" × 10' 7"
Study	3.54 x 2.20	11' 7" x 7' 3"
ovn	oven cl'ks	cloakroom
h	hob cup'd	cupboard
ds dishwasher	space w	wardrobe
ws washing machine	space < >	measuring points
ffzs fridge freezer	space	

The Kingfisher | CB3SD |

The floorplan has been produced for illustrative purposes only. Room sizes shown are between arrow points as indicated on plan. The dimensions have tolerances of + or -50mm and should not be used other than for general guidance. If specific dimensions are required, enquires should be made to the sales consultant. The floor plans shown are not to scale. Measurements are based on the original drawings. Slight variations may occur during construction.

The illustrations shown are computer generated impressions of how the property may look and are indicative only. External details or finishes may vary on individual plots and homes may be built in either detached or attached styles depending on the development layout. Exact specifications, window styles and whether a property is left or right handed may differ from plot to plot. Please speak to our sales consultant for specific plot details.

Produced by the Vistry Group Design Studio. When you have finished with this leaflet please recycle it. MWEST DSI3626 / 03.25

Option 1 - Ground floor



Option 2 - Ground floor

Kitchen wn Cl'ks / utility Sitting room

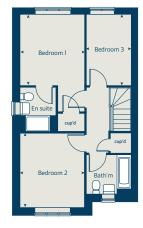
Option 3 - Ground floor



Option 4 - Ground floor



Option 1 - First floor



Option 2 - First floor



Option 3 - First floor



Option 4 - First floor





The Lapwing

Custom build



The Lapwing Homes 14, 15, 16 & 17

Option 1			
Ground floor		metres	feet / inches
Kitchen / dining area	dining area 4.18 x 3.39		13' 9" x 11' 1"
Sitting room	4.04	⊧x 3.70	13' 3" x 12' 2"
First floor			
Bedroom 1	4.74	x 3.60	15' 7" x 11' 10'
Bedroom 2	4.74	+ x 2.54	15' 7" x 8' 4
Option 2			
Ground floor	1	metres	feet / inches
Kitchen / dining / livin	g 8.	.34 x 3.70	27' 4" x 12' 2"
First floor			
Bedroom 1	4.	74 x 3.42	15' 7" x 11' 3"
Bedroom 2	4.	74 x 2.54	15' 7" x 8' 4
Option 3			
Ground floor		metres	feet / inches
Kitchen / dining area	4.74 x 3.17		15' 7" x 10' 5"
Sitting room	4.74 x 3.75		15' 7" x 12' 4"
First floor			
Bedroom 1	4.74	x 2.98	15' 7" x 9' 10"
Bedroom 2	2.98	x 2.40	9' 10" x 7' 11"
Study	2.22 x 1.91		6' 3" x 7' 4"
Option 4			
Ground floor		metres	feet / inches
Kitchen / dining area	4.18	3 x 3.39	13' 9" x 11' 1"
Sitting room	4.04	4 x 3.70	13' 3" x 12' 2'
First floor			
Bedroom 1		+ x 2.98	15' 7" x 9' 10'
Bedroom 2	3.42	2 x 2.40	11' 3" x 7' 11"
 סעח סיי	ven	fs	fridge space
h ł	nob	fzs	freezer space
ds dishwasher sp	ace	cl'ks	cloakroom
ws washing machine sp		cup'd	cupboard
ffzs fridge freezer sp	ace	< >	measuring points

The Lapwing | CB2SD |

The floorplan has been produced for illustrative purposes only. Room sizes shown are between arrow points as indicated on plan. The dimensions have tolerances of + or -50mm and should not be used other than for general guidance. If specific dimensions are required, enquiries should be made to the sales consultant. The floor plans shown are not to scale. Measurements are based on the original drawings. Slight variations may occur during construction.

The illustrations shown are computer generated impressions of how the property may look and are indicative only. External details or finishes may vary on individual plots and homes may be built in either detached or attached styles depending on the development layout. Exact specifications, window styles and whether a property is left or right handed may differ from plot to plot. Please speak to

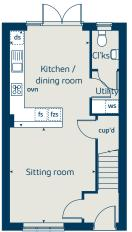
Produced by the Vistry Group Design Studio. When you have finished with this leaflet please recycle it. MWEST DS13626 / 03.25

Option 1 - Ground floor





Option 2 - Ground floor



Option 3 - Ground floor

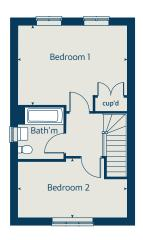


Option 4 - Ground floor

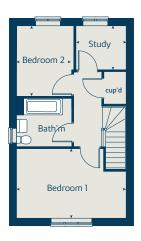


Bedroom 1

Option 2 - First floor



Option 3 - First floor



Option 4 - First floor





The Plover

Custom build



The Plover Homes 18, 19, 20 & 21

Option 1 Ground floor	metres	feet / inches
Kitchen / dining area	6.43 x 4.47	21' 1" x 14' 8"
Sitting room	3.95 x 3.31	13' 0" x 10' 10"
First floor		
Bedroom 1	3.83 x 3.04	12' 7" x 10' 0"
Bedroom 2	4.26 x 3.06	14' 0" x 10' 0"
Bedroom 3	3.27 x 2.20	10' 9" x 7' 3"
Bedroom 4	2.97 x 2.29	9' 9" x 7' 6"

Option 2 Ground floor	metres	feet / inches
	metres	leet / inches
Kitchen / breakfast	5.73 x 3.31	18' 10" x 10' 10"
Dining room	3.85 x 3.01	12' 8" x 9' 10"
Sitting room	3.95 x 3.31	13' 0" x 10' 10"
First floor		
Bedroom 1	4.26 x 3.06	14' 0" x 10' 0"
Bedroom 2	4.45 x 2.80	14' 7" x 9' 2"
Bedroom 3	3.52 x 3.17	11' 7" x 10' 5"
Bedroom 4	2.97 x 2.29	9' 9" x 7' 6"

Option 3		
Ground floor	metres	feet / inches
Kitchen /diner	6.43 x 4.47	21' 1" x 14' 8"
Sitting room	3.95 x 3.31	13' 0" x 10' 10"
First floor		
Bedroom 1	4.26 x 3.06	14' 0" x 10' 0"
Bedroom 2	4.45 x 2.80	14' 7" x 9' 2"
Bedroom 3	3.52 x 3.17	11' 7" x 10' 5"
Study	2.97 x 2.29	9' 9" x 7' 6"
 ovn	oven Idr	larder
h	hob cl'ks	cloakroom

0011	oven	iui	larder
h	hob	cl'ks	cloakroom
ds	dishwasher space	cup'd	cupboard
WS	washing machine space	w	wardrobe
ffzr	fridge freezer	< >	measuring points

The Plover | CB4D |

The floorplan has been produced for illustrative purposes only. Room sizes shown are between arrow points as indicated on plan. The dimensions have tolerances of + or - 50mm and should not be used other than for general guidance. If specific dimensions are required, enquiries should be made to the sales consultant. The floor plans shown are not to scale. Measurements are based on the original drawings. Slight variations may occur during construction.

The illustrations shown are computer generated impressions of how the property may look and are indicative only. External details or finishes may vary on individual plots and homes may be built in either detached or attached styles depending on the development layout. Exact specifications, window styles and whether a property is left or right handed may differ from plot to plot. Please speak to our sales consultant for specific plot details.

Produced by the Vistry Group Design Studio.

When you have finished with this leaflet please recycle it. MWEST DS13626 / 03.25

Option 1 Ground floor







Option 2 Ground floor



First floor



Option 3 Ground floor



First floor

