Essex







Essex

A taste of local life

bovishomes.co.uk







Welcome to Coggeshall Mill

This attractive new development is in the pretty market town of Coggeshall in Essex, which has a history dating back to Roman times.

Sitting beside the scenic River Blackwater, Coggeshall boasts hundreds of listed buildings, including Grange Barn and Paycocke's House and Garden, both National Trust-owned.

The town centre hosts a weekly market and there's a supermarket; convenience store; pubs and a youth club and café. Local facilities include a library, a museum, doctor's surgery, village hall and a popular local park.

The A120 bypasses the town, linking you to Colchester 9 miles away and Braintree, 10 miles, where you'll find shopping centres, sports and leisure facilities, cinemas and theatres.

Continue on the A120 west for 25 miles for junction 8 of the M11 for London. Trains run from Kelvedon Station, just 3 miles away, to London Liverpool Street, taking less than an hour. London Stansted Airport is approximately 22 miles away, and can be reached by car taking less than 30 minutes.

Our range of 2, 3, 4 and 5 bedroom homes at Coggeshall are designed to embrace contemporary living with popular features such as open-plan living, stylish fitted kitchens and main bedrooms with en suite.

So, if you're looking for a brand new home built with you in mind, your search ends here!

The perfect position

Education for everyone

Close to the county's largest church - St Peter ad Vincula - you'll find St Peter's Church of England Pre-School taking toddlers from aged 2 to school-age. It's within the site of St Peter's Church of England Primary School, that caters for pupils aged 5 to 11. Coggeshall also has its own

senior Academy, Honywood School, Ofsted-rated 'good,' for students aged 11 to 16. For further education, both Braintree and Colchester have high schools with sixth form facilities.







Coggeshall Mill









Braintree Village
7.8 miles | 18 mins drive



Empire Theatre 8.3 miles | 17 mins drive








London Stansted Airport 22.5 miles | 33 mins drive











A community to be proud of

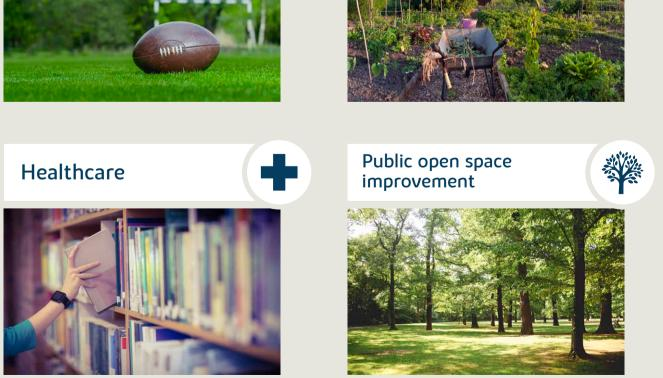
We know that the area surrounding your new home is just as important as the features within your new property. As well as bringing a range of new homes to the area, we also make a commitment, these commitments are chosen based on the needs of our new community and we work with the local council to deliver them. We are proud to have invested over £5.2 million in local schemes to support the community surrounding your new home in Coggeshall.

66 Bovis Homes has invested more than £5.2 million towards community schemes ??

These schemes include:

Sports and leisure













Personalise your new home with upgrades and extras from our **Select** range, where the choice is yours

Customise your kitchen with stylish worktops and the latest modern appliances and personalise your bathrooms with stunning ceramics.

Using the **Select** range there are various options allowing you to create your perfect property which is truly unique to you.

You can personalise every space in your home from kitchen cupboards and electrics to built in wardrobes and if you have a preference for flooring, you can select from our diverse range that includes luxurious carpets, stylish Karndean, ceramics and vinyl.

Pick up a **Select** brochure sales consultant today to find an extensive list of items available, including:

- · Quartz or Granite worktops
- · A selection of kitchen packages including integrated appliances
- · Flooring
- · Built-in wardrobes
- · Upgraded tiling and many more!

The choice is yours - with Select.



Purchase assistance schemes

Wherever you are in the home-buying market - a first-time buyer, looking to step up the property ladder or a downsizer - we have a variety of great purchase assistance schemes!

Smooth Move

Are you an existing home owner? Our Smooth Move service is designed to help you sell your old property quickly so that you can make the move into a brand new Bovis Home. We'll deal with the estate agents on your behalf, and even pay the estate agents' fees when your house is sold!

Home Exchange

Are you an existing home owner? Our Home Exchange scheme is the simple way to make sure you don't lose out on your brand new Bovis Home - and saves you time and money along the way. We'll buy your property at market value, therefore there are no last minute 'drop-outs', you avoid estate agents fees, and there are no price renegotiations late in the day!

Armed Forces



Helping members of the Armed Forces to own a home with assistance from Bovis Homes, the government and the Ministry of Defence.

A home designed with you in mind

We are constantly reviewing our houses and ensuring they are everything that our customers want in a home. We are proud to have developed and launched a new range of homes.

These homes have been created to embrace modern design and styling, whilst retaining classic architectural traditions. An integral part of the design process for our new range of homes was to ensure they have a real wow factor and eye-catching kerb appeal. From designing external elevations to create attractive street scenes through to maximising the flow and size of the rooms, the homes include a variety of features to capture the attention.

The size, positioning and number of windows in our new housing collection have created bright and airy homes, this mixed in with the higher ceilings gives your property a spacious feel.

The flow and layout of the new homes has been a key consideration to accommodate today's lifestyles, with a focus on future living. With the kitchen at the heart of the home, impressive family spaces have been included within them to create sociable living areas, while attention on master bedrooms and en suites has given the homes added desirability.

Many of the properties include popular bi-fold doors helping to bring the outside in and enhance the gardens as an extended living area.





Firm foundations means peace of mind for you

When buying a new home, you want to be sure you can trust your builder. Choosing a Bovis Home gives you the peace of mind that comes from choosing a company that has been building some of the **best homes in the UK for more than a hundred years.**

We pride ourselves on being one of the country's leading housebuilders and have established an enviable reputation for the quality of our build and design, specification and customer service.

Each Bovis Home is carefully planned both to meet your needs and to integrate into the existing location.

We will often use local materials and reflect regional features. Trees are retained wherever possible and new landscaping added, along with footpaths and cycleways in many cases to help create a wonderful place to live.

Colchester Rd, Coggeshall, Essex CO6 1RP 01376 748118

From Colchester

- Follow A12 from Colchester heading west
- At Junction 25, leave A12 to join A120 Colchester Road
- Follow A120 Colchester Rd and bear left onto B1024 Colchester Road
- You will find Coggeshall Mill development on your right

From Braintee

- Follow A120 Coggeshall Road from Braintree heading east
- Bear right onto West Street
- Follow West Street through Coggeshall to join B1024 Colchester Road
- You will find Coggeshall Mill development on your left



Cover photograph of Coggeshall. Not view from the development. The streetscene has been produced for illustrative purposes only, please check the details of the homes you are interested in with the sales consultant.

Vistry Central Home Counties region

Turnford Place, Great Cambridge Road, Broxbourne, Hertfordshire, EN10 6NH. Telephone: 01992 367760

Produced by the Vistry Group Design Studio.

When you have finished with this leaflet please recycle it.

FB4020 DS09684 / 03.24





Essex

Development plan

bovishomes.co.uk



Coggeshall Mill Essex



Colchester Rd, Coggeshall, Essex CO6 1RP 01376 748118

From Colchester

- Follow A12 from Colchester heading west
- At Junction 25, leave A12 to join A120 Colchester Road
- Follow A120 Colchester Rd and bear left onto B1024 Colchester Road
- You will find Coggeshall Mill development on your right

From Braintee

- Follow A120 Coggeshall Road from Braintree heading east
- Bear right onto West Street
- Follow West Street through Coggeshall to join B1024 Colchester Road
- You will find Coggeshall Mill development on your left







Essex

Specification

bovishomes.co.uk



Essex

Use this guide to see what features are included in your new home. Your sales consultant will be happy to discuss the **Select** range of extras available.

2 bedroom	The Acer	The Holly	3 bedroom	The Hazel	The Spruce	The Cypress	The Beech	4 bedroom	The Juniper	The Chestnut	The Aspen	The Maple	5 bedroom	The Birch	The Lime
-----------	----------	-----------	-----------	-----------	------------	-------------	-----------	-----------	-------------	--------------	-----------	-----------	-----------	-----------	----------

	7	\vdash	ന	\vdash	\vdash	\vdash	\vdash	7	\vdash	\vdash	\vdash	\vdash	N	\vdash	- 1
Kitchen															
Choice of Standard fitted kitchen (doors and worktops)	•			•			•			•	•	•			Τ
Choice of Premium fitted kitchen (doors and worktops)														•	T
Stainless steel sink and drainer (single bowl) with chrome mixer tap	-	-													T
Stainless steel sink and drainer (single and a half bowl) with chrome mixer tap				•	•	•	•		•	•	•	•		•	٦.
Stainless steel sink and drainer (single bowl) with chrome mixer tap in utility					•	•								•	П
Indesit gas hob (60cm) with built-in single underoven, with stainless steel splashback and curved glass chimney hood	-	•		•	•										
Hotpoint gas hob (75cm) with built-in double high level oven, with glass splashback and curved glass chimney hood									•	•	•	•			
Bosch (75cm) gas hob with built-in double high level oven, with glass splashback and stainless steel pyramid chimney hood														•	
Bosch (75cm) gas hob with two built-in single ovens at high level, with glass splashback and stainless steel chimney hood															
Pendant light fitting	•	-		•	•	•	•		•	•	•	•		•	
Pre-wired for under-unit lighting option	•	-		•	•	•	•		•	•	•	•			
LED under-unit flexible strip lighting														•	
Fridge / freezer space	•	-		•	•	•	•								
Indesit Integrated 50/50 fridge-freezer									•	•	•	•		•	
Space for integrated dishwasher with plumbing and electrics	-	-		•	•	•	•		•	•	•	•			
Indesit integrated dishwasher														•	
Space for washing machine with plumbing and electrics in kitchen	•	-		•			•		•	•					
Space for washing machine with plumbing and electrics in utility					•	•					•	•		•	
Bathrooms and en suite(s)															
Ideal Standard contemporary white Concept Air sanitary ware	•	-		•	•	-	•		•	•	•	•		•	
Ideal Standard close coupled WC to cloakroom		-		•	•	•	•		•	•	•	•		•	
Handheld hair wash attachment		-		•	•	-	•		•	•	•	•		•	
Shower over the bath (full height tiling to length and side of bath)	•														
Low profile shower tray with glass enclosure to bedroom 1 en suite		-		•	•	-	•		-	•	•	•		•	
Bath in bedroom 1 en suite															
Second shower ensuite to selected bedrooms												•		•	
Choice of standard Porcelanosa wall tiling (splashback, 450mm over bath, and full-height to shower cubicle)*	•	•		•	•	•	•		•	•	•	•			
Choice of standard Porcelanosa wall tiling (half-height to walls with fitted sanitary ware, half-height over bath, and full-height to shower cubicle)*														•	
Chrome bezel LED bulkhead to bathroom and en suite(s)	•	•		•	•	•	•		•	•	•	•		•	
Chrome towel warmer in bathroom and en suite(s)									•	•	•	•		•	







	2 bedroom	The Acer	The Holly	3 bedroom	The Hazel	The Spruce	The Cypress	The Beech	4 bedroom	The Juniper	The Chestnu	The Aspen	The Maple	5 bedroom	The Birch	The Lime
Doors and Windows																
Front door with multi-point security locking system and security chain		•	-		•	•	•	-		•	•	•	•		•	•
Chrome plated front door numerals		•	•		•	•	•	-		•	•	•	•		-	-
PVCu double glazing to windows		•	•		•	•	•	•		•	•	•	•		•	-
Double glazed PVCu French doors			•		•	-	•	-			•					
Powder coated aluminium double glazed bi-fold doors										•	•	•	•		•	-
Internal cottage style pre-primed doors with brass satin finish handles		•	•		•	-	•	-		•	•	•	•		-	•
Paving outside French / bi-fold door and path to garage personnel door (where applicable)			•		•	•	•	•		•	•	•	•		•	•
General				ı						,						
White painted walls and smooth white ceilings		•	•		•	•	•	•		•	•	•	•		-	-
Combined usb / double sockets in kitchen and bedroom 1		•	•		•	-	•	•		•	•	•	•		-	•
Multi-media point in living room		•	•		•	-	•	-		•	•	•	•		-	•
TV point to bedroom 1 and family room (where applicable)		•	•		•	-	•	•		•	•	•	•		-	•
Master telephone socket to lounge and study where applicable		•	•		•	-	•	-		•	•	•	•		-	-
Gas central heating with wall mounted combi-boiler, programme selector and room thermostat(s)		•	•		•	•	•	•		•	•	•				
Gas central heating with wall mounted boiler and separate hot water cylinder, programme selector and room thermostat(s)													•		•	•
Thermostatic valves to all radiators (with the exception of rooms with separate thermostat control)			•		•	•		•		•	•	•	•			•
Fitted external tap			•			•		•		•	•		•		•	-
External light fitted to front porch and wiring for external light to rear door			•		•	•	•	•		•	•	•	•		•	•
Mains wired smoke detectors with battery back-up			-			•	•	•		•	•		•		-	-
Battery powered carbon monoxide detector (wall mounted) to be provided for each floor			•		•	•	•	•		•	•	•	•		•	•
Power and lighting to 'on plot' garage (where applicable)			•			•	•	•		•	•		•		-	-
Enclosed fenced rear garden, and garden gate (where applicable)		•	•		•	•	•	•		•	•	•	•		•	•
Landscaped front gardens			•		•	•	•	•		•	•	•	•		•	•
NHBC Buildmark cover		•	•		•	•	•	•		•	•	•	•		•	•
First two years' customer service support from Bovis Homes		•	•		•	-	•	•		•	•	•	•		•	•

Fitted as standard - included in the propertySubject to stage of construction

So much choice...

Part of the excitement of buying a new home is the thrill of being the first person to live in the property and having a brand new contemporary kitchen and modern bathroom. Our premium brand partners ensure that all of our fixtures and fittings comply with the latest Government building regulations and only branded appliances are installed in your new home.

Once you know what specification comes included, you'll have a choice from our specially selected tiles for your kitchen and bathrooms, as well as kitchen worktops and cupboard doors. You can then use the Bovis Homes Select brochure to add the finishing touches to your home to make it extra special for you!

From personalising your bathrooms with stunning ceramics, or adding smooth sliding wardrobes to your master bedroom, there are a wide range of additional options and upgrades available.

The availability of items is subject to the stage of build, and can vary by development and house type. Our sales consultants will be happy to provide guidance.









When you have finished with this leaflet please recycle it.

The specification shown in this leaflet is correct at the time of going to press. Bovis Homes is continually reviewing and updating the specification on all housetypes and therefore reserves the right to change specification details. Photographs depict a typical Bovis Homes interior and may include optional upgrades. For full details regarding current specification and finishes, for the plots you are interested in, please refer to our sales consultant.

Produced by the Vistry Group Design Studio





The Acer



The Acer

2 bedroom home

First floor



First floor

Kitchen	4.79 x 1.91	15' 8" x 6' 3"
Sitting / dining area	5.25 x 4.06	17' 3" x 13' 3"
Bedroom 1	4.26 x 2.81	13' 11" x 9' 3"
Bedroom 2	3.16 x 3.07	10' 4" x 10' 1"

The Acer | 2BCH FB4020 |

This floorplan has been produced for illustrative purposes only. Room sizes shown are between arrow points as indicated on plan. The dimensions have tolerances of + or -50mm and should not be used other than for general guidance. If specific dimensions are required, enquiries should be made to the sales consultant.

(1) Alternative ground floor applies to selected plots only. Please see sales consultant for further details.

ovn	oven	cup'd	cupboard
h	hob	wm	washing machine
ffzs	fridge freezer space	< ≻	measuring points

Please refer to the sales consultant for specific plot details as the illustrations shown are computer generated impressions of how the property may look so are indicative only. External details or finishes may vary on individual plots and homes may be built in either detached or attached styles depending on the development layout. Exact specifications, window styles and whether a property is left or right handed may differ from plot to plot.

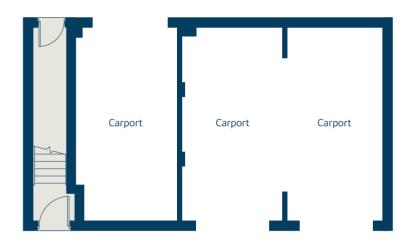
The floorplans shown are not to scale. Measurements are based on the original drawings. Slight variations may occur during construction.

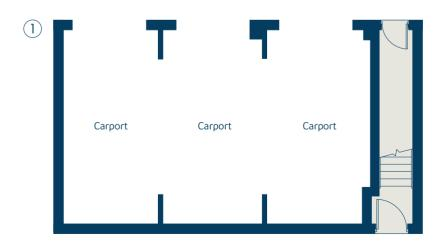
Produced by the Vistry Group Design Studio.

When you have finished with this leaflet please recycle it.

FB4020 DS01533 / 10.22

Ground floor











The Holly



The Holly

2 bedroom home

Ground floor	metres	feet / inches
Kitchen / dining room	4.74 x 3.25	15' 6" x 10' 7"
Sitting room	3.72 x 3.67	12' 2" x 12' 0"

First floor

Bedroom 1	3.59 x 3.20	11' 10" x 10' 6"
Bedroom 2	4.74 x 3.39	15' 7" x 11' 2"

The Holly | X204 02 FB4020 |

This floorplan has been produced for illustrative purposes only. Room sizes shown are between arrow points as indicated on plan. The dimensions have tolerances of + or -50mm and should not be used other than for general guidance. If specific dimensions are required, enquiries should be made to the sales consultant.

- * Windows apply to selected plots only. Please see sales consultant for further details.
- ① Alternative layout applies to selected plots only. Please see sales consultant for further details.

ovn	oven	ldr	larder
h	hob	ffzs	fridge freezer space
ds	dishwasher space	cup'd	cupboard
WS	washing machine space	< ≻	measuring points

Please refer to the sales consultant for specific plot details as the illustrations shown are computer generated impressions of how the property may look so are indicative only. External details or finishes may vary on individual plots and homes may be built in either detached or attached styles depending on the development layout. Exact specifications, window styles and whether a property is left or right handed may differ from plot to plot.

The floorplans shown are not to scale. Measurements are based on the original drawings. Slight variations may occur during construction.

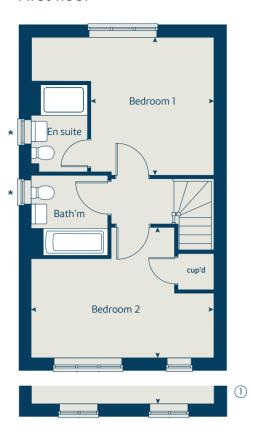
Produced by the Vistry Group Design Studio.

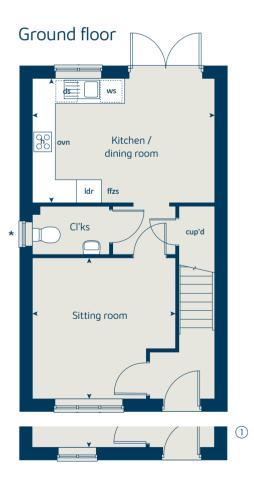
When you have finished with this leaflet please recycle it.

FB4020 DS01533 / 10.22



First floor









The Hazel



The Hazel 3 bedroom home

Ground floor	metres	feet / inches
Kitchen / dining room	5.19 x 2.99	17' 0" x 9' 9"
Sitting room	4.17 x 3.66	13' 8" x 12' 0"

First floor

Bedroom 1	3.54 x 3.29	11' 7" x 10' 9"
Bedroom 2	2.95 x 2.72	9' 8" x 8' 11"
Bedroom 3	3.48 x 2.15	11' 5" × 7' 1"

The Hazel | X305 03 FB4020 |

This floorplan has been produced for illustrative purposes only. Room sizes shown are between arrow points as indicated on plan. The dimensions have tolerances of + or -50mm and should not be used other than for general guidance. If specific dimensions are required, enquiries should be made to the sales consultant.

* Windows apply to selected plots only. Please see sales consultant for further details.

fridge freezer space	ffzs	oven	ovn
cupboard	cup'd	hob	h
wardrobe	w	dishwasher space	ds
measuring points	< ≻	washing machine space	WS

Please refer to the sales consultant for specific plot details as the illustrations shown are computer generated impressions of how the property may look so are indicative only. External details or finishes may vary on individual plots and homes may be built in either detached or attached styles depending on the development layout. Exact specifications, window styles and whether a property is left or right handed may differ from plot to plot.

The floorplans shown are not to scale. Measurements are based on the original drawings. Slight variations may occur during construction.

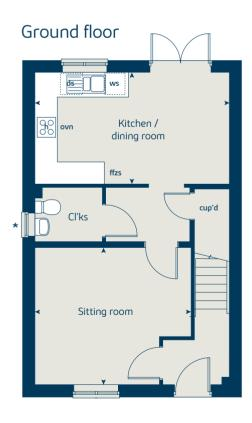
Produced by the Vistry Group Design Studio.

When you have finished with this leaflet please recycle it.

FB4020 DS01533 / 10.22

First floor











The Spruce



The Spruce 3 bedroom home

Ground floor	metres	feet / inches
Kitchen	3.15 x 2.69	10' 4" x 8' 9"
Dining area	3.14 x 2.36	10' 3" x 7' 9"
Sitting room	5.53 x 3.32	18' 1" x 10' 10"
First floor		
Bedroom 1	3.63 x 2.95	11' 11" x 9' 8"
Bedroom 2	3.61 x 3.28	11' 10" x 10' 9"
Bedroom 3	3.61 x 2.18	11' 10" x 7' 2"

The Spruce | X307 (IF) 01 FB4020 |

This floorplan has been produced for illustrative purposes only. Room sizes shown are between arrow points as indicated on plan. The dimensions have tolerances of + or -50mm and should not be used other than for general guidance. If specific dimensions are required, enquiries should be made to the sales consultant.

ovn	oven	ffzs	fridge freezer space
h	hob	cup'd	cupboard
ds	dishwasher space	w	wardrobe
ws	washing machine space	< ≻	measuring points

Please refer to the sales consultant for specific plot details as the illustrations shown are computer generated impressions of how the property may look so are indicative only. External details or finishes may vary on individual plots and homes may be built in either detached or attached styles depending on the development layout. Exact specifications, window styles and whether a property is left or right handed may differ from plot to plot.

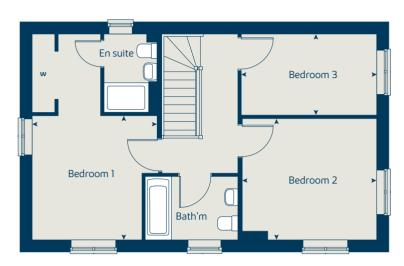
The floorplans shown are not to scale. Measurements are based on the original drawings. Slight variations may occur during construction.

Produced by the Vistry Group Design Studio.

When you have finished with this leaflet please recycle it.

FB4020 DS01533 / 10.22

First floor



Ground floor









The Cypress



The Cypress

3 bedroom home

Ground floor	metres	feet / inches
Kitchen / dining area	5.52 x 3.12	18' 1" x 10' 2"
Sitting room	4.42 x 3.40	14' 6" x 11' 1"

First floor

Bedroom 1	4.09 x 3.28	13' 5" x 10' 9"
Bedroom 2	3.28 x 2.82	10' 9" x 9' 3"
Bedroom 3	3.54 x 2.16	11' 7" x 7' 1"

The Cypress | X308 (IF) 01 FB4020 |

This floorplan has been produced for illustrative purposes only. Room sizes shown are between arrow points as indicated on plan. The dimensions have tolerances of + or -50mm and should not be used other than for general guidance. If specific dimensions are required, enquiries should be made to the sales consultant.

ovn	oven	ffzs	fridge freezer space
h	hob	cup'd	cupboard
ds	dishwasher space	< ≻	measuring points
ws	washing machine space		

Please refer to the sales consultant for specific plot details as the illustrations shown are computer generated impressions of how the property may look so are indicative only. External details or finishes may vary on individual plots and homes may be built in either detached or attached styles depending on the development layout. Exact specifications, window styles and whether a property is left or right handed may differ from plot to plot.

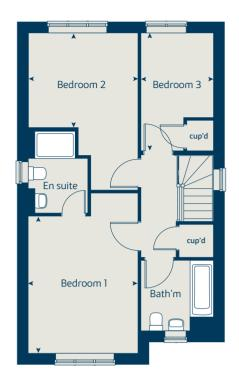
The floorplans shown are not to scale. Measurements are based on the original drawings. Slight variations may occur during construction.

Produced by the Vistry Group Design Studio.

When you have finished with this leaflet please recycle it.

FB4020 DS01533 / 10.22

First floor













The Beech



The Beech

3 bedroom home

Ground floor	metres	feet / inches
Kitchen / dining room	4.74 x 2.93	15' 6" x 9' 7"
Sitting room	4.00 x 3.72	13' 1" x 12' 2"

First floor

Bedroom 2	4.74 x 2.50	15' 6" x 8' 2"
Bedroom 3	3.39 x 2.49	11' 1" x 8' 2"

Second floor

Bedroom 1	3.62 x 3.02	11' 11" × 9' 11"
Deditooniii	J.02 A J.02	11 11 73 11

The Beech | X309 01 FB4020 |

This floorplan has been produced for illustrative purposes only. Room sizes shown are between arrow points as indicated on plan. The dimensions have tolerances of + or -50mm and should not be used other than for general guidance. If specific dimensions are required, enquiries should be made to the sales consultant.

ovn	oven	ffzs	fridge freezer space
h	hob	cup'd	cupboard
ds	dishwasher space	< ≻	measuring points
WS	washing machine space		

Please refer to the sales consultant for specific plot details as the illustrations shown are computer generated impressions of how the property may look so are indicative only. External details or finishes may vary on individual plots and homes may be built in either detached or attached styles depending on the development layout. Exact specifications, window styles and whether a property is left or right handed may differ from plot to plot.

The floorplans shown are not to scale. Measurements are based on the original drawings. Slight variations may occur during construction.

Produced by the Vistry Group Design Studio.

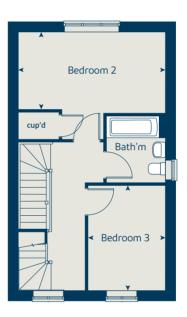
When you have finished with this leaflet please recycle it.

FB4020 DS01533 / 10.22

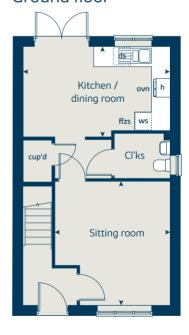
Second floor



First floor



Ground floor









The Juniper



The Juniper

4 bedroom home

Ground floor	metres	feet / inches
Kitchen / dining / family area	7.21 x 3.51	23' 7" x 11' 6"
Sitting room	4.55 x 3.04	14' 11" x 10' 0"
Study	2.34 x 1.85	7' 8" x 6' 0"

First floor

Bedroom 1	4.66 x 3.05	15' 3" x 10' 0"
Bedroom 2	4.06 x 2.84	13' 4" x 9' 3"
Bedroom 3	3.53 x 2.38	11' 7" x 7' 9"
Bedroom 4	3.61 x 2.38	11' 10" x 7' 9"

The Juniper | X412 01 FB4020 |

This floorplan has been produced for illustrative purposes only. Room sizes shown are between arrow points as indicated on plan. The dimensions have tolerances of + or -50mm and should not be used other than for general guidance. If specific dimensions are required, enquiries should be made to the sales consultant.

* Window applies to selected plots only.
Please see sales consultant for further details.

ovn	oven	ffzr	fridge freezer
			, and a
h	hob	ldr	larder
ds	dishwasher space	cup'd	cupboard
WS	washing machine space	< ≻	measuring points
w	wardrobe		

Please refer to the sales consultant for specific plot details as the illustrations shown are computer generated impressions of how the property may look so are indicative only. External details or finishes may vary on individual plots and homes may be built in either detached or attached styles depending on the development layout. Exact specifications, window styles and whether a property is left or right handed may differ from plot to plot.

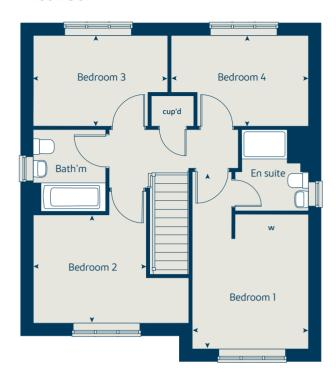
The floorplans shown are not to scale. Measurements are based on the original drawings. Slight variations may occur during construction.

Produced by the Vistry Group Design Studio.

When you have finished with this leaflet please recycle it.

FB4020 DS01533 / 10.22

First floor



Ground floor









The Chestnut



The Chestnut

4 bedroom home

Ground floor	metres	feet / inches
Kitchen	4.03 x 3.04	13' 2" x 9' 11"
Dining / family area	4.59 x 2.85	15' 0" x 9' 4"
Sitting room	4.98 x 3.40	16' 4" x 11' 1"
Study	3.40 x 1.81	11' 1" x 5' 11"

First floor

Bedroom 1	4.48 x 3.25	14' 8" x 10' 8"
Bedroom 2	3.44 x 3.36	11' 3" x 11' 0"
Bedroom 3	3.42 x 2.31	11' 3" x 7' 7"
Bedroom 4	3.21 x 2.34	10' 6" x 7' 8"

The Chestnut | X413 01 FB4020 |

This floorplan has been produced for illustrative purposes only. Room sizes shown are between arrow points as indicated on plan. The dimensions have tolerances of + or -50mm and should not be used other than for general guidance. If specific dimensions are required, enquiries should be made to the sales consultant.

* Windows apply to selected plots only.
Please see sales consultant for further details.

ovn	oven	ffzr	fridge freezer
h	hob	w	wardrobe
ds	dishwasher space	cup'd	cupboard
ws	washing machine space	< ≻	measuring points
ldr	larder		

Please refer to the sales consultant for specific plot details as the illustrations shown are computer generated impressions of how the property may look so are indicative only. External details or finishes may vary on individual plots and homes may be built in either detached or attached styles depending on the development layout. Exact specifications, window styles and whether a property is left or right handed may differ from plot to plot.

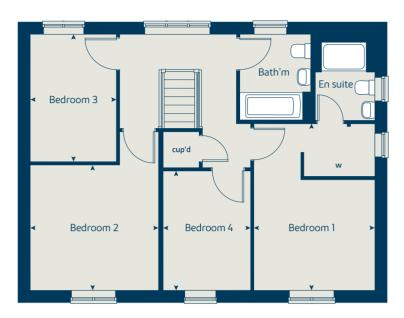
The floorplans shown are not to scale. Measurements are based on the original drawings. Slight variations may occur during construction.

Produced by the Vistry Group Design Studio.

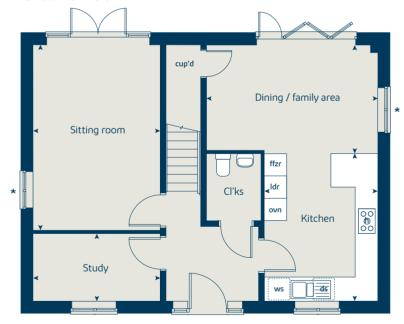
When you have finished with this leaflet please recycle it.

FB4020 DS01533 / 10.22

First floor



Ground floor









The Aspen



The Aspen

4 bedroom home

Ground floor	metres	feet / inches
Kitchen / dining area	7.77 x 3.37	25' 6" x 11' 0"
Sitting room	5.04 x 3.39	16' 6" x 11' 1"
Study	2.01 x 2.01	6' 7" x 6' 7"

First floor

Bedroom 1	4.52 x 4.00	14' 10" x 13' 2"
Bedroom 2	3.68 x 3.10	12' 1" x 10' 2"
Bedroom 3	4.07 x 2.45	13' 4" x 8' 0"
Bedroom 4	3.61 x 2.45	11' 10" x 8' 0"

The Aspen | X414 (IF) 01 FB4020 |

This floorplan has been produced for illustrative purposes only. Room sizes shown are between arrow points as indicated on plan. The dimensions have tolerances of + or -50mm and should not be used other than for general guidance. If specific dimensions are required, enquiries should be made to the sales consultant.

* Windows apply to selected plots only.
Please see sales consultant for further details.

larder	ldr	oven	ovn
wardrobe	w	hob	h
cupboard	cup'd	dishwasher space	ds
measuring points	< ≻	washing machine space	WS
		fridge freezer	ffzr

Please refer to the sales consultant for specific plot details as the illustrations shown are computer generated impressions of how the property may look so are indicative only. External details or finishes may vary on individual plots and homes may be built in either detached or attached styles depending on the development layout. Exact specifications, window styles and whether a property is left or right handed may differ from plot to plot.

The floorplans shown are not to scale. Measurements are based on the original drawings. Slight variations may occur during construction.

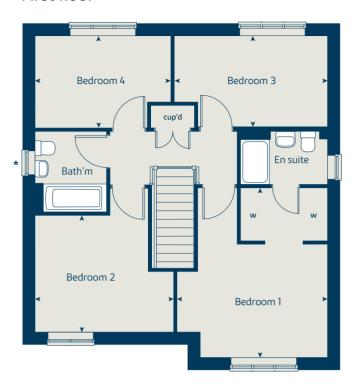
Produced by the Vistry Group Design Studio.

When you have finished with this leaflet please recycle it.

FB4020 DS01533 / 10.22



First floor



Ground floor







The Maple



The Maple

4 bedroom home

Ground floor	metres	feet / inches
Kitchen	3.81 x 3.50	12' 6" x 11' 6"
Family / dining area	7.29 x 3.03	23' 11" x 9' 11"
Sitting room	4.50 x 3.50	14' 9" x 11' 5"
Study	2.50 x 2.29	8' 2" x 7' 6"

First floor

Bedroom 1	6.58 x 3.50	21' 6" x 11' 5"
Bedroom 2	3.68 x 3.57	12' 0" x 11' 8"
Bedroom 3	4.17 x 2.89	13' 8" x 9' 5"
Bedroom 4	2.95 x 2.89	9' 8" x 9' 5"

The Maple | X416 01 FB4020 |

This floorplan has been produced for illustrative purposes only. Room sizes shown are between arrow points as indicated on plan. The dimensions have tolerances of + or -50mm and should not be used other than for general guidance. If specific dimensions are required, enquiries should be made to the sales consultant.

* Windows apply to selected plots only.
Please see sales consultant for further details.

ovn	oven	cyl	hot water cylinder
h	hob	w	wardrobe
dw	dishwasher	cup'd	cupboard
WS	washing machine space	< ≻	measuring points
ffzr	fridge freezer		

Please refer to the sales consultant for specific plot details as the illustrations shown are computer generated impressions of how the property may look so are indicative only. External details or finishes may vary on individual plots and homes may be built in either detached or attached styles depending on the development layout. Exact specifications, window styles and whether a property is left or right handed may differ from plot to plot.

The floorplans shown are not to scale. Measurements are based on the original drawings. Slight variations may occur during construction.

Produced by the Vistry Group Design Studio.

When you have finished with this leaflet please recycle it.

FB4020 DS01533 / 10.22











The Birch



The Birch

5 bedroom home

Ground floor	metres	feet / inches
Kitchen	4.55 x 3.33	14' 11" x 10' 11"
Family / dining area	5.79 x 3.51	19' 0" x 11' 6"
Sitting room	4.29 x 3.61	14' 1" x 11' 10"
Study / dining room	3.41 x 3.00	11' 2" x 9' 10"

First floor

Bedroom 1	3.62 x 3.51	11' 10" x 11' 6"
Bedroom 2	3.92 x 2.90	12' 9" x 9' 6"
Bedroom 3	2.82 x 2.74	9' 3" x 9' 0"
Bedroom 4	3.02 x 2.83	9' 11" x 9' 3"
Bedroom 5	3.00 x 2.83	9' 10" x 9' 3"

The Birch | X518 (IF) 01 FB4020 |

This floorplan has been produced for illustrative purposes only. Room sizes shown are between arrow points as indicated on plan. The dimensions have tolerances of + or -50mm and should not be used other than for general guidance. If specific dimensions are required, enquiries should be made to the sales consultant.

* Windows apply to selected plots only.
Please see sales consultant for further details.

,	larde	ldr	oven	ovn
	hot water cylinder	cyl	hob	h
	wardrobe	w	dishwasher	dw
	cupboard	cup'd	washing machine space	WS
	measuring points	< ≻	fridge freezer	ffzr

Please refer to the sales consultant for specific plot details as the illustrations shown are computer generated impressions of how the property may look so are indicative only. External details or finishes may vary on individual plots and homes may be built in either detached or attached styles depending on the development layout. Exact specifications, window styles and whether a property is left or right handed may differ from plot to plot.

The floorplans shown are not to scale. Measurements are based on the original drawings. Slight variations may occur during construction.

Produced by the Vistry Group Design Studio.

When you have finished with this leaflet please recycle it.

FB4020 DS01533 / 10.22



First floor



Ground floor







The Lime



The Lime

5 bedroom home

Ground floor	metres	feet / inches
Kitchen	4.24 x 3.93	13' 10" x 12' 10"
Family / dining area	3.77 x 3.58	12' 4" x 11' 8"
Sitting room	5.39 x 3.86	17' 8" x 12' 7"
Dining room	3.86 x 2.78	12' 7" x 9' 1"
Study	3.58 x 2.55	11' 8" x 8' 4"

First floor

Bedroom 1	4.05 x 3.76	13' 3" x 12' 3"
Bedroom 2	4.05 x 3.52	13' 3" x 11' 6"
Bedroom 3	3.28 x 3.23	10' 9" x 10' 7"
Bedroom 4	3.55 x 2.26	11' 7" x 7' 4"
Bedroom 5	2.87 x 2.64	9' 5" x 8' 7"

The Lime | X520 (IF) 01 FB4020 |

This floorplan has been produced for illustrative purposes only. Room sizes shown are between arrow points as indicated on plan. The dimensions have tolerances of + or -50mm and should not be used other than for general guidance. If specific dimensions are required, enquiries should be made to the sales consultant.

* Windows apply to selected plots only.
Please see sales consultant for further details.

hot water cylinder	cyl	oven	ovn
wardrobe	w	hob	h
cupboard	cup'd	dishwasher	dw
measuring points	< ≻	washing machine space	WS
		fridge freezer	ffzr

Please refer to the sales consultant for specific plot details as the illustrations shown are computer generated impressions of how the property may look so are indicative only. External details or finishes may vary on individual plots and homes may be built in either detached or attached styles depending on the development layout. Exact specifications, window styles and whether a property is left or right handed may differ from plot to plot.

The floorplans shown are not to scale. Measurements are based on the original drawings. Slight variations may occur during construction.

Produced by the Vistry Group Design Studio.

When you have finished with this leaflet please recycle it.

FB4020 DS04261 / 11.22

First floor







